
AMERICAN HORTICULTURIST

DECEMBER 1981





Tomatoes in October, November, and December?

f course...and in January and February too with Windowsill Gardens Nutriponics® Kits. If you have a sunny window you can grow tomatoes, peppers, geraniums, sunflowers, or whatever you wish in our Gro-thru™ Pots combined with our handsome planters shown above. You can even grow your Nutriponic plants from seed.

The lower container in this new system acts as a reservoir which enables the plant to take moisture as it needs it...and

nutrients too. Your plants gradually absorb what they require simply and easily, eliminating the main causes of house plant failure; inadequate moisture and overwatering.

Nutriponics is a fully tested system. Over 65% of our customers reorder equipment and supplies, and kits are immediately available to get you started. Each includes our beautifully illustrated 50-page book on Nutriponics, together with Liqui-Soil,™ Gro-thru Pots, and planting medium. Fill out the order coupon today.

Win	dowsill Gardens, Graft	on, N.H. 03240, I	Dept. AH	
	Send Information	Name		
	Send \$4.95 kit	Street		
	Send \$9.95 kit	City	State	Zip
	Include \$2.00 for ship	ping		

WINDOWSILL GARDENS Grafton, New Hampshire 03240



AMERICAN HORTICULTURIST

DECEMBER 1981

FEATURES

Camellias in Containers 16 Text and Photography by Anthony DeBlasi




The Gotelli Dwarf Conifer Collection	20
Text by Steve Bender Photography by Barbara W. Ellis	
Hoyas Text by Steven Heintze	24
Kathleen Meserve's Blue Hollies Text by Steve Bender	29



COLUMNS

Guest Editorial: Lessons We Can Learn from Chelsea A. St. Clair Wright **Book Reviews** Gilbert S. Daniels Pronunciation Guide Strange Relatives: The Cashew Family 9 Jane Steffey The Herb Garden: Thyme 13



Plants for the Pacific Northwest:	
Flowering Trees	38
Dr. Robert L. Ticknor	
Gardener's Marketplace	42
Index	44

ON THE COVER: Frost on a maple leaf photographed near Oakville, Washington. Photograph by Pat O'Hara.

Judy Powell EDITOR

Rebecca K. McClimans ART DIRECTOR

Barbara W. Ellis ASSOCIATE EDITOR

Steven H. Davis Jane Steffey **EDITORIAL ASSISTANTS**

H. Marc Cathey Gilbert S. Daniels Donald Wyman HORTICULTURAL CONSULTANTS

Gilbert S. Daniels **BOOK EDITOR**

Louise Baughn Cindy Weakland ASSISTANTS TO THE EDITOR

May Lin Roscoe **BUSINESS MANAGER**

Dorothy Sowerby EDUCATIONAL PROGRAMS COORDINATOR

Susan I. Elliott MEMBERSHIP SUBSCRIPTION SERVICE

John Simmons - Chromagraphics Inc. PRODUCTION COORDINATION COLOR SEPARATIONS

C. Lynn Coy Associates Inc. 104 East 40th Street, Suite 401 New York, NY 10016 (212) 687-0191 ADVERTISING REPRESENTATIVE

Replacement Issues of AMERICAN HORTICULTURIST are available at a cost of \$2.50 per copy.

The opinions expressed in the articles that appear in AMERICAN HORTICULTURIST are those of the authors and are not necessarily those of the Society. They are presented as contributions to contemporary thought. Manuscripts, art work and photographs sent for possible publication will be returned if they are accompanied by a self-addressed, stamped envelope.

AMERICAN HORTICULTURIST is the official publication of The American Horticultural Society, P.O. Box 6118, 7931 East Boulevard Drive, Alexandria, Virginia 22308, (703) 768-5700, and is issued monthly. Membership in the Society includes a subscription to AMERICAN HORTICULTURIST. Membership dues start at \$20.00 a year, \$12.00 of which is designated for AMERICAN HORTICULTURIST Copyright © 1981 by The American Horticultural Society. ISSN 0096-4417. Second-class postage paid at Alexandria, Virginia and at additional mailing offices. Postmaster: Please send Form 3579 to AMERICAN HORTICULTURIST, Mount Vernon,

Member of Society of National Association Publications

LESSONS WE CAN LEARN FROM CHELSEA

n retrospect, the Chelsea Flower Show emerges as the quintessence of the distinctive qualities of English gardens. The enjoyment of that perfection is not diminished by the lingering envy left in the mind of this American visitor. Perfect flowers, distinguished landscapes, variety of plant forms and nature's biological clocks adjusted to the plantsman's timetable are spectacles to please any garden

To delight the designer's eye were harmonious compositions where texture and tone of small leaved plants were complimented by bold accents of Gunnera yarricatio, Rheum palmatum 'Bowles Crimson' or cultivars of Phormium. Subtle color ranges of grey and cream foliaged plants, ballotas and glauciums were accented by white and chartreuse flowers and foliage. Most striking of all were the sophisticated monochromatic color schemes where plums and russets from the red spectrum successfully muted the brilliance of azaleas and rhododendrons. Even poinsettias gained new distinction displayed with calceolarias and red and orange crotons.

I was pleased to see the repetition of form and color, the respect for scale, the skillfully arranged plant borders, the contrasts of light and dark foliage at Chelsea. The careful balance of bold accent plants against those of delicate foliage were composed with an artist's eye. Although one becomes accustomed to such landscaping delights in British gardens such as Sissinghurst with its white garden, the lovely Hidcote and Wisley's fine display, the Chelsea Show, with its closely massed exhibits, brings the skill of the British horticulturists and designers into sharpest focus.

Many garden components such as these can well be adapted to America. Indeed, now that gardens are smaller, vistas are often viewed from house windows and beauty is desirable at every season, Americans would find new delights in gardens designed for color and plant form. Admittedly, such a plan is easier said than



done, for no matter how suitable these plants are to climatic conditions here, they are not to be found in our nursery catalogs.

Travel America and all too often one sees beautifully landscaped plans marred by commonplace plant material. In this country in spring, nature's lovely variety translates to an endless repetition of such unrelated shrub forms as abelias, forsythia and clashing hues of azaleas and rhododendrons unhappily placed in mulches of bark or gravel. And, to the designer's anguish, often bordered with 'King Alfred' daffodils. Have gardeners been oversold on a spring limited to mass produced container grown products, or summers of market pack petunias, marigolds, impatiens and zinnias, or autumns of pyracanthas, chrysanthemums and ageratums? Flower arrangers are blessed with exotics of all kinds -gorgeous Protea caffra and Strelitzia reginae from South Africa, aroids of all kinds from Hawaii, lilies and narcissus from Israel. The abundance of house plants is also amazing. Why then are unusual plants for gardens disappearing from the nursery trade? Should there not be a

Continued on page 45


Virginia 22121.

Discover some of the rarest, most exotic orchids in the world

Introducing the enchanting wonders of African orchids by the world's leading authorities —

Orchids of Africa

by Joyce Stewart and Esmé Hennessy



Unusual in nature and form, the exotic African species differ from familiar American and Asian orchids and require special care in cultivation. Here at last are the flowers, plants, and habitats of Africa's native orchids — with advice in their culture, propagation, and hybridization.



- 50 exquisite, full-color portraits, most reproduced life size
- 60 line drawings
- · Notes on culture, propagation, and hybridization
- Authoritative botanical descriptions of flowers and plants
- · Complete list of currently recognized genera
- · Glossary and bibliography
- Large format: 91/8" x 135/8"

"ORCHIDS OF AFRICA truly expresses the beauty of African orchids . . . and will be a treasure for all time."

— Rebecca Tyson Northen

"I am very choosy about the books that I purchase for my own library. This is one that I intend to acquire."

 Dr. Calaway Dodson, Director, Marie Selby Botanical Garden

ORCHIDS OF AFRICA by Joyce Stewart and Esmé Hennessy

\$50.00 at bookstores or mail this coupon for prompt delivery

	book within 15 days of receipt for		1 .	nosed. I understand
Name			- 3	Send order to: Houghton Mifflin
Address				Reference Division 2 Park Street
City	State	Zip		Boston, MA 02107



Enjoy solar benefits with a Janco Greenhouse.

All Janco models now available with your choice of regular or factory-sealed insulated glass.

Add solar warmth to your home and increase your living area with a Janco leanto, or make a Janco free-standing greenhouse the pleasure center of your lawn. Your Janco agent can help you choose the best model for your site, and advise you on the advantages of heatretentive insulated glass. Every Janco is all-aluminum for minimum maintenance.

Think Janco when you think "greenhouse." Write for FREE 48-pg, full-color catalog today!



Janco Greenhouses

Dept. AH-12 9390 Davis Avenue Laurel, Md. 20707 (301) 498-5700



Safe supplemental heat for indoor plants or starting seeds plus personal comfort for less than a dime a day.



Uses 50 watts
- 1.2 KWH in 24 hours.
No Maintenance.

Warms like the sun. Portable, versatile — 12" x 18" x 3/4"; weighs 2-1/2 lbs. Allowing 5" distance from plant, heater may be placed under, affixed to wall or suspended. Replacement guarantee if fails due to defective workmanship or materials within one year.

Three colors: Green, Gray, Grained Walnut. Price: \$13.95 plus \$2 handling/delivery.

Send for complete descriptive brochure, "SunGro."

P.O. Box 1702 Alexandria, Va. 22313

BOOK REVIEWS

THE OXFORD ENCYCLOPEDIA OF TREES OF THE WORLD.
Bayard Hora (editor). Oxford University Press. Oxford and New York. 1981.
288 pages; hardbound, \$24.95. AHS discount price, \$21.50 including postage and handling

This beautifully produced book is lavishly illustrated with colored drawings and photographs. It is written in a popular style but with scientific precision so that it serves equally well as a textbook or as an introduction to trees for the general reader. One hundred and forty-nine genera of trees (including all genera of conifers) are described. History, economic importance and horticultural value are discussed along with brief botanical descriptions of the more important species. Selection of genera included seems to be based on horticultural importance, as whole families of important timber trees such as the dipterocarps of southeast Asia are almost completely ignored.


THE COLORFUL BROMELIADS— THEIR INFINITE VARIETY. Victoria Padilla. The Bromeliad Society, Inc. Los Angeles California, 1981, 112

Inc. Los Angeles, California. 1981. 112 pages; hardbound, \$17.50.

Popular works on bromeliads are relatively rare and always welcome. While not really a continuation of the author's earlier book on the same subject, this new work might best be considered an expansion of that earlier volume. When Bromeliads was published in 1973, only about 450 species and hybrids were available to the collector. With the continuing popularity of these exotic plants, Miss Padilla estimates that there are now more than 1,600 varieties of bromeliads in cultivation. This book presents some 130 of the lesser known cultivated bromeliads in beautiful colored photographs along with brief descriptions and cultural information. For the advanced collector or the beginner grower, this is a book worth having.

TREE SPECIES SELECTOR AND PLANTING GUIDE FOR THE URBAN DAYTON AREA.
Mary Earl Rogers (editor). Tree Books. Dayton, Ohio. 1981. 108 pages; spiral bound, \$10.00 (\$6.00 can be claimed as a tax-deductible contribution).

Although of restricted local interest, this book is being reviewed because it is an



excellent example of the very useful type of planting guide that local gardeners can prepare for their own cities. Fifty pages of lists of trees for special applications and conditions are followed by another 50 pages of descriptions of individual species. The descriptions are structural, not botanical, and both good and bad features are highlighted. Where superior cultivars are available they are also described. Trees to be recommended and trees to be avoided are included with reasons given in each case. If your city has a climate similar to Dayton, Ohio, this could be a very useful book for city planning or planting your own yard. If your climate is different, get a copy of this book and use it for a model in preparing your own local guide.

ON SCHEDULE

THE NEW YORK BOTANICAL GARDEN ILLUSTRATED ENCYCLOPEDIA OF HORTICULTURE.

Thomas H. Everett. Garland Publishing, Inc. New York. 1981. 10 volumes; hardbound, \$472.50, the set.

Volume Six of this new, major encyclopedia was received in September. In any major effort such as this, which is originally published serially, it is always a pleasure to announce that the appearance of successive volumes is still on schedule. Volume Six covers *Idria* to *Mandevilla*, pages 1,777 to 2,130.



Honoring one of the All-America Rose Selection Association's "Roses of Excellence"

The renowned American porcelain artist Edward Marshall Boehm was so inspired by the elegant majesty of roses that he kept a magnificent garden just so he could study and enjoy their delicate blooms.

And now with this distinguished first issue from the Boehm Studio, "The Love Rose" will premiere an annual series featuring Grandiflora All-America Rose Selections. A specimen of beauty and enduring character, "The Love Rose" combines velvety blush-red petals with snowy white undersides for a fresh, romantic appearance.

This elegant plate deserves an honored place in any home collection...to grace a table or as an impressive accent piece on the wall, book shelf or etagere. A year-round tribute to the glory of roses!

Early Application is Recommended

Because of the universal appeal of the "Love Rose" subject and the impeccable credentials of this new limited edition from Boehm, it is suggested that you make application promptly to avoid disappointment. Original first issue subscribers will be guaranteed notification of the succeeding annual issues.

I	Proforma	Dogganiation	Form	Please respon	d hou March	20	1000
-	reierrea	i neservanor	ı гонн —	riease respon	u DV. IVIAICI	1 40	1902

TO: The Hamilton Collection, 1 Charter Plaza, P.O. Box 2567, Jacksonville, FL 32203

Please accept my reservation for THE LOVE ROSE, first in an annual series of bone china collector plates from the Edward Marshall Boehm Studio, created to honor an All-America Rose Selection variety each year. The original issue price for THE LOVE ROSE is \$62.50, payable in two equal installments with the first installment due prior

I prefer to pay for my plate as follows:

- ☐ With my order. I have enclosed my initial payment of \$31.25*
- ☐ By credit card. Charge \$31.25* to my credit card (check one only):

_____ Master Card ______ Visa _____ American Express

My full account number is: _

Charge orders must be signed to be valid.

0085

*Florida residents please add \$1.25 sales tax. *Illinois residents please add \$1.87 sales tax.

Please allow 6 to 8 weeks for delivery.


Name

Address

HC-332-E 743

IRS Approves 40% Tax Credit!

WASHINGTON, D.C., April 21, 1981. The IRS informed a Michigan family that their proposed use of a Vegetable Factory Solar Structure and accessories qualified them for the 40% Energy Tax Credit . . . to be subtracted directly from their tax bill.



While this was a private letter ruling, not to be cited as precedent, it reflects the latest IRS thinking. (Many states offer added tax credits, up to 55%!)

SEND \$2 FOR COLOR BROCHURE , AND A COPY OF IRS RULING




VEGETABLE FACTORY, INC. P.O. Box 2235, Dept. A 106 New York, NY 10163



BOOK REVIEWS CONT'D

EARTHLY PLEASURES—TALES FROM A BIOLOGIST'S GARDEN. Roger B. Swain. Charles Scribner's Sons. New York. 1981. 198 pages; hardbound, \$10.95. AHS discount price, \$8.90 including postage and handling. This is a collection of 21 essays that originally appeared in Horticulture. Written by the science editor of that magazine, the subjects are gardening and nature. The often unusual approach to a given subject is delightful reading and each essay is crammed with unusual facts. For pleasant winter reading, when you can't work in your own garden, Roger Swain's way with words makes his book worth looking into.


INDOOR PLANTS



THE POCKET ENCYCLOPAEDIA OF INDOOR PLANTS IN COLOUR. Age Nicolaisen. Blandford Press. Poole, Dorset, England. 1981. 269 pages; paperbound, \$6.95. AHS discount price, 6.00 including postage and handling. INDOOR PLANTS—A POPULAR GUIDE.

Brian Proudly and Valerie Proudly.
Blandford Press. Poole, Dorset,
England. 1981. 176 pages; hardbound,
\$14.95. AHS discount price, \$11.75
including postage and handling.
THE MINIATURE PALMS OF JAPAN.
Yoshihiro Okita and J. Leland
Hollenberg. Weatherhill. New York.
1981. 140 pages; hardbound, \$19.95.
AHS discount price, \$17.50 including
postage and handling.

The Pocket Encyclopaedia is a good beginner's book on house plants. Ten pages are devoted to a brief but adequate general culture guide, 129 pages present a series of well drawn colored illustrations of typical nature specimens of the most popular plants, and the remainder of the book is devoted to cultural instructions for



individual species. A good buy for the beginner.

Indoor Plants is illustrated with excellent full-page colored photographs, and each facing page gives descriptions of some of the more popular species and cultivars of each plant, together with specific cultural instructions. This is a good book for the more advanced beginner, both to stimulate interest in a wider variety of house plants and to provide good cultural information on each species.

Miniature Palms is devoted entirely to the varieties and pot culture of dwarf Rhapis palms. This is a specialist's book. Only a very few of the many cultivars of Rhapis that are recognized by the Japanese are known in this country, and the prices which these rare varieties bring will discourage all but the most avid enthusiast from having even one plant in his collection. Although growing palms is in itself a specialized horticultural activity, the pot culture of Rhapis cultivars is a speciality within a speciality. For that ultra-specialist, however, this book gives the complete picture of the Japanese art of growing kansochiku.

THE MUSHROOM HUNTER'S FIELD GUIDE (3rd Edition). Alexander H. Smith and Nancy Smith Weber. The University of Michigan Press. Ann Arbor, 1980. 316 pages; hardbound, \$14.95. AHS discount price, \$12.80 including postage and handling.

This latest edition of an already excellent field guide has been further improved by illustrating all of the 282 species that are described with colored photographs. Specifically about the mushrooms of North America, the excellent identification keys are simple and easy to use, and the individual species descriptions and the clear color photographs are further aids that should allow anyone to make reasonably accurate identifications of wild mushrooms. The edibility or lack thereof is also discussed for each species. Whether you are picking mushrooms to eat, or simply want to identify the many strange and beautiful mushrooms you find on walks through the woods, this field guide is highly recommended.

SUCCULENT FLORA OF SOUTHERN AFRICA. Doreen Court. A.A. Balkema. Rotterdam. 1981. 224 pages:

hardbound, \$39.50. AHS discount price, \$32.85 including postage and handling.

For growers and collectors of succulent plants, the southern half of the continent of Africa is an area of major interest. This book reviews the succulent flora of that area and is intended for the professional botanist and the serious amateur. All major genera in nine predominantly succulent plant families are discussed; in many genera, large numbers of species are described with the specific intent of differentiating between similar species. Species descriptions are grouped by morphological similarity and geographic distribution. Of particular value are the discussions of nomenclatural changes. For the ever confused horticulturist, the names are as up to date and correct as is possible. This is not a gardening book, but a basic reference work that brings together the latest information that would otherwise only be available in the many scattered journals that cover the field. 0

-Gilbert S. Daniels

Gilbert S. Daniels is the President of the American Horticultural Society.

OF REGIONAL INTEREST

GARDENS FOR ALASKANS.

Lenore Hedla. Anchorage, Alaska, 1981. 157 pages; paperbound, \$8.95. AHS discount price, \$8.05 including postage and handling.

WINTER TWIGS OF ARKANSAS. G. Thomas Clark, Rose Publishing Co., Little Rock, Arkansas, 1981, 93 pages; paperbound, \$13.95. AHS discount price, \$13.80 including postage and handling.

MISSISSIPPI WILDFLOWERS. Lucile Parker. Pelican Publishing Co. Gretna, Louisiana. 1981. 30 pages plus 117 plates; hardbound, \$29.95. AHS discount, \$25.25 including postage and handling.

TREES AND SHRUBS OF THE SOUTHWESTERN DESERTS (3rd Edition).

Lyman Benson and Robert A. Darrow. University of Arizona Press, Tucson, 1981. 416 pages; hardbound, \$49.50. AHS discount price, \$46.45 including postage and handling.

Gardening in Alaska is as different from gardening in the lower forty-eight states as gardening in the U.S. is from gardening in England. Here is a down-to-earth beginner's guide to all aspects of gardening a means of positive identification for all throughout Alaska. It is also a book about Alaskan gardeners, for the many photographs show Alaskan gardeners at work (or play) in their own varied and individual flora of the southwestern deserts, this is gardens. Indoor gardening, which is the an essential reference work.

only alternative during the Alaskan winter, and vegetable gardening, are two new chapters not in the original edition.

Winter Twigs is a guide for the identification of Arkansas trees and shrubs by their structural details and their dormant buds. Maps show the distribution of each species within the state, but many of the species are common far beyond the borders of Arkansas. Anyone in the northeastern or northcentral states who is interested in winter identification of native woody plants will find this a helpful and easy to use field guide.

Mississippi Wildflowers is a collection of botanically accurate and attractive watercolors of 117 Mississippi native plants. Although the accompanying descriptions are quite brief, the information on flowering and fruiting time is useful.

Trees and Shrubs of the Southwestern Deserts is a major botanical work covering the woody flora of those states (mostly bordering on Mexico) that are famous for their deserts. The more northerly desert areas such as the Great Basin region are not included. A series of keys for families, genera and species, together with good descriptions and line illustrations, provide woody species in the region. Photographs and distribution maps are also given for many species. If you are interested in the

AHS BOOK ORDER FORM**

Ship to:		
Street:		
City:	State	Zip
Enclosed is my check forbooks i	in the amount of	
		Price Includes Postage
The Oxford Encyclopedia of Tre-	es of the World	\$21.50
The Colorful Bromeliads—Their	Infinite Variety	18.75
The New York Botanical Garden	Encyclopedia of Horticulture	472.50
Earthly Pleasures—Tales of a Bio	ologist's Garden	8.90
	g Guide	
	oor Plants in Colour	
The Mushroom Hunter's Field G		
	ca	
Mississippi Wildflowers		25.25
	stern Deserts	

^{**}Virginia residents, add 4% sales tax, Make checks payable to the American Horticultural Society. Send book orders to the attention of Dorothy Sams, AHS, Mount Vernon, VA 22121. Please allow six weeks for delivery.

RONUNCIATION UIDE

Guide to Botanical Names in This Issue

The accent, or emphasis, falls on the syllable which appears in capital letters. The vowels which you see standing alone are pronounced as follows: i-short sound; sounds like i in "hit" o-long sound; sounds like o in "snow"

a-long sound; sounds like a in 'hay".

Abies chensiensis

A-beez chin-see-EN-sis

Acer palmatum A-ser pal-MAY-tam

Aesculus X carnea

ESS-kew-lus CAR-nee-ah

Albizia julibrissin

al-BIZ-ee-ah jew-li-BRISS-en

Anacardium occidentale

an-ah-CAR-dee-um ock-si-den-TAY-lee

Arbutus unedo ar-BEW-tus you-NAY-doe

Asclepias ass-KLEE-pee-us

Bergenia cordifolia

BER-gen-ee-ah cor-di-FO-lee-ah

Camellia chrysantha

ka-MEAL-ya cry-SAN-tta

Camellia japonica

ka-MEAL-ya ja-PON-i-ka

Camellia lutchuensis

ka-MEAL-va loo-chew-EN-sis

Camellia reticulata

ka-MEAL-ya re-tick-yew-LAY-ta

Camellia sinensis

ka-MEAL-va sy-NEN-sis

Caragana aborescens kar-a-GAN-ah ar-bo-RESS-ens

Catalpa bignonioides

ka-TAL-pa big-non-ee-o-EYE-deez

Cedrus atlantica SEE-drus at-LAN-ti-ka

Cedrus deodara SEE-drus dee-o-DAY-ra

Cercis SIR-sis

Chaenomeles kee-NOM-el-eez

Chamaecyparis obtusa

kam-ee-SIP-er-iss ob-TOO-sa

Chamaecyparis pisifera

kam-ee-SIP-er-iss pi-SIFF-er-ah

Cladrastis lutea

kla-DRASS-tiss LOO-tee-ah

Cornus florida KOR-nus FLOR-i-da

Cornus kousa KOR-nus KOO-sa

Cornus nuttallii

KOR-nus nah-TAL-ee-eye

Corylopsis sinensis

kor-ee-LOP-sis sy-NEN-sis

Cotinus coggygria

ko-TY-nus ko-JY-gree-ah

Cotinus obovatus ko-TY-nus ob-o-VAY-tus

Cotoneaster ko-TOE-nee-ass-ter

Crataegus laevigata

cra-TEE-gus lee-vi-GAY-ta

Cryptomeria krip-toe-MEER-ee-ah

Cyrilla racemiflora

si-RILL-ah ray-si-mi-FLOR-ah

Daphne genkwa DAFF-ne JENK-wa

Daphne odora DAFF-ne o-DOOR-ah

Davidia involucrata

day-VID-ee-ah in-vol-yew-KRAY-ta

Diervilla lonicera

dv-er-VIL-ah lo-NISS-er-ah

Gunnera yarricatio

GUN-er-ah yare-i-KAY-tee-o

Harpephyllun caffrum

har-pi-FY-lum KAFF-rum

Hoya bella HOY-ah BELL-ah

Hoya carnosa HOY-ah car-NO-sa

Hova diversiloba

HOY-ah dy-vers-i-LO-ba

Hoya engleriana

HOY-ah eng-gler-i-AN-ah

Hoya imperialis

HOY-ah im-peer-ee-AYL-iss

Hoya keysii HOY-ah KEYS-ee-eye

Hoya lacunosa HOY-ah lac-oo-NO-sa

Hoya linearis HOY-ah lin-ee-AIR-iss

Hoya macgillivrayi

HOY-ah mack-GILL-i-vray-eye

Hoya macrophylla

HOY-ah mack-ro-FILL-ah

Hova multiflora

HOY-ah mul-tee-FLOR-ah

Hoya pausiflora HOY-ah paw-si-FLOR-ah

Hypericum hy-PEAR-i-kum

Ilex aquifolium

EYE-lex ak-qui-FOL-ee-um

Ilex X meserveae EYE-lex me-SERV-ee-ee

Ilex opaca EYE-lex o-PAY-ca

Ilex rugosa EYE-lex rew-GO-sa

Juniperus chinensis

jew-NIP-er-us chi-NEN-sis

Iuniperus conferta

jew-NIP-er-us kon-FER-ta

Juniperus horizontalis

jew-NIP-er-us hor-i-zon-TAY-liss

Juniperus virginiana

jew-NIP-er-us ver-jin-ee-A-na

Koelreuteria paniculata

kol-rew-TERE-ee-ah pan-ick-yew-LAY-ta

Laburnum X watereri

la-BUR-num WA-ter-er-eye

Lagerstroemia indica

la-ger-STROME-ee-ah IN-di-ka

Ligularia dentata

lig-u-LAIR-ee-ah den-TAY-ta

Macleaya cordata

MACK-lee-ah cor-DAY-ah

Magnolia campbellii subsp. mollicomata

mag-NOL-ya camp-BELL-ee-eye

mol-i-ko-MAY-ta

Magnolia grandiflora

mag-NOL-ya grand-i-FLOR-ah

Magnolia X loebneri

mag-NOL-ya lobe-NER-eye

Magnolia X soulangiana

mag-NOL-ya sue-lan-gee-A-na

Malus X atrosanguinea

MAL-us at-tro-san-GWIN-ee-ah

Malus floribunda MAL-us flor-i-BUN-da

Mangifera indica

man-JIFF-er-ah IN-di-ka

Oxydendrum arboreum

ob-ee-DEN-drum ar-BOR-ee-um Petasites pet-ah-SY-teez

Phormium FORM-ee-um

Picea pungens PY-see-ah PUN-jinz

Pinus wallichiana

PY-nus wa-lick-ee-AY-na

Pistacia chinensis

pis-TACK-ee-ah chi-NEN-sis

Pistacia lentiscus

pis-TACK-ee-ah len-TIS-kus

Pistacia terebinthus

pis-TACK-ee-ah tear-eh-BIN-thuss

Pistacia vera pis-TACK-ee-ah VER-ah

Protea caffra PRO-tee-ah KAFF-ra

Prunus cerasifera PRUNE-us ser-ah-SIFF-er-ah

Prunus serrulata

PRUN-us ser-rew-LAY-ta

Prunus subhirtella

PRUN-us sub-her-TELL-ah

Pyrus callervana

PY-rus kall-er-ee-A-na

Rheum palmatum REE-um pal-MAY-tum

Rhus copallina ROOS ko-pa-LY-na

Rhus diversiloba ROOS dy-vers-i-LO-ba

Rhus glabra ROOS GLAY-bra

Rhus integrifolia

ROOS in-teg-ri-FO-lee-ah Rhus laurina ROOS law-RY-na

Rhus microphylla ROOS my-kro-FILL-ah

Rhus ovata ROOS o-VAY-ta

Rhus radicans ROOS RAD-i-kanz

Rhus succedanea ROOS suck-se-DAY-nee -ah

Rhus toxicodendron

ROOS tox-i-co-DEN-dron

Rhus typhina ROOS ty-FY-na

Rhus verniciflua

ROOS ver-niss-i-FLEW-ah Rhus vernix ROOS VER-nix

Rodgersia ROD-jers-ee-ah

Schinus molle SHY-nus MO-lay

Schinus terebinthifolius SHY-nus tere-i-bin-thi-FO-lee-us

Spiraea spy-REE-ah

Spondias cytherea

SPON-de-as sy-THER-ee-ah Spondias dulcis SPON-de-as DULL-sis

Spondias mombin SPON-de-as MOM-bin

Spondias purpurea

SPON-de-as per-per-E-ah

Stewartia pseudocamellia stew-ART-ee-ah SUE-do-ka-MEAL-ya

Strelitzia reginae

stre-LITZ-ee-ah re-IIN-ee

Styrax japonicus STY-rax ja-PON-i-kus Styrax obassia STY-rax o-BASS-ee-ah

Syringa reticulata

si-RING-ga re-tick-yew-LAY-ta Thuja occidentalis

THOO-ja ocks-i-den-TAY-liss

Thymus vulgaris

THY-mus/TY-mus vul-GAY-riss

Vaccinium vack-SIN-ee-um Verbascum ver-BASS-kum

Yucca filamentosa

YUCK-ah fil-i-men-TOE-sa

THE CASHEW FAMILY

ut of Kansas toward the end of the 19th century came a prairie youth who was destined to become one of the great modern plant explorers. He traveled far and wide for the U.S. Department of Agriculture to collect plants that might have potential as profitable crops for American farmers. One of his personal interests was introducing tropical fruits and educating American palates to savor the fruits that delighted him. His name was David Fairchild, and his enthusiasm for the "apple of the tropics" established his reputation as a mangophile, for the name of his favorite fruit was mango, Mangifera indica. The books he wrote about his life, his travels and his retirement home abound in tales of collecting, growing and eating mangos, "one of the most gorgeous of all the fruits in the world."

This "apple of the tropics" is a member of a plant family that also includes poison ivy. It is the cashew family, Anacardiaceae. Its members are known in both tropical and temperate zones and include species that provide edible fruits and nuts, ornamental landscape qualities, tannin and lacquer and plants that exude painful or toxic irritants. The family even contains a plant used in the making of space rocket lubricants. Mangifera is by far the most important genus. The mango makes it so, as it is widely grown and is probably the most popular fruit in the tropics.

In the orient, and in India in particular, man has grown mangos for 4,000 years. Centuries of selection and maintenance of the best types in tropical Asia, especially in India, have yielded many cultivars. In the continental United States, mango growing is confined to the southern third of Florida because of unfavorable winters elsewhere. Fairchild imported collections from India and other tropical countries to get all the kinds he could find. Most of the world's modern commercial mango cultivars originated in South Florida. Many of the numerous cultivars are localized in a particular area and bear the names of individuals or locales significant in their development.

Mangifera indica is a symmetrical evergreen tree of medium size. The pinkishwhite flowers, weighing down the branches



Mangifera indica

in dramatic clusters of hundreds of blossoms, are followed by fragrant fruits of variable color and size depending on the cultivar, each suspended from its branch like a pendulum. For more information about mango culture in the United States and the cultivars available to American consumers, see *American Horticulturist*, Vol. 57, no. 3, Spring 1978.

Among the mango's cashew cousins are tropical "plums" of several kinds. In frost-free regions, *Spondias* species are grown for their edible fruit and sometimes as ornamentals to provide living fences. *S. cytherea* (*S. dulcis*), from Java, is widely cultivated as evidenced by its many common names—ambarella, Wi tree, golden apple, otaheite apple. It is a 60-foot tree, the buoyant wood of which was once used to make canoes. Its egg-shaped fruit is pale yellow, firm and juicy and may be eaten fresh or made into preserves or pickles. This plum is amenable to culture in USDA Zone 10b of Florida.

S. mombin, the hog plum or yellow mombin, is common in tropical America where it is sometimes referred to as Jamaican plum. It too is occasionally grown in USDA Zone 10b in Florida. The fruit is soft, yellow, juicy and the seed likewise is edible.



Anacardium occidentale

S. purpurea is the red or purple mombin or Spanish plum; another tropical American, it produces a spicy, nearly acid fruit, which is eaten fresh or boiled or sometimes dried.

Dr. Fairchild's notebooks confirm that he experimented with the Kaffir plum, Harpephyllum caffrum. He reported that "the seeds sent to Florida grew well in southern Florida and became attractive trees which resisted hurricanes well, but the plums were disappointing." This one he brought in from South Africa; it is suitable as an evergreen ornamental in small gardens, providing dark-red, olive-like fruit for use in jellies.

The importance of the mango notwithstanding, the family bears the name of the cashew nut, *Anacardium occidentale*. The cashew is an evergreen tree, native to Brazil, which thrives in regions free of frost. Its is grown commercially in East Africa and India. It is not well adapted to the climate of the United States and performs poorly where it is grown.

The cashew flowers in late spring and fruits ripen in August. And what an assembly of parts there is. The edible fruit, known as cashew apple, is a fleshy receptacle that is fragrant, juicy and slightly astringent; it can be eaten raw or cooked;







STRANGE RELATIVES CONT'D

candies and beverages are made from it. A kidney-shaped, hard-shell nut projects from the larger end of the apple. The nut, containing the edible kernel, the cashew nut, must be roasted before shelling because the shell, as well as all parts of the tree, contains a caustic oil or irritant similar to that found in its relative, poison ivy; even the fumes from roasting the nuts can be irritating.

Ponder that when you are consuming this tasty morsel!

Cashew nut-shell liquid, obtained from a spongy layer of the shell, is an oil extracted from the raw nut during processing; its high polymerizing and friction-reducing properties make it valuable in the paint and varnish industry in the United States. It also has strategic value as a component of space rocket lubricants.

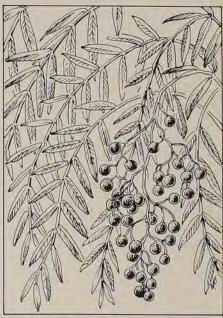
Pistacia is a genus of 10 species of deciduous or evergreen trees and shrubs native to the southwestern United States, Mexico, the Canary Islands and from the Mediterranean region to the Caucasus and Asia. One species, P. vera, native to Iran and central Asia, is grown for its edible seed. This is the pistachio nut or green almond. The name pistachio is correctly applied only to P. vera.

The Latin *pistacia* is from the Greek name for the nut —*pistake*. This species is much cultivated where it is native. The principal exporters of the nuts are Turkey, Iran, Afghanistan, Greece and Syria.

Pistacia vera thrives in long, hot summers but needs moderately cold winters to satisfy its chilling requirement. Cultivation in the United States is centered in the Sacramento and San Joaquin valleys of California where the climate is suitable. An orchard must include both male and female trees for nut production. The trees are wind pollinated, and male trees are spaced throughout the orchard to take advantage of prevailing winds.

Pistachio fruit is reddish and contains a green or yellow edible seed. While still in the shell the nuts are prepared by salting them in a brine.

Other *Pistacia* species yield wood, resins and oils. *P. chinensis*, though deciduous, is used in Florida as a shade tree. It is also used as an understock on which *P. vera* is grafted. Dr. Fairchild, in *The World Was My Garden*, reports that when he was in Athens he was "offered some three-year-old trees which had been grafted on a related species called the Terebinth. . . . they were the first budded pistachio trees to



Schinus molle

reach America, and contributed substantially to the interest which was being aroused in this, one of the most delicate of all table nuts." *P. terebinthus*, the Cyprus turpentine, is a large shrub and the source of tanning material and formerly the source of turpentine.

P. lentiscus, the mastic tree, is cultivated for mastic, one of the oldest known of high grade resins. Mastic, or mastich, is a resin exuded from incisions made in the bark; it hardens into oval tears and is used to make pale varnish for protecting metals and oil and water color paintings. Mastic is also an adhesive used in dental work.

The cashew family also is rich in ornamental plants.

The smoke tree, Cotinus coggygria, is a conspicuous shrub in a border planting because of its grayish fruiting panicles from which the name "wig tree" arose. Numerous cultivars of this species afford gradations of the smoky effect from gray to purplish. This native of southern Europe and Eurasian areas has been widely planted in America where it is hardy to USDA Zone 5. The fruiting cluster, which lasts for weeks, consists mostly of lengthened stalks of the numerous sterile flowers that are plumed and silky and form in the mass the attractive feature of this plant.

The American smoke tree, or chittamwood, *C. obovatus*, is rare in gardens because of its large size and because female trees do not have as many fruits as *C. coggygria*. It is native to Tennessee, Arkansas, Missouri and west to Texas. The

wood yields an orange dye; unfortunately, in the past 100 years or so stands have been depleted by cutting of many large trees for this use.

Schinus species are prominent lawn and avenue trees in California and Florida. S. molle, the California pepper tree or Peruvian mastic, is a gracefully drooping evergreen tree. It is native to the Andes of Peru and the species name, molle, is derived from the Peruvian vernacular, mulli. Its greenish flowers are followed by red berry-like drupes. Part of the attraction of this tree is the red fruit that persists through the winter; it is necessary to include both male and female trees in any planting to ensure berry production.

Schinus molle was sacred to the Incas and their predecessors. Native Indians used every part of the plant in one form or another as medicine. A mildly alcoholic drink is made from it in Peru, and ground seeds may be used as a condiment or as an ad-

ulterant of pepper.

Unfortunately, S. molle harbors the black scale, a pest of citrus fruits, necessitating

a preventive spray schedule.

S. terebinthifolius is the Brazilian pepper tree or Christmas-berry tree. It is less graceful than S. molle as the branches are not pendent. With its bright red fruit, it is very ornamental, and because the berries persist through winter it is much used for Christmas decorations. It grows better in Florida than S. molle and is widely naturalized in Florida and Hawaii.

The genus Rhus constitutes a large group of species in the cashew family; these are the sumacs, and the family is often commonly referred to as the sumac rather than cashew family.

Rhus species are trees, shrubs or vines native to temperate and subtropical regions. Some are used in naturalized landscapes or in formal ornamental plantings; along highways and byways others are definitely ornamental in the wild. Still others yield lacquer from the milky sap and tannin from the leaves. And five or six are known for the toxic irritant present in various parts of the plant.

Sumac's small, greenish flowers are borne in pyramidal clusters. The fruits of the cultivated shrubby species are small, reddish and hairy; the tight upright clusters are showy and often remain all winter. Fruits of the poisonous species are white or vellowish berries.

Throughout much of the eastern United States, the staghorn sumac, Rhus typhina,





Archives of Cocoa Research

VOLUME I - 1981

A selected series of historic research papers on cocoa, originally published in several languages and currently obtainable only in obscure journals and books, will now become available in English in the Archives of Cocoa Research.

The initial volume will reprint reports on Pound's Amazon expeditions of 1938 and 1942, the Anglo-Colombian expedition of 1953, and Cheesman's analysis of cocoa classification. Future volumes will feature cocoa research in Indonesia 1900-1950 re cocoa moth podborer, Helopeltis and black ants; Preuss's travels in South America 1899-1901; Stahel's work in Surinam (Witches' Broom disease, wild cocoa, vegetative propagation); history of cocoa production in South America by Erneholm, Rubio-Sanchez and others; and the classical papers from the former ICTA Annual reports on cocoa research.

Volume I contains:

Reports on the two cocoa collecting expeditions in the Amazon headwaters by F. J. Pound (1938, 1943)

Observations on cocoa on the Paria Peninsula by A. F. Posnette (1944)

A note on cocoa hybridization in Trinidad (1957) by B. C. Montserrin

Notes on the nomenclature, classification and possible relationships of cocoa populations (1945) by E. E. Cheesman

The Anglo-Colombian cocoa collecting expedition (1953) by R. E. D. Baker

F. J. Pound's contributions to cocoa improvement by B. G. D. Bartley

Selected publications on cocoa research by W. E. Freeman, A. F. Posnette, F. J. Pound, H. Toxopeus

ARCHIVES OF COCOA RESEARCH are joint publications of the International Office of Cocoa and Chocolate (Brussels): The American Cocoa Research Institute (McLean, Va.) in cooperation with the Royal Tropical Institute (Amsterdam).

Editor: Ir. Hille Toxopeus, Wageningen, The Netherlands

Cooperator: Dr. R. E. Larson, University Park, Pennsylvania

Archives o Cocoa Re	search
Price U.S. \$25.00	
(Prices quoted inc	lude postage)
PAYMENT MUST ACC	COMPANY ORDER
Enclosed is my ch	eck for \$
Name	
Address	
City	State
Mail to:	Siarc
ROYAL TROPICA	AL INSTITUTE
Department of Agricultural Resea	arch
Agricultural Resea	arcii

1092 AD, Amsterdam,

The Netherlands





Rhus radicans

and the shining sumac, R. copallina, are highly visible, handsome components of roadside vegetation. Their red foliage color and red to reddish-brown clusters in the fall make them outstanding. R. typhina is an important source of tannin. Another eastern American native is R. glabra, the smooth or scarlet sumac. The staghorn and shining sumacs may become 30 to 50 foot trees; glabra is smaller, between 9 and 15 feet. Differences in foliage texture and shades of green and in the number or arrangement of leaflets in the compound leaves distinguish these shrubby species.

Two evergreens in this genus, of ornamental value in their native California, are the lemonade berry, *R. integrifolia*, and the laurel sumac, *R. laurina*.

R. microphylla, the desert sumac, is from the southwestern United States and adjacent Mexico, and the evergreen sugarbush, R. ovata, comes from Arizona and southern California.

In Japan, R. succedanea, the wax tree, is cultivated for the berries from which a commercial wax is obtained; exudates from the stems yield a natural lacquer. The Japanese lacquer tree or varnish tree is R. verniciflua, the source of Japan's famous black lacquer; from it is excreted an irritant still more poisonous than that from species known to us for that property.

The common poisonous species of this genus are poison sumac, *Rhus vernix*, Pacific poison oak, *R. diversiloba*, poison oak of the East, *R. toxicodendron*, and poison ivy, *R. radicans*, also the common form in

the eastern United States. All have whitish or yellowish fruit and brilliant autumn coloring. Poison oak and poison ivy are the only serious contact poisons in our native flora. The poisonous properties are due to allergic reactions to the slightly volatile oil in the juice of the resin ducts in the leaves, flowers, fruits and bark of stems and roots.

To bring the family back together again, here are some characteristics held in common by these strange relatives:

Most are tropical and subtropical, although a few are native in temperate climes.

Leaves are alternate and usually compound, often evergreen. Flowers are small, not ordinarily conspicuous. The fruit is fleshy and one-seeded, a drupe, but it differs widely in size and shape among the genera. For instance, compare the large and fleshy fruit of the mango and *Spondias*, the dry and much smaller fruit of *Rhus* and *Schinus* and the peculiar structure of the cashew.

The resinous properties of these plants give them economic value; for instance, their use in tanning, in lacquer, in wax and as a space rocket lubricant. On the other hand, the resinous substance exuded by some species is poisonous.

Commercially valuable fruits and nuts are produced by some species, and popular ornamental trees are represented in the family also.

Is it any wonder that plant explorers have directed their attention to introducing members of the Anacardiaceae to enrich the horticulture of our country? Dr. Fairchild's enthusiasm for the mango may have been premature; although it is on the market, it is less than universally available or recognized. For example, I was not able to ascertain from the Fresh Fruit and Vegetable Association the name of the mango cultivar on supermarket produce counters in the Washington area this summer. But California pistachios are here, and cashews have been long established as one of our choicest nuts.

Serious study of any family of plants affords a marvellous insight into the wonders and contrasts in the vegetable kingdom and often is an introduction to the origins of plants, foods and other products whose presence in our day-to-day existence we take for granted. 6

-Jane Steffey

Jane Steffey is the horticultural advisor to the American Horticultural Society.

THYME



Thyme makes an excellent groundcover and will even grow through the cracks in a patio where its aroma will scent the air when it is occasionally crushed underfoot.

hyme is one of the oldest and most widely used herbs. It was cultivated in Sumeria 3,000 years before the Christian era, grew in Aristotle's garden and was later transported to the northern countries during the Roman expansion. Not only was it a favorite seasoning wherever it was taken, but herbalists recommended it to cure whooping cough, respiratory ailments and gastric conditions. It has been important commercially and even today is used in perfumes, deodorants and insecticides.

Horace, Virgil and Pliny mentioned thyme in their writings. The Greeks used it in soups, with game and fish, but they were also aware of the sterilizing properties of the plant and referred to it as a fumigator. They used it in their baths, as a strewing herb, a preservative to dry fruits and a germ killer to clean wine vessels. As late as World War I, thymol, extracted from the oil of thyme, was used as a food preservative and as a sterilizing agent for bandages. The Romans used thyme to flavor cheese and liquers.

To gardeners, thyme is the border plant with tiny lavender blossoms and a pungent aroma. The bees hover around it and the cabbage moth veers away from it. Garden thyme, also known as common thyme (Thymus vulgaris), is the species most gardeners plant. Its leaves are oval, grow in pairs and are about one eighth of an inch long. French and German thyme also belong to this species, but they vary slightly in appearance. The leaves of French thyme are narrower than common thyme; the German, wider. The plants are hardy perennials, growing to 10 inches or so in height, and they sprawl considerably if not pruned, which makes thyme appropriate for a rock garden.

The essential growing requirements for thyme are sun and well-drained soil. It thrives in sandy, even rocky soil, does well in average garden loam and will even grow in light, poor soil as long as it gets full sun. Because the plants have widely spreading roots I put them on a south-facing slope where I want to prevent erosion.

If thyme is planted in a heavy clay soil, it will not develop the fragrance and flavor for which it is prized. It will also be more

THE AMERICAN HORTICULTURAL SOCIETY

is delighted to offer to its members the following books written by the legendary English gardener



GERTRUDE JEKYLL

which have been specially reprinted to a high standard by the

ANTIQUE COLLECTORS' CLUB of Great Britain

GARDENS FOR SMALL COUNTRY HOUSES (with Sir Lawrence Weaver)

\$44.50 less 20% discount to members \$35.60

WOOD and GARDEN

available late December \$29.50 less 20% discount to members \$23.60

Make checks payable to
The American Horticultural Society and
send to Mount Vernon, Va 22121,
attention Dorothy Sams. Please
understand that as these books are being
despatched from England there will be
a delay of four to five weeks.

THE HERB GARDEN CONT'D

vulnerable to winterkill when growing under these conditions. With wet, compact soil, dig in sand and organic matter to increase drainage and porosity. Lime or wood ashes and a little sprinkling of bone meal should also be added.

After a number of years thyme begins to get woody and lose its good flavor. To ensure a good harvest from year to year, periodically reestablish these plants.

Sow thyme directly in the garden as soon as the ground begins to warm. Sift just enough dirt over the seed to cover them, press down firmly and keep them moist until they have germinated. It is a good idea to lay pieces of burlap or screen over the depressions to keep the tiny seed from being washed away in a hard rain. For an earlier start, sow the seed in pots indoors, then transplant the seedlings to the garden and space them 10 or 12 inches apart. If you miss spring planting, sow the seeds in late fall for an early start the next year.

The leaves of thyme are used both fresh and dried, and sprigs can be cut for use all summer. This is also a good way to prune the plants to keep them shapely. Frequent clipping also helps keep them from becoming woody. As with most perennials, thyme reaches maturity the second year of its growth, so harvesting the first year should be kept to a minimum. Cut secondyear plants back two-thirds just before they begin to bloom. That is the period of peak flavor. Harvest any flowers which open before you get to them along with the leaves, for they also have flavor. Make cuttings on a dry, sunny morning as soon as the dew has evaporated. Under hot sun, the flavor dissipates. Work a little bone meal or compost into the soil around the plants to give them a pick-up toward growing another harvest.

Before drying, pick off any imperfect leaves, lightly rinse the branches and shake off any excess moisture. Dry the cuttings in a shady, well-ventilated room or porch out of the sun. Many people like to tie a few branches together and hang them, or they can be spread on several thicknesses of newspaper covered with clean, white tissue to absorb the moisture.

Depending upon the humidity, drying will take from one to two weeks. Properly dried leaves will make a dry, rustling sound. If the weather is sultry, give sprigs a final drying in the oven for an hour or so at a temperature no higher than 100°F. Stripping the stems will then be easier—just roll them between your hands, letting the leaves fall into a bowl.

Make the second pruning no later than the end of August so the plants can recover before winter comes. Another sprinkling of lime and a layer of compost around the plants in the fall replenishes the soil.

After the ground freezes, protect the roots from winter thaw and refreezing with a mulch of leaves or hay. Even during this dormant period, the invigorating aroma of thyme is carried on the cold air. In the spring, loosen the soil around the roots with a spading fork, but be careful not to tear them. At this time I give my plants another feeding of lime and bone meal.

These cultural procedures will keep your plants healthy for several seasons, but after a number of years thyme inevitably begins to get woody and lose its good flavor. To ensure a good harvest from year to year, it is a good idea to periodically re-establish these plants. This can be done by root divisions, preferably in the spring, by layering or by taking cuttings and rooting them in sand. Thyme will also reseed itself.


I had always used thyme in stews and ground meat, but then I began to experiment with other dishes. I have discovered it puts zest into summer salads, especially egg, potato and seafood salads. It is delicious in melted butter poured over cooked vegetables such as potatoes, carrots and beans. Add it to the water for cooking bland vegetables such as summer squash or eggplant to perk up their flavor. Use it in gravies, soups and sauces. Dried leaves are stronger, so when using fresh leaves, double the amount.

Thyme, like thousands of other plants of use to man, has "earned its keep" over the years. Although its medicinal uses have all but disappeared and its commercial uses have diminished, it is still a star in the herb or rock garden and a standout in the kitchen.

6 -Betty Ann Laws

Betty Ann Laws is a free lance writer who has published articles on gardening in many magazines; among them, Flower and Garden, The Family Food Garden and American Horticulturist.







tepping into a greenhouse where the night temperature is allowed to drop to 40°F, the lucky person who sees a collection of Camellia japonica blooming in pots and tubs for the first time may feel that he or she is on tour in a wax museum where flowers that resemble roses, carnations, peonies, dahlias, magnolias or anemones seem to have been sculpted and capriciously pinned on varnished bushes clearly too ornate to be true-to-life.

The red or pink "brush splatters" and streaks upon lighter colors, the splotching, the marbling and stripes of the variegated types reinforce the illusion of artificiality. Of course these first impressions soon vanish with the discovery of irregularities and intricacies of detail far too complex to be "made," particularly among camellias with peony style blossoms. A lifetime of dedicated craft could not match the choreography of swirls, twists, folds, bends and

Anthony DeBlasi wrote about Japanese tree peonies in the February, 1981 issue of American Horticulturist.

waves that nature spontaneously generates in the petals and petaloids of 'Ballet Dancer'.

The classical camellia flower is the formal double type with a round cushion of imbricated petals borne in concentric rings. The petals gather and crowd toward a center that never reveals pollen. This flower form is what most people picture when they think of a camellia.

Much has been said and written about

this famous flower from Japan, but what is most striking to my mind about the camellia, aside from its obvious visual appeal, is the capricious way it blooms. Where there is a lack of persistent freezing temperatures that force it to behave like a spring-flowering shrub—such as in a frostfree porch or greenhouse—the buds do not open all at once. Each marble-shaped bud gets a different signal from a mixed-up internal clock that ticks erratically. Nor does a swelling that shows petal color necessarily indicate that a bud is about to open. It could open within a few days or do nothing further for over a month. This nonchalant blooming pace provides an expanded season of bloom, and since each blossom may last a month before fading and dropping off, a plant may have a good many blossoms open at one time, even though no two of them may be the same

There is yet another special fascination about camellias. There may be two flowers on the same bush that are entirely different. One may look like a rose with broad petals gathered around a rosebud center. The other may be formed like a peony with guard petals surrounding a mass of irregularly arranged petals. Or one may be white, the other pink; one solid, the other variegated. Though these are extreme cases, it would be difficult to find two blossoms on a plant that really are exactly alike. Camellias are genetically unstable and mutate readily. It's almost as though they can't seem to make up their minds what

LEFT: 'Adolphe Audusson'; ABOVE: 'Debutante'.



they want to be. This accounts for the great number of sports, many of which are given new names and introduced as new cultivars.

For example, the cultivar commonly listed as 'Elegans' or 'Chandleri Elegans', a large, anemone-formed, rose-pink flower that is splotched with white, has a bewildering progeny of sports. 'Chandleri Elegans Pink' is solid rose pink. 'C. M. Wilson' is a palepink version of the basic form, which years ago in turn produced 'Hawaii'. This sport had the same color but changed form to imitate a carnation, complete with serrated petal edges. 'Elegans Supreme' is a sport of the original with the same form, rosepink hue and very deep petal serrations. 'Elegans Splendor' is a heavily notched sport of 'C.M. Wilson', retaining the anemone form. 'Elegans Champagne' is a sport of 'Elegans Splendor' in which the color has changed to white with creamy center petaloids, sometimes showing pink at the base

ABOVE: 'Sawada's Dream''; RIGHT: 'Ville de Nantes'.

of the petals. 'Shiro Chan' is a white sport of 'C. M. Wilson.'

Though there is a faint essence of azalea in the blossoms of some camellias, and fragrance is being bred into the *C. japonica* cultivars from crosses with *C. lutchuensis* and backcrossing of the hybrids to improve floral characteristics, one does not grow camellias for their fragrance, but for their beauty. What future this breeding effort holds with the recent discovery of more fragrant species in China remains to be seen, or should we say smelled?

1980, which the American Camellia Society designated as The Year of the Camellia, was also the year of the introduction from China of the long-awaited and coveted *yellow* camellia. Camellia chrysantha (Hu) Tuyama was found by Chinese botanists in Kwangsi in the 1960's near the border of Vietnam. Its goldento sulphur-yellow blossoms are single and have hybridists aflutter over the possibilities for producing truly yellow camellias. According to Milton H. Brown, ACS Executive

Secretary, this line of camellia breeding, which will involve *C. japonica* and *C. reticulata* as seed parents, may also bring shades of peach, apricot and orange to the camellia spectrum, in addition to the yellow of *C. chrysantha*. Earlier experiments with such camellias as 'Gwenneth Morey', 'Brushfield's Yellow', 'Jury's Yellow' or 'Witman's #38' have not rewarded breeders with much success in getting yellow blooms. But this floral alchemy is no longer required now that there is pollen with yellow in its genes.

A well grown camellia, disbudded, judiciously trimmed before the spring spurt of growth, in full bloom in a container, is an astonishingly beautiful sight. The highly ornamental, lustrous evergreen plant adorned with its glamorous blossoms — itching to be plucked and made into a corsage or floated in a bowl and coming at a time when nontropical shrubs look bleak and drab—is an urgent invitation to the plant lover to own and grow one or more of them.



The fancied resemblance of the camellia plant to the gardenia plant, owing to the glossy, evergreen leaves of both, must not be carried any further than the luster. The gardenia is tropical. Not so the camellia. The gardenia blooms continuously. The camellia has a blooming season. The gardenia and the camellia are not only unrelated but absolutely different plants in actual habits and requirements.

In China, Japan and the islands of the eastern Asiatic coastline where camellias are native, they grow on rugged hillsides, thin woodlands and rich, well-drained valleys. Their roots, crowded near the surface, enjoy perfect drainage and a slow percolation of nutrients from the decaying forest litter. The tops spread under filtered sunlight and may be covered with snow in the winter. They are watered by 70 to 80 inches of rain a year, and the abundant rainfall keeps the ground moist and the air humid. There are no wide daily fluctuations of temperature.

In this picture of their habitat you have

a thumbnail sketch of the culture of the camellia: woodsy soil under a mulch of organic debris, ample water, perfect drainage, filtered sunlight, even temperatures, cool in the winter. And since most of us have to bring the plants indoors for the winter, let us add, fresh air.

Fortunately camellias adapt well to containers, given a loose, well drained organic medium to grow in. The diameter of the pot or tub should be one-half or one-quarter the height of the plant. A 12- to 18-inch plant therefore should be set in a container 8 or 9 inches wide and moved to larger quarters when it pushes 3 feet in height. After about 5 years in a 12-inch pot, a camellia could spend 10 years in a 16-inch pot. After another 10 years in a 20-inch container, it will be ready for a 24-inch box. The rate of increase in the size of the plant may be slowed by pruning.

Plastic pots are light and inhibit rapid drying of the soil, two advantages in managing camellias. A camellia will grow in just about anything, provided of course that it is not toxic, but for best results choose a wooden tub.

If you have the time and the patience, you can make a good growing medium by composting equal parts of oak leaf mold, topsoil and well-rotted cow manure, the layers generously sprinkled with cottonseed meal. When thoroughly composted (about six months) mix the soil with an equal amount of peat moss. To three parts of this mixture add one part of fine sand, and to each gallon of the mix, add two level teaspoons of dolomitic lime to adjust the pH and add needed calcium. As an alternative mix one part fine sand, two parts peat moss and one part leaf mold or compost, adding high-magnesium lime as above.

Potting should be done during the flowering or dormant season. Place a one-inch layer of gravel in the bottom of the pot, then spread a one-inch layer of coarse sphagnum moss over the gravel (optional but desirable) to keep the pebbles from

Continued on page 32

The Gotelli Dwarf Conifer Collection

TEXT BY STEVE BENDER PHOTOGRAPHY BY BARBARA W. ELLIS



ine wine, it is said, improves with age. As the vintage marks the passing of seasons, its original coarseness evanesces away, grace and subtlety come to the fore, and at last true character is born.

So it is too with dwarf conifers. In youth, these unique plants often appear awkward and misshapen, lacking refinement. But as they grow, distinct personalities develop, traits are defined, until at last an underlying beauty emerges. Nowhere is this beauty more ably manifested than at the Gotelli Dwarf Conifer Collection at the United States National Arboretum in Washington, D.C.

The Gotelli Collection occupies roughly five acres in the northeast section of the Arboretum. Approximately 1,500 specimens of numerous cultivars and varieties of fir, cedar, false cypress, spruce, juniper, cryptomeria, pine, hemlock, arborvitae and yew can be found there. Many of the plants have been in place since 1962, when Edward Gotelli donated his collection to the arboretum.

What exactly constitutes a "dwarf" conifer? A "dwarf" conifer is one that, for one reason or another, never attains the stature which is considered normal for plants of its original species, variety or cultivar. The actual dwarfing may be due to a viral infection, bud mutation, insect irritation or a chance seedling variation. Many dwarf conifers grow only a few inches per year; some grow as little as one-quarter inch per year, which makes annual pruning a distant memory.

A New York building contractor who spent his childhood in Oregon, Edward Gotelli was not a single-minded "plant freak." "What he was, and remains," says Sylvester "Skip" March, National Arboretum horticulturist, "is an intense collector the point at which Gotelli's zest for dwarf

conifers germinated, March recalls the fateful meeting between Gotelli and his eventual landscape architect, John Jennings. "It seems that a landscape contractor put a common dogwood in front of Mr. Gotelli's house," relates March. "Mr. Gotelli didn't like it, wanted something more unusual, so he went to see a nursery and there met John Jennings. Jennings suggested a type of hawthorn, it was planted, and from then on they travelled all over the United States, Europe, Asia, Canada and Japan tracking down plants, particularly dwarf conifers." Gotelli later estimated the cost of assembling his collection at \$500,000.


Prior to 1962 the Gotelli Collection rested on 11/2 acres in South Orange, New Jersey, part of the Gotelli estate. Although he was

ABOVE: Grass walks at the entrance to the Gotelli Collection lead past a variety of

unusual conifers towards several columnar of unbridled enthusiasm, whether it's for cedars and a large Cedrus atlantica 'Glauca' collecting matchbooks, photographs of at the top of the hill. RIGHT: Picea pungens bridges or dwarf conifers." In designating 'Hoopsii', at center, is one of the bluest cultivars of blue spruce available.

Steve Bender is a free lance writer and works for Homestead Gardens in Davidsonville. Maryland.







very fond of his collection, several factors contributed to his decision to donate it to the National Arboretum. One was his desire to preserve the integrity of the collection for posterity. Gotelli was aware that other notable assemblages, such as the Jenkins Hemlock Collection in Germantown, Pennsylvania, had been dispersed upon the owner's death. Gotelli wanted his to remain intact, so the essential character would not be destroyed.

A second reason behind his action was the long and amicable relationship he had shared with the National Arboretum. Through the Arboretum, the USDA had assisted him in the introduction of foreign dwarf conifers to the United States by

LEFT: Dwarf conifers can provide endless textures, colors, shapes and sizes in the garden. Here low-growing juniper cultivars grow at the base of a columnar cultivar, Juniperus communis 'Pencil Point'. ABOVE: A cone on Cedrus atlantica 'Glauca'.

providing him with quarantine facilities. "I must emphasize," states March, "that the Gotelli donation was not a case of a rich man erecting a monument to himself. It was, rather, a feeling of reciprocity between Mr. Gotelli and the Arboretum. Both parties wished to see the introduction of these plants into cultivation and the subsequent knowledge used to benefit horticulture."

The National Arboretum's location played the final role in Gotelli's decision. Situated in a borderline habitat between northern and southern extremes, the Arboretum usually provides a climate tolerable to most conifers. It is also blessed with easy public access.

In 1962 the Gotelli Collection was dug and transported to Washington, D.C. on Arboretum trucks, the Arboretum underwriting all expenses. The Collection took three months to move and several years to install. Workmen planted the larger specimens immediately, while smaller ones were held in wire baskets. Occasionally, mishaps occurred. At one point workmen using a crane attempted to move the Collection's largest member, an Atlas cedar, Cedrus atlantica, with an eight-foot root ball. But instead of the crane lifting the cedar, the cedar lifted the crane. The cavalry soon arrived, however, in the form of a larger crane, and the Atlas cedar was successfully moved to its new home.

Sue Frost is the curator of the Collection, a position she has held since April, 1979. Besides "curating" (a nebulous term if ever there was one), her duties vary widely. They include documentation of plant origins to ensure that new introductions are truly unique, separate cultivars. She maintains records of specimens' growth rates, habits and locations. She undertakes correspondence with nurseries throughout the country in a cooperative exchange program,

Continued on page 36



HOYAS

TEXT BY STEVEN HEINTZE

illiam Wordsworth felt that memories were essential to creativity and that they were most quickly aroused through the sense of smell. Hoyas, with their wide array of fragrances, many of which are nocturnal, are as aromatically enticing as they are exotically beautiful. They have scents as varied as those of lemons, coconut, chocolate, ripe berries or candy.

Visually, the hoya's most exciting feature is its clustered flowers, each with its

Steven Heintze is a professional photographer, free lance writer and an avid plant collector. He teaches at Montgomery College in Germantown, Maryland.

five-starred center, in colors such as russet, white, salmon, beige, yellow, mauve, crimson, black, green, indigo or an exquisite blend of several hues. The petals of these beautiful flowers are usually thick and rounded and occasionally display fine, silken hair. Nestled within is the lustrous, starry corona, fleshy and glistening, from which the hoya derives its common name, the wax plant.

The availability of hoyas has increased tremendously over the past 20 years. Hybrids of *Hoya carnosa*, the "Father of all Hoyas," are now quite commonly found in commercial greenhouses. Of the 267 documented names of Hoya species, most

were applied to plants collected during the late 18th century in Asian and Pacific colonies belonging to England, France, Holland and Germany. Working independently and rarely collaborating, each country's botanists classified their finds into species. Consequently, many of the species were given more than one name, a problem that still encumbers the genus. Professor David Silverman, a leading authority on the genus, has suggested that, due to these multiple namings and misclassifications, as many as one third of the species are incorrectly identified. In an attempt to end the 200-year-old confusion, he is writing a comprehensive revision of the genus.

Fortunately, there is nothing uncertain about growing hoyas. They are sturdy plants and will remain so for owners who follow a few simple guidelines.

There are, of course, several growing techniques recommended, but I have chosen to follow the one used by David Sil-



LEFT: Hoya purpurea-fusca ABOVE: Hoya keysii.





LEFT: Hoya multiflora. ABOVE: Hoya motoskei.

verman, who, in addition to his work revising the genus, also maintains what may well be the largest collection of hoyas in the world.

One of the first requirements of the hoya is well drained soil. To avoid problems with rotting roots it is important to select a growing medium that will drain quickly. Commercially available soilless mixes, if slightly modified, are suitable. A mix containing pine bark, peat, vermiculite and perlite will make a good starter medium. To this, simply add some pot shards, leaf mold (if available) and an extra portion of pine bark nuggets.

Cornell mix is another commercial medium that can be mixed easily at home by combining 4½ one-pound coffee cans of shredded sphagnum peat moss, 2½ cans of horticultural grade vermiculite and 2½ cans of medium grade perlite. To this mixture add about 2½ tablespoons of dolomite limestone, 1½ teaspoons of 20 percent powdered superphosphate, some 10-10-10 fertilizer, a small amount of potassium or calcium nitrate and a granular wetting agent.

Hoyas grow well in any type of container with bottom drainage as long as watering is adjusted according to the type of pot used, and the plant is kept slightly rootbound. A plastic pot, for example, requires less frequent watering than a porous clay pot.

Some helpful rules to follow are: water the plant only after the top two inches of soil feel dry to the touch. Use water that is tepid and free of chlorination (tap water should stand overnight). Avoid watering on dark, rainy days or during periods of excessive humidity. Water only in the morning because evaporation occurs most rapidly during daylight hours, and the plants will have a chance to dry off before nightfall.

Feed your plants on a weekly basis with a very weak solution of orchid or house plant fertilizer. Also, when misting the plants, occasionally add a small amount of organic fertilizer to the water. Remember that it is always preferable to underfertilize.

Humidity and temperature, particularly in the winter, are important considerations. Air that is too cold (below 55° F) and too dry (below 50 percent relative humidity) can result in leaves that are weak and thin. To increase humidity immediately around plants, place the plants in a pebble-filled tray of water, making sure the water level never reaches the pots.

Regular misting or using a cool mist vaporizer will work equally well. In the summer, maintain temperatures below 95° F or your plants may slip into dormancy.

Indirect light from a window with a southern exposure, or a plant light, promotes the healthiest indoor plants. Place fluorescent lights about 18 inches from the plants for 12 to 15 hours a day. Watch for signs of a lighting imbalance. Leaves that become light green and yellow, or develop a calloused quality, may be suffering from excessive light. Plants with smaller, darkening leaves, or ones that refuse to bloom, could be signalling a light deficiency. By watching your plants carefully it is easy to spot these conditions and make adjustments before they become serious.

Despite their basically sturdy natures, hoyas do have several natural enemies from which they must be protected. The most common enemy is the aphid, which can be effectively treated with Malathion. If you notice spider mites, quickly dispose of them using Kelthane on contact or Pentac as a residual agent.

Mealybugs pose a more serious threat, attacking the undersides of leaves, stem crotches and roots. Common signs are wilting or dropping leaves, although you also can see the powdery white bugs themselves. If you detect them early enough, a systemic such as Isotox or Orthene will safely rid your plant of the intruders.

There remains one lethal enemy, the hova's true nemesis, the root knot nematode. This microscopic roundworm, transmitted mainly through watering, infests the roots and lays eggs within them. A semimonthly spray program using a solution of Vydate-L will keep plants safe from nematode infection and may even eradicate any problems if they are caught soon enough. Wilting leaves or an overall unhealthy appearance are the symptoms of possible infestation. Inspect the roots immediately for irregularly bent sections or ball-like nodules (galls) on their tips. Unfortunately, there is no sure cure for nematodes that would not also kill the plant. The only solution is to take cuttings well above the soil line and throw everything else away -pot, soil and plant remains.

Fortunately, hoyas are easy to propagate from cuttings. Include at least two or three nodes per cutting, and root them in soil or water. Rooting in soil is very easy. Simply plant the lowermost node into loosely packed, sterilized soil. Then thoroughly soak the soil with a dilute fertilizer. That's

all. The cutting should root in a couple of weeks.

An even easier method of propagation is layering. To layer a hoya, place a stem of one plant across the soil in an adjacent container. Then place a small sterilized stone on top of any node touching the soil. Roots will form from this node in a few weeks. After rooting occurs, hold the node in the soil, clip the original vine between the two pots and a new plant is yours.

Traditionally, spring and summer are the hoya's peak growing season. They propagate more easily at this time of year. Mature plants will also flower plentifully at this time. The waxen blooms range in size from *H. imperialis*, with its startling three-inch flower, to the dainty *H. lacunosa*, where an entire umbel is about the size of a nickel.

Hoya flowers are borne on spurs that grow from various nodes, and each peduncle is capable of producing more than 50 dazzling blooms or simply one, as seen on the extremely rare *H. pauciflora*. The spurs are most often permanent and continue to bloom each year. A small ring of pinholes on the end of the spur marks the origin of the flowers for that season. If you want to find out how many times a spur has produced, simply count the number of rings on that peduncle.

After blooming, only pollinated flowers remain attached. These quickly begin to swell, transforming into elongated, hornshaped seed pods. After two to five weeks the pods burst open and release hundreds of tiny, silk-trailing seeds into the air. Like delicate parachutes, the frail, floating seeds must contact a suitable groundcover within one week. Each day after that, the seed's fertility diminishes almost exponentially, leaving small chance of germination.

This manner of dissemination and its characteristic fruit shape identify the genus *Hoya* as a member of the Asclepiadaceae, or milkweed family. In fact, until 1802 hoyas were classified in the genus *Asclepias*. Then English botanist Robert Brown reclassified *Hoya* as a separate genus and named his "new" plant after a gardener to the Duke of Northumberland, Thomas Hoy.

The hoya's leaves are thick and succulent, enabling them to store water for the arid seasons. While varying greatly in specific features, leaves commonly grow in pairs on opposite sides of a stem. These pairs alternately cross each other and form a balanced flow down each vine.

Continued on page 35

Kathleen Meserve's BLUE HOLLIES

TEXT BY STEVE BENDER



artesy of Conard-Pyle Con

y ignorance was a great benefit to my career," states
Kathleen Merserve, creator of the famous Blue Hollies,
"because I didn't know what couldn't be done. If I wanted to do something, I thought about it and then went out and did it."

What Kathleen Meserve did was to take English and rugosa hollies, cross them, and create an entirely new type of holly, *Ilex X meserveae*. In doing so, she not only filled a pressing

Steve Bender is a free lance writer and works for Homestead Gardens in Davidsonville, Maryland. need of gardeners across the land —that for a holly which combined winter hardiness with attractive blue-green foliage — but also demonstrated that, in her words, "horticulture is the only science where amateurs can be on the same level with scientists."

The science of horticulture was not always of interest to Mrs. Meserve. As a girl growing up on Park Avenue in New York City, her awareness of plants was for the most part limited to the swath of green between sidewalk and curb. "I did have a sweet potato plant growing in a milk bottle filled

with water," she notes. "My mother disliked it intensely, because it grew all over the living room."

Even a botany class at school failed to pique an interest in plants. "I was bored to death," she declares. "I remember one time I asked the teacher, if you crossed butter and eggs with milkweed, would you get custard? She kicked me out."

But eventually, things changed for this future hybridizer extraordinaire. She married F. Leighton Meserve, a member of the New York Stock Exchange. With the onset of World War II the Meserves moved to the Huntington
Estate on Long Island. Like
many other Americans, Mrs.
Meserve became involved in
growing vegetables in a
backyard Victory Garden.
Under the tutelage of a Polish
farmer, John Beck, she became
so proficient at this that she
seldom had to purchase
vegetables at the supermarket.

After the war the Meserves moved to a new home a few miles away from the Huntington Estate, but the soil at the new site wasn't good for growing vegetables. Quite let

Holly 'Blue Princess'.

down, Mrs. Meserve began searching for something to replace the void left in her life by the now absent vegetable garden. One day she attended a garden club lecture on native Long Island plants, one of which was holly. Instantly, almost remarkably, the void was filled: a fascination with holly had taken hold. Mrs. Meserve explains her new enthusiasm this way: "Life can be very dull. Everyone should have some interests. The ones that don't take to alcohol. I took to hollies."

In short order she joined the local holly society and began collecting different holly species. When local nurseries couldn't supply the plants she wanted, she wrote to Henry Hohman, a well-known hybridizer, who did. She then learned how to make a Wardian case for her window to propagate cuttings. "The first time I found out that a cutting had rooted, I was so excited I called up all my girlfriends and had a cocktail party," she recalls.

If a rooted cutting is cause for a cocktail party, what manner of gala is suited to her unfathomable luck at creating the Blue Hollies? For no matter if one is professional or amateur, breeding with purpose or breeding for a lark, crossing hollies to achieve a desirable result is not that easy. Never mind the actual mechanics of transferring pollen from one flower to another; the troubles with hybridizing hollies are far more fundamental.

For one thing, hollies are dioecious. Male and female flowers are borne on separate plants. This means that for fertilization to occur both the male and female plant must bloom at the same time. Since they are sometimes reluctant to do this, either the pollen must be stored or quite a bit of plant-juggling between warm and cold rooms becomes necessary. Secondly, when crossing



Kathleen Meserve shown with one of her blue hollies, 'Dragon Lady'.

hollies, many genetic recombinations are possible, and the outcome of any one cross is unpredictable. Finally, different species of holly have different chromosome numbers. English holly, *Ilex aquifolium*, for example, has 40 somatic chromosomes, while American holly, *Ilex opaca*, has 36. One could therefore expect some trouble in successfully crossing these

two. Similarly, an attempted interspecific cross between plants of undetermined chromosome numbers (such as Mrs. Meserve's) would likely be unfruitful (in more ways than one).

The happy fact is, it wasn't. And therein lies the tale.

Mrs. Meserve grew many species of holly before she tried her hand at hybridizing, "The reason I started corssing them was that there were no good red-berried plants suitable for foundations. They were always too big," she explains. So she contacted Paul Vossberg of the Westbury Rose Company and told him of her concern. Vossberg replied by obtaining for her some seeds of the rugosa holly, Ilex rugosa, and suggested that she try some crosses with this plant. He said, "You know, you could create a whole new race of hollies from this." He was right.

For the uninitiated, Ilex rugosa is a small, prostrate shrub that grows in the mountains of northern Japan, Although its habit is quite variable, the plant and Perkins about the Blue can generally be said to resemble some forms of spreading euonymus. Its lanceolate leaves are about 11/2 inches long and one-half inch wide. The fasciculate flowers are produced on growth made the previous season. The beneficial characteristics that it could hope to impart to hybrid progeny appearance not being one of them -are a low growth habit and winter hardiness.

Working in her kitchen "stud farm," Mrs. Meserve started her crosses in the early 1950's. Because she was unsure of exactly how long or when the holly flowers were receptive, she pollinated each female flower on a plant every four hours. Almost immediately, she could tell if a cross had taken: the flower's base would swell and the petals would fall off.

The resulting seeds she planted in sphagnum moss inside metal flats that were covered with wire to keep the mice duced probably her most beauout. They took at least 18 months to germinate. After a while, these seedlings, along with others, were lined out on the grounds of her estate. For the first few winters nothing

died because the winters were mild. But along came a bad winter and "when I went out the next spring to check the hollies, all I could see was brown, brown, brown. ... green." she recalls. The greens were progeny of the rugosa crosses.

Mrs. Meserve knew that she was on to something big. After vegetatively propagating the surviving plants to make sure that their characteristics held true, she named the first of her Blue Hollies 'Blue Boy' (male) and 'Blue Girl' (female). From their male English holly parent, these Blues inherited beautiful glossy, blue-green leaves. From their rugosa mother, they received a lower growth habit and increased winter hardiness.

After the bad winter of 1956, Mrs. Meserve wrote to Jackson Hollies. Charles Perkins came out to Long Island, liked what he saw and bought the rights to market them. Unfortunately, he soon died, and Jackson and Perkins sold the Blue Hollies to a firm called Harry and David. When Harry and David didn't do anything with them, a plaintive Mrs. Meserve pleaded with the firm to the effect that, as these plants represented her only true success as an amateur breeder, if they weren't going to market them wouldn't they please give her back her patent? Amazingly, they did. The patent soon went to the Conard-Pyle Company and the rest, as they say, is history.

'Blue Girl' and 'Blue Boy' were introduced in 1964. Improved varieties, 'Blue Princess' and 'Blue Prince, soon followed. By taking seedlings from 'Blue Girl' and 'Blue Boy' and crossing them back on their parents, Mrs. Meserve protiful holly, 'Blue Angel'.

"I liked 'Blue Angel' because it didn't get any of the diseases we get around here and the foliage is like miniature English holly. It would make a wonder-

"My ignorance was a great benefit to my career because I didn't know what couldn't be done."

ful edging for a rose garden instead of boxwood or privet," she declares.

'Blue Angel' is the most compact of the Blue Hollies, growing only six to eight feet in height and breadth if untrimmed. It sports crinkled, glossy leaves, purplish stems, large red berries and is hardy to 20 degrees below zero.

Her great experience with holly leads Mrs. Meserve to some very definite conclusions about how to grow the plant. "All hollies like sandy soils with good drainage, especially the Blue Hollies. Plant them on the north side of the house where the snow lasts the longest. This prevents abrupt changes in temperature," she explains. "And full sun in the summer is great. The plants fruit better and stay stockier, so they don't whip in the wind."

She envisions two superb locations for holly in the home landscape. The first is along a driveway, where the headlights from the car pick up the red fruit in their beams; the second is adjacent to a northeast or northwest window, where the rising or setting sun dramatically illuminates the foliage and berries.

It can safely be said that no latter-day plant hybridizer, amateur or professional, can match the widespread acclaim that has been heaped upon Kathleen Meserve. Her name is known far and wide; a new hybrid of holly, Ilex X meserveae, is named after her; and the American Horticultural Society awarded her a citation for outstanding contributions to horticulture. She explains her success by saying, "I supplied something that filled a great need. When you do that, you

get attention." Of her personal reaction to her notoriety, she comments, "I feel like Alice in Wonderland did when she fell down the rabbit hole . . . I feel that the Lord was on my side."


When Mrs. Meserve's husband died more than a decade ago, she decided to give up crossing. "Crossing takes a lot of time, but when you're lonely, you want to have friends. Friends take time too," she notes. Nevertheless, new holly introductions appear periodically from her hands, such as 'Blue Maid', the most coldhardy of all of the Blue Hollies, and 'Blue Stallion', an improved 'Blue Prince' with snagfree leaves. Mrs. Meserve is currently working towards a weeping Blue Holly and one senses that she won't rest until she gets it.

With all of her success, Kathleen Meserve states that one supreme wish is still but a dream: an honorary Doctor's Degree. "That's the highest accomplishment I could achieve, but I've never written anything and I think you need that," she says.

Why hasn't she written? (She has had offers from publishers.) "Dr. Connors of Rutgers always said, 'Taint what you know; it's what you know you don't know." she recalls. "That's very wise. I'm very conscious of what I don't know. I'd love to write a book on holly, but I couldn't make it scientific in any way."

Why all the fuss about an improved holly? Why is it so all-fired important? "Holly is a great winter plant," Mrs. Meserves states flatly, in the pragmatic language of an experienced plant breeder. But perhaps the words of a poet, Robert Southey, state the case most mellifluently: " . . . when all the summer trees are seen So bright and green, The holly leaves a somber hue display Less bright than they; But when the bare and wintry woods we see, What then so cheerful as the holly-tree?" 0

SUNROOM



and PASSIVE SOLAR GREENHOUSE

- □ New System 3 "Brookhaven" model
- ☐ Factory insulated triple glazing
- G.E. Lexan® Shatterproof Panels
- ☐ 40% Tax Credit & State Credits
- ☐ Lean-To, Free Stdg. & Window units ☐ Curved Eave, Bronze Tone Finish

COLOR CATALOG and TAX CREDIT GUIDE: Enclose \$1 for our catalog and price list, plus our guide to the latest federal and state passive solar tax credits and All kits shipped Freight Prepaid


SAMPLE WINDOW KIT: Enclose \$5 for catalog and tax guide above, plus actual samples of greenhouse alum frames, G.E. Lexan® glazing, assembly manual and



FOUR SEASONS GREENHOUSES

910 Route 110, Dept. AH-112 Farmingdale, N.Y. 11735 Phone: (516) 694-4400

Div. Four Seasons Solar Products, Corp. (Custom Built & Standard Sizes)



Ask now and this big, book-style catalog is yours for only \$1.00 deductible from first purchase. Your single, most reliable source for superior GARDEN PLANTS -- over 1000 items for your home garden, with authoritative descriptions and sound advice -- 148 pages faithfully illustrated in FULL COLOR!

WAYSIDE GARDENS CO.

53 Garden I	ane, Hodges, S. C. 29695
1 enclose \$1.00 c	deductible from first purchase.
Name	
Address	
City	
State	Zip
	de Cardens Co

53 Garden Lane • Hodges, S. C. 29695

CAMELLIAS CONT'D

Continued from page 19

clogging. Place the root ball of the plant so that the crown roots remain at the surface, about two inches below the rim of the container. Fill around the root ball as needed. Sprinkle not more than one-quarter inch of soil over the top. Then cover the surface with an inch of coarse material such as fir bark, pine needles or forest litter.

After potting, water the plants heavily, then allow a moderate drying of the soil before watering again. Watering is especially critical in the spring when the plants break dormancy and grow rapidly. Water freely at that time.

During the summer the plants should be kept outside, either in filtered sunlight or where they receive early morning and/or late afternoon sunshine. Keep the hose handy and give the plants frequent baths in the late afternoons or evenings of hot, sunny days.

Camellias are slow-growing by nature and must not be forced. Overfeeding can kill them. Wait a month after potting, then use an organic fertilizer such as cottonseed meal or fish meal. Avoid chemical fertilizers, especially those recommended for acidloving plants, which camellias are. If you have prepared the potting soil as suggested, it will be naturally acid and will remain acid. If you do use chemical fertilizers, use them sparingly. Of the cottonseed and fish meal fertilizers, apply these every two to three months at the following rate: 4 teaspoons per 6-inch pot, 1 rounded teaspoon per 8-inch pot, 2 rounded teaspoons per 10-inch pot, etc. A liquid feed, such as manure water or fish emulsion diluted as directed, may be applied instead every six to eight weeks. Skip the winter feeding. Always water before and after feeding.

Do not cultivate a camellia. It will damage the roots near the surface. Pull weeds by hand.

In late summer the flower buds will begin to form at or near the tips of the new growth. They may be distinguished from the growth buds by being fatter and more bulbous in shape. Often they will appear in pairs or clusters in one leaf axil. For the largest and finest blooms the plants should be disbudded, leaving one flower bud per axil, as soon as they can clearly be distinguished from the growth buds. Carefully grasp the unwanted bud and gently twist it off with a sidewise motion.

Bring your camellias inside before the

first frost. Fortunately, they do not need a greenhouse to perform. An unheated but frost-free porch is excellent. The east, south or west window of a shut-off room of the house (so common in winter these days) will do. The rule of thumb for light is: plenty but no strong sunlight. On bright, sunny days and in mild weather, ventilate. A south window should be opened an inch or more when the sun shines unless it is bitter cold. A cool plant room where you keep such plants as azaleas, cyclamen and geraniums happy is fine. Camellias will also bloom under fluorescent light if you keep the air circulating, the night temperature below 55°F and the daytime temperature below 65°F. Keep camellias out of the living room, even for a short spell. They are not house plants.

Their spring return to the outdoors will depend upon when the outside night temperatures either match or exceed the night temperatures your plants have grown accustomed to indoors-but certainly not later than the time it is safe in your locality to set out tender plants.

It is a good practice to moderately trim an established plant every year. Pruning to remove weak branches, to shape the plant or reduce its size, is done after the plant has bloomed. To help the trimming process, when cutting a bloom take two or three leaves with it. To force side branching, prune the top flush of growth down to about a half inch above the growth ring. To induce upright growth, cut the side branches right above a growth bud pointing in the desired direction. Remove weak interior branches all the way back to the trunk.

Inevitably, after a number of years, a vigorous camellia may simply become too large to handle unless you are prepared to keep it in a very large tub. Some of the options available to confront such an outcome are, in the order of increasing dif-

- 1. Buy plants that are listed as being slow, compact growers or moderate growers. Avoid the vigorous cultivars (some of them are so desirable, however, that the trouble to keep them in pots will not be the ruling factor).
- 2. If you can afford it, start with a new plant. As for the one that has outgrown its welcome, if you live where camellias are grown outdoors, plant the veteran in your garden, give it to someone who does live in camellia country or donate it to a college or arboretum. Continued

Selected Cultivars and Source List



Camellia 'Alba Plena'.

Each of the following dozen varieties is a classic of beauty and performance:

'Adolphe Audusson': Deep red, semidouble. Upright compact growth. Midseason.

'Alba Plena': White, formal double, Medium bushy growth. Early to midseason.

'Betty Sheffield Supreme': White with rose-red picotee edge, semidouble to loose peony form, stylish twists and waves. Medium compact growth. Midseason.

'Daikagura': Rose-red splotched white, peony form. Slow compact growth. Early to late.

'Debutante': Light pink, full peony, very stylish. Vigorous upright growth. Early to midseason.

'Elegans' (Chandler) (Variegated): Rosepink mottled white, anemone form (large, flat guard petals surrounding a large pompon of petaloids). Medium spreading growth. Early to midseason.

'Hawaii': Light pink, full peony form with serrated petal edges, like a giant carnation. Medium spreading growth. Midseason.

'Kickoff': Light pink, striped and splattered rose-red, loose to full peony form. Vigorous upright growth. Early to late.

'Paeoniaeflora': Creamy white, peony form. Bushy compact growth. Midseason.

'Sawada's Dream': White in center, shading to soft, flesh pink in outer petals. Formal double. Medium bushy growth. Early to midseason.

'Tomorrow's Dawn': Light-pink edged white, irregular semidouble to loose peony form. Vigorous upright growth. Early to midseason.

'Ville de Nantes': Brilliant red, blotched and marbled white, saw-tooth edges. Semidouble with lots of twists. Slow bushy growth. Midseason.

(EARLY—mid-September to November; MIDSEASON-December to February; LATE-March to April.)

These cultivars and others may be obtained from one or more of the following mail-order sources:

Belle Fontaine Nursery, Rt. 3, Box 546, Theodore, Alabama 36582

Mrs. R. C. Welsh (rooted cuttings), Route 3, Box 181, Madison, Florida 32340

Nuccio's Nurseries, P. O. Box H, 3555 Chaney Trail, Altadena, California

Orinda Nursery, Bridgeville, Delaware

Shackelford Nursery, 530 Flint Avenue, Albany, Georgia 31701 Tammia Nursery, P. O. Box 157,

Slidell, Louisiana 70459

Ray Gentry's Leavell Woods Nursery, P.O. Box 6626, Jackson, MS 39212

You won't believe the difference



A product of USDA research. AquaStor is a new soil additive that dramatically increases water holding capacity. It helps plants develop faster and grow hardier, with less frequent watering.

Protects gardens in hot, dry weather

With AquaStor, flowering plants develop more blossoms. It helps produce greater vegetable yields in less time. All with up to 50% less water.

A sure start for trees and shrubs

AquaStor helps establish plants. It virtually eliminates transplant shock and encourages root development.

Water houseplants once a month

This remarkable powder absorbs hundreds of times its weight in water, forming swollen gel particles. These actual "pieces of water" provide available moisture throughout the soil. Plants draw water only as needed. Smaller houseplants may require water every two weeks.

The 4oz. package of fast absorbing AquaStor 450 is enough for ten average houseplants. For outdoors order extra absorbing AquaStor 900. One 8 oz. package does 30 ten foot rows, 200 sq. feet of garden, or 12 average trees or shrubs. AquaStor will gradually biodegrade in about two years

We guarantee results or your money back!

Absorbent Industries Inc. 611 E. Jefferson St. Morton, II 61550			
Name			
Address			
City	State Zip		
□MC □VISA #			
Interbank#	Exp. Date		
AquaStor 450	AquaStor 900		
4 oz.	8 oz.		
\$4.95 ppd.	\$7.95 ppd.		
Three for	Three for		
\$12.95 ppd	. \$19.95 ppd.		
Credit card or money order	rs shipped within 48 hrs.		

Check orders, allow 2-4 weeks for delivery

- 3. Retain the older plant in the same container by removing it from the container, washing away the old soil from the outer root ball, cutting the roots one inch on one or two sides of the root ball, repotting the plant using fresh potting mix and pruning the branches to compensate for the loss of roots. Do this work in February.
- 4. Start new plants by propagating. Air layering your favorite branch is your best bet. If you are enterprising and patient and have a propagating setup that ensures bottom heat and high humidity at all hours of the day, cuttings may be rooted in a bed of sand or a combination of sand and peat moss, shaded from the direct rays of the sun. Take semi-hard cuttings of current growth when branches have partially turned brown and snap or break when bent between the fingers. Make a slanting cut,

Camellias are slow-growing by nature and must not be forced. Overfeeding can kill them. Avoid chemical fertilizers, especially those recommended for acidloving plants, which camellias are.

taking four leaves but removing the lower two, one-eighth of an inch from the stem. Apply a rooting hormone to the end of the cutting before inserting it into the rooting medium. Take many more cuttings than you think you will need to hedge against failure. Be prepared to lavish care on these baby plants the first few years while they grow slowly in strength and vigor. You are not likely to run into problems if you start with a healthy, young plant, pot it properly and maintain it properly. Bud drop sometimes occurs when a plant is allowed to go dry, is over-watered, is not provided with sufficient light and humidity or there is a sudden change of temperature. Most nurseries I have dealt with ship clean, healthy plants. It is wise, however, to inspect each plant carefully upon arrival. In the rare case of a plant with scale on it, scrape every one of them off carefully and watch such plants throughout the first year, until they are perfectly clean.

Do not judge a camellia blossom until it has been open several days. It sometimes takes that long for its petals to assume their typical posture. Avoid nudging or poking the petals. They are fleshy and tend to brown where their surface has been bruised.

More about Camellias

Camellias have been around for thousands of years. Camellia sinensis may have been "in use" as early as 2737-2705 B.C. when tea was said to have been first used as a beverage. The genus was not named Camellia until May, 1753 when the noted Swedish botanist Carolus Linnaeus named it in posthumous honor of Father George Joseph Kamel, a Moravian priest and botanist who probably had never even seen a camellia himself.

The first known Camellia japonica to be brought into America, that is, the species that flowers in the winter and spring and is universally loved as a garden and greenhouse plant, was imported to Hoboken, New Jersey in 1797 or 1798 by nurseryman John Stevens. In 1800 he brought in a double white cultivar named 'Alba Plena'. This lovely, formal white flower is grown extensively in gardens throughout the camellia growing area of our country today.

Camellias survived in the cooler climate of the Northeast because they were grown in "stove houses." Surprisingly, it was some years before they found favor in the South. The late Ralph Peer, a former President of the American Camellia Society, wrote, "It was probably in the 1830's that the wonderful camellia col-

lections of Magnolia Gardens and Middleton Place, in the Charleston area, were first planted. Both of these Gardens have become internationally famous and contain many camellia plants more than 100 years old."

There are now some 190 named camellia species and more than 3,500 named cultivars for growers to choose from. Their flowers range from simple, five-petaled single forms to the very complex and beautiful formal doubles, the form that many people equate with camellias. Other amateur and professional camellia enthusiasts in this country are working toward developing good fragrant camellias, more cold-hardy camellias and even more heat-hardy camellias. The once elusive yellow camellia is now a reality. The future for the camellia looks brighter today than it has for several decades.

Although most of the camellias grown in this country are now grown out of doors, there are many areas of the North where it is possible to grow camellias only in a greenhouse or enclosed structure. Many people have believed that camellias, like other exotics, require high temperatures in a greenhouse. This is not so. They thrive and bloom beautifully in a greenhouse maintained at about 35-38°

F (3-4° C) with daylight temperatures sometimes rising to 70° F (21° C) or more due to the solar energy. The culture of camellias in a greenhouse or other enclosed structure is very similar to that of container-grown camellias, or indeed, those grown in the ground.

In this greenhouse environment many successful growers of camellias also raise bougainvilleas, cymbidium orchids, oranges, lemons, grapefruits, freesias, most of the various bulbs after they have been in cold storage for a few weeks, bird of paradise (*Strelitzia reginae*), night-blooming cereus, geraniums, ardisias, century plants, ferns, azaleas and rhododendrons.

More information about camellias and their cultivation is available from the American Camellia Society. This Society is a worldwide scientific, horticultural and hobby organization of more than 5,000 members in 44 states and 22 foreign countries. Membership brings four issues of the Journal and a Yearbook annually, plus a culture booklet for new members. For information, write the American Camellia Society, P. O. Box 1217, Fort Valley, GA 31030. — Milton H. Brown, Executive Secretary, American Camellia Society 6

HOYAS CONT'D

Continued from page 28

As exotic plants living beneath dense tropical cover, hovas have adapted themselves to seek out the sun's light. With few exceptions, this is done by clinging to and climbing up and around a host tree. Curiously, all hoyas are said to climb in a counter-clockwise direction regardless of their native hemisphere.

Small, aerial roots, which grab and cling to the tree, sprout from the stems. Whenever these adventitious roots contact a limb crotch or natural basket containing loose bark or decayed material, they grow there permanently absorbing whatever moisture the tree provides. Once rooted and on the tree, they are considered semi-epiphytes.

H. macgillivrayi, a species from Australia, is one of the exceptions to this trait. Occasionally suffering the dying off of its terrestrial roots, it continues to live, nourished exclusively by its adventitious roots. In this instance it displays more of the character of a true epiphyte such as a bromeliad or orchid.

Other climbers include H. diversifolia, H. carnosa and the peculiar Javan H. macrophylla. The leaves of this plant are so deeply veined they actually seem quilted, and it is one of the few hovas whose spurs split into two independent ones. H. macrophylla has an umbel that is also atypical because its blooms flower sequentially in a circular pattern rather than in the more common simultaneous fashion.

A few species, such as H. multiflora, grow in a more bush-like manner. This delicate yet shrubby plant has one of the most beautiful flowers in the genus. The brilliantly white and yellow flowers recurve, resembling tiny rockets. An umbel

of 50 to 100 blossoms is an imposing and spectacular sight.

Native to Australia, H. keysii is covered almost entirely with fine, downy hair. Only its smooth white and pink flowers are without pubescence. When H. keysii is moved from its native, arid climate to the humid environment of a greenhouse, a remarkable change takes place and it becomes a vigorous climber.

Pendulous H. engleriana exemplifies yet another way in which hovas grow. Amid its dangling vines, the engleriana's umbels seem to float almost mysteriously. Each flower is a shimmering white, centrally highlighted by an elegant pink corona edged in crimson. H. engleriana is further marked by an umbel of exactly four blossoms.

With its white and deep-pink flowers, H. bella is as beautiful as its name implies. This species has two unique traits: spurs that drop each season and a distinctive leaf arrangement. The new leaf growths on the ends of each draping vine would ordinarily suffer from a lack of light due to the overhanging upper leaves. To compensate, the leaf stems axially rotate and alternately bend almost 90 degrees. The result is two neatly aligned, parallel rows of leaves.

Indigenous to the Himalayas, the flowers of H. linearis are imbued with the sweet scent of lemons. Its crisp, snowflake-white blooms are subtly accented by a faintly pink corona. As with all pendulous varieties, the initial growth is always upwards, but, because of its weight, stems finally pour over the pot, cascading to the ground.

All hoyas, with their charm, mystery and exotic beauty, are a fascinating adventure into rich, tropical jungles, but best of all they are as close as your local greenhouse.

RELAX, ENJOY LIFE!



Beautifully Designed . Permanent Quality Solar Efficient Sensibly Priced

Write or call for free Color Brochure and "Practical Guide for Greenhouse Selection 205/432-7529

Gothic F reenhouses

P. O. BOX 1584, DEPT. ah

MOBILE, ALABAMA 36633

Membership in the Society Makes a Wonderful Christmas Gift. Consider the gardeners on your holiday list and use the handy order form in this issue.

Send me Burpee's <u>free</u> 1982 seed catalog!

It's packed with over 400 vegetables and 650 flowers—including new varieties and Burpee exclusives! Plus fruits, shrubs, garden aids, and more! Send for vours now.



W. Atlee Burpee Co. 10-22 Burpee Building in .

Warminster, PA 18974 or Clinton, IA 52732 or P.O. Box 748, Riverside, CA 92502

Name	(Please print)
City	
	Zip
(If you ordered fr will be sent to ve	om Burpee in 1981, your new Catalog ou automatically.)

The Hoya Society and Sources

The recently formed Hoya Society International is an excellent source for additional information, offering its members varied articles, correspondence, research reports and quarterly bulletins. Write to Christine M. Burton, #D-9 1445 Monroe Dr., NE, Atlanta, GA 30324 for membership information.

Sunnybrook Farms Nursery, 9448 Mayfield Rd., Chesterland, OH 44026 Silverman's Hoyas, 35 Stuart St., Lynbrook, NY 11563 (list, \$.50) Martz Bromeliads, 10782 Citrus Dr., Moor Park, CA 93021 Loyce's Flowers, Rt. 2, Box 11, Granbury, TX (list, \$.50) Logee's Greenhouses, 55 North St., Danielson, CT (color catalog, \$2) Green Plant Research, P.O. Box 735, Kaaawa, HI 96730 The Glass House Works, 10 Church St., Stuart, OH 45778 Chula Orchids, 230 Chula Vista St., Chula Vista, CA 92019 0

Continued from page 23

whereby arboreta and nurseries can pool their resources and distribute unusual specimens. She carries out winter propagation of the conifers, when due to dormancy they are most amenable to this process. Then there is the inevitable grounds maintenance, which curators must now perform due to funding cuts. "I remember that a visitor from Kew was amazed that our curators actually did physical work, rather than just administrate," she says.

The cultural requirements of dwarf conifers are few. Regular fertilization is not necessary, as this encourages rank growth that destroys the dwarfing effect. The most constant demand is for maintenance pruning. "When these plants were donated, no one had any idea how big they would grow," says Frost. "After 17 years, some of the dwarves turned out not to be so dwarf. Some plants reverted to normal size and had to be removed." Foliar revisions are a major headache and must be pruned out promptly, for reverted foliage is much more vigorous than its dwarf counterpart and would soon dominate the specimen.

Insect infestations are rare, but when long periods of hot, dry weather set in, spider mites can be a problem on junipers and spruces. Mites, along with bagworms, are treated with Orthene. Dormant oil in March inhibits scale. Preemergent weed control is handled with Treflan and postemergent control with Round-Up. The planting is also mulched with crushed blue stone and a layer of black plastic to conserve moisture and retard weed growth.

But enough of culture and insects—let us consider the obvious beauty and wonder of the exhibit. Superbly designed by John Jennings, the Collection successfully blends together, amid simulated rock outcroppings, horticultural specimens of widely disparate appearances. To walk slowly among the plants is to experience the colors, explore the range of shapes and sizes, revel in the differing textures. One feels challenged and calmed at the same time.

Prostrate junipers exemplify this impression. The glaucous ascending spikes of *Juniperus horizontalis* 'Admirabilis', resembling a miniature forest, contrast with the feathery plumes of *Juniperus horizontalis* 'Douglasii'. These two cultivars are very distinct from the fine, rapier-pointed foliage of *Juniperus chinensis* 'Echiniformis'—"the one that hurts to prune"—or the bright-green tones of *Juniperus conferta* 'Emerald Sea', with its



RIGHT: The Collection, shown here balled and burlaped, was moved from Gotelli's estate in New Jersey to the National Arboretum in 1962. ABOVE: Sue Frost, curator of the Collection.



Pendula'; and the short, stubby growth of *Acer palmatum* 'Shishigashira', which naturally resembles the meticulously trained habit of an ancient bonsai.

The Gotelli Collection provides a sanctuary for some truly rare plants. One of them, Cedrus deodara, 'Pygmaea', was willed to Mr. Gotelli from a West Coast donor. Gotelli sent cuttings to Hillier's nursery in England for propagation, and it is fortunate that he did, for the original plant subsequently died in transport. A rooted cutting now survives as part of the Gotelli exhibit. Another singular specimen, Abies chensiensis, came to the Arboretum through the auspices of the USDA Experimental Station in Glenn Dale, Maryland. One's first impression of this tree is that it is, in Sue Frost's words, "totally plastic." This is because the tree sports

metallic, blue berries as large as those of any *Vaccinium*. One cannot help but imagine other landscape uses for these plants yet still admire the skill by which they are here displayed.

As the size of the junipers attests, the Gotelli Dwarf Conifer Collection contains much more than dwarf conifers. Interspersed among the original plants are specimens of other genera, installed by the Arboretum to add contrast and interest and to extend the textural range. Thus, examples of dwarf Chaenomeles, Spiraea, Hypericum, Cotoneaster and Ilex are to be found growing with the conifers. In addition, Gottelli donated many large conifers and Japanese maples. One can therefore observe the startling striped needles of Pinus wallichiana 'Zebrina'; the sundipped branches of Cedrus deodara 'Aurea

extremely heavy, stiff needles, the upper surfaces of which are a very glossy dark green, while bright, white stomatic lines span the needles' undersides. As a result, "On a sunny day, the tree reflects so much light it's almost impossible to see," says Frost

Visitors to the Collection are naturally interested in where they can obtain dwarf evergreens for planting in their home landscapes. Fortunately, the Collection contains many plants—for example, *Juniperus horizontalis* 'Wiltonii' (blue rug juniper) and *Chamaecyparis obtusa* 'Nana Lutea' (golden hinoki false cypress)—that are

widely available in local nurseries. Moreover, the Arboretum recently set aside a special section adjacent to the Collection devoted entirely to locally available dwarf conifers.

To Sue Frost the exhibit remains a constant challenge. A future project is to replace group labeling with individual labels to facilitate easier plant identification. Her immediate concern, however, is the reduction of overcrowding caused by specimens growing beyond expected limits. This, she says, "is a little like painting the Golden Gate Bridge. As soon as you finish on one end, you start again on the other."

Dwarf Conifers in Your Own Garden

Other than prostrate junipers and mugo pines, relatively few dwarf evergreens are found in American home gardens. This is indeed unfortunate, because dwarf evergreens seem to satisfy the basic need of every weekend gardener, namely, "What can I plant that grows to only the height I want and then stops?"

Actually, no dwarf evergreen ever stops growing (unless, of course, it dies). It just grows so slowly that the increase in size is barely noticeable. This attribute frees the gardener from the nasty, arduous task of trimming the plant for two minutes every month and allows him to devote that time to more meaningful endeavors, such as studying astrology or polishing the hot tub.

Because dwarf evergreens come in such a wide assortment of shapes, sizes and colors, they can be used in a variety of landscaping situations: foundation plantings, rock gardens and edging along a bed or walk. But, in my opinion, the best way to use dwarf evergreens is on a raised berm. The very shape of the berm —ascending to rounded peaks, undulating into valleys —lends interest. Moreover, because the berm rises away from the observer, plants situated behind others of equal or slightly greater size can still be completely viewed.

Since the berm is established as a speciality garden for displaying dwarf evergreens, it allows one to incorporate much more diversity into the planting than would otherwise be considered tasteful. One can, for instance, include such colorful specimens as globe blue spruce (*Picea pungens* 'Globosa'), gold threadbranch cypress (*Chamaecyparis pisifera* 'Filifera Aurea'), and the burnt orange Rheingold arborvitae (*Thuja occidentalis* 'Rheingold') and, as long as they are separated by a few more naturally colored shrubs, no one is likely to scream at you too much.

Of course, there is no reason why the berm has to display just dwarf evergreens—for additional interest, you can include shrubs that are either not dwarf or not evergreen. A dwarf crape myrtle (Lagerstroemia indica 'Petite') will enrich the garden with its crinkled, lace-like blooms in late summer, a time when such flowers are scarce. The tall, slender skyrocket juniper (Juniperus virginiana 'Skyrocket') will add height to the garden and provide an attractive backdrop for lower-growing plants.

Most of the dwarf evergreens and other plants mentioned are available in retail nurseries. Mail-order nurseries also carry these plants, and a brief source list of such firms follows.

Source List

Alpenglow Gardens, 13328 King George Highway, Surrey, British Columbia, Canada V3T 2T6

Hortica Gardens, P.O. Box 308, Placerville, California 95667 Oliver Nurseries, 1159 Bronson Road, Fairfield, Connecticut 06430 Rice Creek Gardens, 1315 66th Avenue, N.E., Minneapolis, Minnesota 55432 White Flower Farm, Litchfield, Connecticut 06759.



Beautify Your Home...

Perennials . Wildflowers

Bulbs • Selected Woody Plants

State _____ Zip ____

...or office all year long with our attractive, color-illustrated Endangered Plant Calendar. This posterstyle calendar features illustrations by botanical illustrator Mary Rankin of some of America's rarest and most unusual plant life. A wonderful and useful Christmas present!

- □ Please send me___copies of the Endangered Plant Calendar at \$5.00 each. (No billing.)
- ☐ Please send me more information about NRDC's Plant Conservation project!

Send calendar(s) to:

Name:_____

Address:_____

City:_____

Mail Coupon and check to: Calendar Natural Resources Defense Council 122 West 42nd Street, New York, N.Y. 10168

State: Zip:

FLOWERING TREES

lowering trees are a major feature of gardens in the Pacific Northwest. In the moderate climate west of the Cascade Mountains, a wide range of ornamentals, including southern plants such as Magnolia grandiflora, are grown. East of the Cascades, the winter temperatures regularly drop to 0° F or lower and the rainfall is light, so the range of plants grown is more restricted.

At Oregon State University's North Willamette Experiment Station, a Landscape Tree Evaluation Program has been in progress since 1965. The objective has been to evaluate the performance of landscape trees in the following categories: growth in height and width, time of foliation, flowering, fruiting and fall color. The trees are also evaluated for problems with cold, disease, insects or wind. Performance for up to 10 years is recorded, then most trees are removed to make room for new selections.

When possible, several cultivars and/or varieties of a single genus such as *Cercis*, *Cornus* or *Magnolia* are planted at the same time so that comparisons can be made. As an example, 12 cultivars of *Cornus florida* have been planted, including 'Springtime', which appeared to me to be the best white-flowered cultivar at the U.S. National Arboretum in Washington, D.C. At the experiment station, however, 'Cloud Nine' has grown better and flowered more heavily. Regional evaluation is thus an important means of ensuring that only the best selections are brought to public attention.

Testing at the station also takes into account plant availability, which can be a problem due to a lack of supply of promising trees and and over-supply of unsuitable cultivars. Plants not available in at least some of the garden centers of the Pacific Northwest will not be mentioned in this account of the station's findings. Two plants that are widely available but cannot be recommended because of problems are Crataegus laevigata 'Paul's Scarlet' and Magnolia grandiflora 'Majestic Beauty'. 'Paul's Scarlet' is defoliated by a leaf spot disease each August unless heavily sprayed. Limb breakage by strong winds limits the usefulness of 'Majestic Beauty'. In wind sheltered areas, this attractive, large-

Average Height and Width in Feet of Flowering Trees After 5 and 10 Years at the North Willamette Experiment Station

	Average Height in Feet			Average Spread in Feet		
Scientific Name	At Planting	At 5 Years	At 10 Years	At Planting	At 5 Years	At 10 Years
Aesculus X carnea 'Brotti'	5.6	8.8	18.0	2.1	6.8	20.0
Albizia julibrissin	5.9	11.8	17.6	0.0	16.2	25.5
Catalpa bignonioides	1.7	8.2	21.7	0.4	6.0	16.7
Cornus florida 'Cherokee Chief'	3.2	7.7	11.8	1.0	4.2	8.6
C. f. 'Cloud Nine'	2.7	8.1	12.5	1.5	5.5	9.7
C. f. 'Rainbow'	4.0	5.9	12.6	1.7	4.5	12.9
C. f. 'Rubra'	3.9	8.6	14.6	2.0	6.7	12.5
C. f. 'Welchii'	2.5	6.0	10.7	2.1	4.5	7.0
C. kousa var. chinensis	5.3	11.0	15.9	2.3	5.4	10.1
C. nuttallii 'Colrigo Giant'	1.1	10.7	17.3	0.1	5.7	8.1
C. n. 'Goldspot'	5.1	10.3	18.1	2.1	6.5	12.3
Davidia involucrata	2.2	9.2	17.3	1.1	6.1	11.6
Koelreuteria paniculata	2.2	8.9	17.3	1.7	9.0	19.8
Laburnum X wateri 'Yossi'	9.3	14.2	20.9	1.8	10.5	14.0
Magnolia X loebnerii 'Merrill'	1.7	8.8	17.6	0.3	5.7	8.5
M. soulangiana	2.3	6.6	12.5	1.3	4.8	10.7
M. stellata	2.8	5.9	12.0	1.5	4.8	8.0
Oxydendrum arboreum	4.0	6.9	10.9	1.8	4.2	7.4
Prunus serrulata 'Amanogawa'	6.9	14.1	20.6	0.4	3.4	6.2
P. s. 'Kwanzan'	3.3	16.5	28.8	0.3	8.2	20.1
Pyrus calleryana 'Bradford'	3.2	19.6	29.7	0.3	8.8	22.1
Stewartia pseudocamellia	3.5	9.8	15.7	1.8	4.9	9.6
Syringa amurensis japonica	3.4	9.2	16.8	0.6	4.6	9.2


leaved cultivar could be satisfactory.


The average height and width of selected trees in the trial at planting, after five years, and after 10 years, are shown in Table 1. These measurements were made on trees growing in fertile, well drained soil that received summer irrigation. There was no competition from grass or other plants, so the sizes reported may be larger than those growing under less favorable conditions, but the relative growth rate should hold quite well for the area. These trees and some others that grow well in the Pacific Northwest will be discussed individually and should be considered by gardeners in the area. The table will be helpful in choosing a tree of appropriate size for your garden .


Trees blooming before the end of March are favorites since they signal the end of the dull, cloudy winter. Blooms range in size from the 10- to 15-inch pink flowers of Magnolia campbellii subsp. mollicomata to the tiny, individual yellow flowers

of the Cornelian cherry, Cornus officinalis. M. campbellii subsp. mollicomata, which is available from specialist growers, can grow to 60 feet or taller, but there are other early flowering magnolias of more modest size for small properties. M. X loebneri 'Merrill' has white flowers larger than those of the bushy star magnolia (M. stellata) and quickly becomes a small tree. Cultivars with white to dark purplish-red flowers are available in the saucer magnolia, M. X soulangiana, which grows to 25 feet with an even wider spread.

Other early blooming trees include the flowering plums and the Bradford pear. The purple-leaved plums, *Prunus cerasifera* 'Blireiana' and 'Thundercloud', are great favorites with their pink and lightpink to white flowers. When the plums are in leaf, the root system is sometimes inadequate to hold the dense round head upright during a strong wind if the soil is soaked. *Pyrus calleryana* 'Bradford' is still relatively rare in the area but is worth













500

Slow and easy and barefoot.
On the beaches of Martinique, Bimini,
Tortola. In the native ports of Antiqua,
Nelson's Harbor and Dominique.
On the decks of a beautiful sailing
schooner full of great grub and grog.
In the crystal clear waters
of the Caribbean.
Under the warmth of the tropical sun.
Slow and easy and adventurous.
Discovering forgotten beaches and caves.
Standing the midnight watch under
a thousand stars. Taking the wheel
and sailing a 190 foot schooner under
billowing white sail.



it

Exploring an underwater world teeming with colorful and exotic life. Dancing to the throb of native steel drums 'til the wee hours of morning. Single, married or family folk, we'll fill your life with a lifetime of memories. Windjammer. The hottest way to cool it.

Six days and nights of solid adventure from only \$425 with liberal discount to firemen and groups.

Windjammer Barefoot Cruive

Cruiver 🏥

Post Office Box 120, Miami Beach, Fla. 33139. Reservations toll free 1-800-327-2600.

Cap'n Mike Windjammer 'Barefoot' Cruises P.O. Box 120, Dept. Miami Beach, Florida 33139

Help me put out my fire. I want to cool it in the Caribbean for 6 days and nights from \$425.

Send me your free, full color 'Great Adventure' booklet.

City/State/Zip____

Phone__

growing for its early white flowers and rapid growth, even if fall color doesn't usually develop.

From the beginning to the end of the blooming season, dogwoods make an important contribution to the floral beauty of the Pacific Northwest. Before the official end of winter, the Cornelian cherry blooms with its clusters of tiny yellow flowers, followed by three-quarter-inch red fruit that can be made into preserves.

The Pacific Northwest's contribution to the list of flowering trees is the Pacific dogwood, C. nuttallii, which is the giant of the clan. It grows to 70 feet with larger leaves and flowers than other dogwoods. Blooming in April, it has more showy bracts (6 vs. 4) than the flowering dogwood, C. florida, or the kousa dogwood, C. kousa. Available cultivars are 'Colrigo Giant', a very vigorous cultivar with six-inch flowers, and 'Goldspot', whose leaves are flecked with yellow. 'Goldspot' consistently blooms in the spring and fall. Recently, anthracnose has caused defoliation and stem dieback during wet springs in the Puget Sound area.

More adaptable to garden conditions is the eastern U. S. native, C. florida, which slowly grows into a 30- to 40-foot tree. Fall color is a feature of most selections in addition to the flowers in late April and May. 'Cherokee Chief' has dark-red flowers but generally C. florida 'Rubra' forms are darker in the cool spring temperatures of the Pacific Northwest than in the warmer temperatures of the East. 'Cloud Nine' has profuse white flowers even on young plants. Grown for their variegated foliage rather than their white flowers are 'Rainbow', with yellow and green leaves, and 'Welchii', with white, pink and green leaves. Extending the blooming season into June is the kousa dogwood, whose starlike white flowers are followed by rosy-red fruit with an edible pulp.

April and May are the peak blooming months for flowering trees as well as for flowering shrubs. Of the many genera blooming at that time, flowering cherries are probably the most popular trees. Masses of white or pink flowers cover the small to medium sized plants, and generally there are no fruits to litter the ground. Brightorange and red fall color is another asset. Some of the better cultivars are *Prunus serrulata* 'Amanogawa' with columnar habit and light-pink flowers, 'Kwanzan' with an inverted cone shape and large, double pink flowers, and 'Shirotae' (Mt.

The Pacific Northwest's contribution to the dogwood clan is the Pacific dogwood, Cornus nuttallii, the giant of the group.

Fuji) with strong horizontal branching and semidouble white flowers. *P. subhirtella* 'Autumnalis' has a rounded form and opens its double white to pinkish flowers in the fall and often again in January and February.

Flowering crab apples haven't been as popular in the Pacific Northwest as they have been in other parts of the United States, possibly because of poor appearance caused by apple scab. While there are many new cultivars grown in wholesale nurseries in the area, those most readily available at retail are older cultivars that have shown some scab resistance. The carmine crab apple, Malus X atrosanguinea, has fragrant, rose-pink flowers and yellow fruit on a small to medium sized, broad tree. 'Dolgo', one of its cultivars, becomes a 40foot tree with profuse white flowers and edible red, 11/2-inch fruit. The showy crab apple, M. floribunda, is interesting for its contrast of red buds and white flowers and for yellow and red fruit on a small tree.

There are a number of other interesting flowering trees also blooming in April and May that make good additions to the landscape, however, none of these has good fall color. The red horse chestnut, Aesculus X carnea, has pink to red upright flower trusses borne on a coarse leaved, coarse branched tree that attains a height of 40 feet with a 30-foot spread. Refined is a good adjective for the 30-foot-tall Japanese snowbell, Styrax japonicus, whose faintly fragrant, three-quarter-inch white bells hang below the branches, while the three-inch leaves angle up giving a green and white tiered effect. Also white flowered is the dove tree, Davidia involucrata, a 35-foot tree whose large, white bracts look like white doves among the green leaves. Most dove trees are raised from seed and may take 10 years to bloom. Long chains of bright-yellow, pea type flowers hang from the narrow crown of the goldenchain tree, Laburnum X watereri 'Vossi'. The colorful flowers are the one reason for growing this 30-foot tree.

Summer blooming trees are few but choice. The Japanese tree lilac, Syringa reticulata, tends to develop multiple stems

but can be grown with a single stem forming a 30-foot tree. Large white flower clusters which appear in June smell like privet. Cherry-like bark adds winter interest. Japanese stewartia, Stewartia pseudocamellia, is a triple interest tree: three-inch flowers in late June and July, good fall color and exfoliating bark all add to its appeal. Stewartia will take many years to reach its listed 60-foot height. Growing quickly into a 30-50 foot tree is the southern catalpa, Catalpa bignonioides, whose large, broad leaves are a perfect foil for the upright spikes of two-inch white flowers which appear in July.

Continuing the bloom period into late July and August are three colorful trees. Sourwood, Oxydendrum arboreum, has drooping clusters of white flowers followed by light-green seed capsules contrasting with the brilliant red fall color. This slow growing, 30- to 40-foot tree needs the same conditions as a rhododendron. The golden-rain tree, Koelreuteria paniculata, is a wide spreading, 30- to 35-foot tree with 14-inch upright clusters of small vellow flowers. The inflated seed capsules are good for flower arranging. Pink powder puff blossoms that open from July to September is a winning characteristic of the silk tree, Albizia julibrissin. This fast growing tree reaches 35 feet and spreads its fine foliage even farther. Unfortunately, like other fast growing trees, it is subject to wind breakage and wood rot.

Most of the trees mentioned in this article are available in better garden centers in USDA Zones 5-8 of the Pacific Northwest. An exception is Magnolia campbellii subsp. mollicomata, which is available from magnolia specialists in Zones 8 and 9. All of the trees mentioned will grow on both sides of the Cascade Mountains except two magnolias (M. campbellii subsp. mollicomata and M. grandiflora), Cornus nuttallii and Albizia julibrissin.

The following mail-order firms supply most of the cultivars listed:

Source list

Gossler Farms, 1200 Weaver Road, Springfield, OR 97477. Columbia and Okanogan Nursery, Box 116, Wenatchee, WA 98801. Wayside Gardens, Hodges, SC 29695. W. Atlee Burpee Company, 300 Park Avenue, Warminster, PA 18991.

-Dr. Robert L. Ticknor

Dr. Robert L. Ticknor is a Professor of Horticulture at Oregon State University.

AHS REMINDS YOU OF IMPORTANT MEMBERSHIP BENEFITS:

GEICO PREFERRED PROGRAMS FOR LOW-COST AUTO AND HOMEOWNERS INSURANCE.

The coupon below is special. Because the Society has arranged to have GEICO PREFERRED programs available to you, you can use the coupon to request a free rate quotation from GEICO. If you qualify, you may save money on auto and home insurance. As a Society member, you are entitled to extra consideration for advantages like these:

LOW RATES FOR QUALIFIED DRIVERS.

GEICO PREFERRED insures those members of preferred groups—like AHS—whose driving records are better than average. Better drivers cost GEICO less. And these savings result in low rates.

GUARANTEED ONE-YEAR RATE ON YOUR AUTO POLICY AS WRITTEN.

Many auto insurance companies now offer only 6-month auto policies. But as long as you don't change the conditions of your policy, GEICO PREFERRED rates are guaranteed to remain the same for a full year—so you don't risk having your rate increased after just 6 months.

LOW-COST HOME INSURANCE, TOO.

Just check the appropriate box at the bottom of the coupon, and you will also receive free information on

low-cost insurance for homeowners, renters and owners of condominiums. Your application will receive special consideration.

YOU CAN CUSTOMIZE YOUR OWN COVERAGE.

The coverages GEICO offers vary by state, but you have many options in putting together your car and home insurance packages, both in the amounts and kinds of protection. You also get a wide choice of convenient payment plans. GEICO auto insurance is not available in New Jersey and Massachusetts. Homeowner insurance is not available in New Jersey and Mississippi.

YOU GET GEICO PREFERRED TREATMENT.

All Society member inquiries receive prompt, preferential service by a GEICO PREFERRED Insurance Counselor.

FOR FREE RATE QUOTATION CALL COLLECT (301) 986-3344

Your AHS membership entitles you to special consideration for low-cost auto and home insurance. Good drivers, find out how much you may save. For free rate quotation, call (301) 986-3344 collect. Or mail this coupon. No obligation. No salesman will call.

THIS RATE REQUEST FORM IS BROUGHT TO YOU BY AHS FOR YOUR BENEFIT. Send to: GEICO PREFERRED, GEICO Plaza, Washington, D.C. 20076. If student away at school, how many miles to school? miles. CAR 2 CAR 3 Apt. = ___ Address Year & Make State Zip____ City___ _ = Yrs.__ Employer Model (Nova, Granada, etc.) Govt. or Military Grade Have you previously been insured with GEICO? ☐ Yes ☐ No Body type: 2/4 dr. sdn, Location of car if different from address above: hardtop, sta. wag Car = 1: City_____ Car = 2: City___ State No. of cylinders Car = 3: City____ Est. Annual Name of current insurance co.___ Month/Year Current Policy Expires_ Mileage Accidents Violations License Days per week Driver % of Use of Cars 5 Years 3 Years Sion Yes No driven to work Training Yrs. List all or F Marital or parking area Relation Age Status Occupation lic. Yes No drivers One way driving SELF distance Is car used in business (except to/from job)? *For accidents, violations, or license suspension, give dates and complete details, including cost of damages, on a separate sheet. 718 Check for Information on ☐ Homeowners/Renters/Condominium Insurance. (Not available in Mississippi)

CARDENER'S ARKETPLACE

CLASSIFIED AD RATES: 50¢ per word; \$10.00 minimum per insertion. 10% discount for three consecutive insertions using same copy. Copy must be received two months prior to publication date. Send orders to the attention of Cindy Weakland, American Horticultural Society, Mount Vernon, Virginia 22121. Or call (703) 768-5700.

AUDUBON ™FEEDER

Special offer for large capacity squirrel-proof bird feeder complete with post direct from manufacturer. CLARKE PRODUCTS CO. INC., Box 391, West Hartford, CT 06107 (203) 236-3378.

BONSAI

BONSAI—Indoor and Outdoor plants, Books, Imported Pots. Catalog "AH" \$1.00 Refundable. THE BONSAI FARM, 13827 Hwy. 87 South, Adkins, TX 78101 (Near San Antonio).

BONSAI TREES

Grower and Importer of Quality Bonsai. Send 50¢ for catalog. BRUSSEL'S BONSAI NURS-ERY, 305 Colonial Rd., Memphis, TN 38117.

BOOK SEARCH SERVICE

Send your list of wanted gardening books or general titles to me. (Out of print, antiquarian, second hand.) I'll try to locate them. No obligation. Edward F. Smiley, Bookseller, RFD 5, 43 Liberty Hill Rd., Bedford, NH 03102.

BOOKS

All-color TROPICA enlarged 2nd Edition, 7,000 photos, \$115.00. Pictorial Cyclopedia EXOTICA, 12,000 photos, \$78.00. EXOTIC PLANT MANUAL, 4,200 photos, \$37.50. EXOTIC HOUSE PLANTS, 1,200 photos, \$8.95. Shipped prepaid if check with order. Circulars gladly sent. ROEHRS, Box 125, E. Rutherford, NI 07073.

48-PAGE ILLUSTRATED CATALOG. 400 books for indoor, outdoor, hydroponic and greenhouse gardening. 25¢. CAPABILITY'S, Box 114A12, Deer Park, WI 54007.

Secondhand and rare books on botany and gardening. Free catalogues issued quarterly. Ian Jackson, PO Box 9075, Berkeley, CA 94709.

"STEP BY STEP BOOK OF DRIED BOU-QUETS" New 2nd Edition includes 24 color pages, 275 black & white show-and-tell photos. Diversified Colonial & Modern dried flower arrangements, bridal keepsakes & Williamsburg styles. \$8.95 plus 85¢ post. Also companion book, the "Step by Step Book of Preserved Flowers 2nd Ed." with directions for drying with silica gel, microwave, oven heat and hanging. Alphabetized Flower Index. \$2.95 plus 85¢ post. Both books \$12.75 prepaid. Roberta Moffitt Designs, PO Box 3597, Wilmington, DE 19807. Free Newsletter, send stamp.

BROMELIADS

THE BROMELIAD TREASURY, Dept. A, offers a selection of decorative species and hybrid Bromeliads at very reasonable prices. Unique 20 page DESCRIPTIVE LIST, \$1.00, refundable with first order. Also "Bromeliads for Modern Living," 80 page booklet with 135 beautiful Bromeliad color photos, \$4.00 postage paid. 639 Bend Drive, Sunnyvale, CA 94087.

CACTI AND SUCCULENTS

1982 RAINFOREST CACTI CATALOG JUST OUT! Our BEST catalog yet!! Brand new 1982

total color plant catalog featuring hundreds of Orchid Cactus (Epiphyllums), Rhipsalis, Rattail Cacti, Hoyas, Nightblooming Cacti, Starter Collections, Books, multiple discounts and winter BONUS specials. All for \$1.00 (deductible): RAINBOW GARDENS, Box 721-AH, La Habra, CA 90631.

Join the CACTUS OF THE MONTH CLUB. List of Exotic cacti for stamp. For your first SURPRISE cactus send \$2.95 to: CALIFORNIA CACTUS PAD, 88 McKee Street, Dept. AHS, Ventura, CA 93001.

CARNIVOROUS PLANTS

Carnivorous, woodland terrarium plants and supplies. Book, *The World of Carnivorous Plants*, \$6.50 postpaid. Illustrated catalog 25¢, Peter Pauls Nurseries, Canandaigua, NY 14424.

CORRESPONDENCE COURSES

Interested in Home Lawns—Send \$9.00 for Penn State's Correspondence Course to, GM LAWNS, Box 5000, University Park, PA 16802

DWARF CONIFERS

Over 100 types of dwarf conifers described by size, shape, color and texture. Mail Order. Catalog \$1.00 (refundable). WASHINGTON EVERGREEN NURSERY, Box 125 AH, South Salem, NY 10590.

GARDEN FURNITURE

Solid Teakwood Garden Seats—featured in the arboretums & gardens of England. The perfect heirloom gift for church, park or private garden. Send \$2.00 (deductible) for the 10-page British color catalogue and current price list. Precipitation, Inc., 17317 Germantown Rd., Germantown, MD 20767 (301) 428-3434.

GARDENING

"THE BACKSAVER SHOVEL"—Our new, narrow cut tapered shovel moves less earth. Digs smaller, neater holes EASIER ON YOUR BACK! Overall length is five feet—no stopping. Narrow cut blade averages 5" in width instead of traditional 8½". Standard 11½" long blade allows you to dig deeply without disturbing large amounts of soil. WRITE FOR FREE ILLUSTRATED BROCHURE. For a BACKSAVER SHOVEL send \$15.00 (Price includes UPS). Md., D.C., Va. residents add local sales tax. P.I. Tool Supply, 17317 Germantown Rd., Germnatown, MD 20767.

GREENHOUSE GROWING

PROPAGATION BREAKTHROUGH—Don't gamble—Use only the best mist controls. Guaranteed, versatile, portable, indoor, outdoor, automatic, economical. Write AQUAMONITOR, Box 327-B, Huntington, NY 11743.

HARPER HORTICULTURAL SLIDE LIBRARY (PAMELA HARPER)

We supply many of the pictures in this and other garden magazines. You may rent these and 25,000 others, or buy duplicates. Lecture programs on many topics. Catalog \$1. 219 Robanna Shores, Seaford, VA 23696.

HELP WANTED

GARDENER/CARETAKER. Experienced. Selfstarter. Small northern Westchester, New York estate. Lakeside cottage. Good salary. Dependable. Mature couple. Recent references. Box CW, American Horticultural Society, Mt. Vernon, VA 22121.

HOUSE PLANTS

UNUSUAL INDOOR PLANTS. 1,800 Varieties—Begonias, Exotics, Geraniums, Cacti, Oxalis, Herbs. Catalog with color \$2.00. Logee's Greenhouses, AH, 55 North Street, Danielson, CT 06239.

ORCHIDS, GESNERIADS, BEGONIAS, CACTI & SUCCULENTS. Visitors welcome. 1982-83 Catalog \$1.25. LAURAY OF SALISBURY, Rt. 41 (Undermountain Rd.), Salisbury, CT 06068 (203) 435-2263.

EXOTIC FOLIAGE PLANTS, Variegates, Succulents, Hoyas, Sansevierias, Cycads, Ferns, Bonsai, Flowering bushes and trees, ground-cover, LANDSCAPING MATERIALS, Bamboo, Palms, Aloes, Haworthias, Bulbs, Evergreens, Azaleas, Camellias. Catalog and newsletters. \$4. Endangered Species, 12571 (F) Redhill, Tustin, CA 92680

HOYA SPECIAL

ESTABLISHED HOYAS, 2-3 inch pots, labeled and different, some in bud. Eight each for \$17.95 plus \$4.00 air and insurance. Descriptive list of 100 + hoyas \$1.00. FREE WITH ORDER. SAN LUIS GARDENS, Rt. 3, Box 269A, Dept. AH, San Luis Obispo, CA 93401.

SPECIAL HOYA STARTER COLLECTION OFFER: 4 different magnificent Hoya plants (shipped out of pots), includes Rainforest Plant and Bookshop Catalogs, shipped via AIR. \$11.95. RAINBOW GARDENS, Box 721-AH, La Habra, CA 90631. Credit Cards Accepted!

INDOOR TROPICAL PLANTS

HAWAIIAN PLANTS. Our new 1981 catalog is now available and lists many rare and unusual plants, seeds and gifts. Send 50¢ postage/handling. HANA GARDENLAND, PO Box 248 AH, Hana, Maui, HI 96713.

MISCELLANEOUS

Exotic Butterflies, Beetles . . . Africa, Brazil, etc. 64 Page Catalog. \$1.00. COMPLETE SCIENTIFIC, PO Box 307-H, Round Lake, IL 60073. PECANS: Quart each halves, pieces, meal. Three-quart sampler \$11.95 postpaid. Tenpeco, Box 638 HO, Rutherford, TN 38369.

ORCHIDS

ORCHIDS! ORCHIDS! ORCHIDS! Bromeliads, Staghorn Ferns, Books, Peters Fertilizer Potting Mixes, Supplies for indoor and greenhouse culture. 22 page catalog. 30¢ coin or stamps. FOX ORCHIDS, INC., 6615 West Markham, Little Rock, AR 72205.

Three different large cymbidium divisions. Easy growers. Instructions included. \$30.00 Postpaid. ROBERT PATTERSON, 91735 Poodle Creek Rd., Noti, OR 97461.

PALM SOCIETY

PALM SOCIETY members receive our international quarterly journal "Principes." Our Seed Bank distributes seeds of rare palms collected worldwide. Five chapters in the U.S. meet frequently, enjoy viewing beautiful collections, conduct rare palm sales, and exchange cultural information. Regular membership \$15 to THE PALM SOCIETY, INC., Box 368-AH, Lawrence, KS 66044.

PHALAENOPSIS (MOTH) ORCHIDS

Blooms for months in greenhouse or window-

sill. Available from flask to blooming size. White, pink, yellow, peppermint, novelty species. Ship winter, weather permitting. Add 15% shipping U.S.A. GREEN VALLEY ORCHIDS, Rt. 1, Box 233S, Folsom, LA 70437.

PROTEA

EVERLASTING FLOWERS! Mail order PRO-TEA BOUQUETS \$15/up. Seeds, Books, Posters. PROTEA GARDENS OF MAUI, RR #2, Box 389, Kula, HI 96790.

RARE MAPLE SEED

JAPANESE MAPLES, UNUSUAL SPECIES AND SELECTED CULTIVARS. Small packets for collectors, specialists and bonsai use. Send 18¢ for list. MAPLEWOOD SEED COM-PANY, 6219-A S.W. Dawn, Lake Oswego, OR 97034.

RARE NATIVE PLANTS

Rarely offered southern species, woody and herbaceous, all nursery-grown, including large selection of southeastern natives, many hardy northward, and newly introduced exotics selected for southern gardens. Send SASE for mailorder list. WOODLANDERS, 1128 Colleton Ave., Aiken, SC 29801.

Rhododendron chapmanii, R. austrinum, R. speciosum, R. serrulatum, R. prunifolium, Magnolia ashei (Weaherby), Magnolia pyramidata, Stewartia malacodendron. Grown from native seed or cuttings. Write for prices and shipping dates. SALTER TREE FARM, Rt 2. Box 1332, Madision, FL 32340

RHODODENDRONS AND AZALEAS

Rhododendrons; evergreen and deciduous azaleas. Hybrids and species, dwarf and standard. We ship, Catalog, \$1.50, SONOMA HORTI-CULTURAL NURSERY, 3970 Azalea Avenue, Sebastopol, CA 95472.

SEEDS

GROW EVERGREENS from seed year round. Indoors, outdoors and in greenhouse. Complete instructions \$1.00. Send stamp for price list. Free sample packet with all inquiries. Recor's Tree Seed, 640 El Paso, Denver, CO 80221.

From Texas garden ten bluebonnet seeds \$1.00; long as supply lasts. Box 14092, Arlington, TX 76013-0360.

UNCOMMON SEEDS

Our latest catalog features many new seeds and bulbs not previously offered. If you are a serious grower of uncommon plants, our catalog is specially for you. Catalog 25¢. The Banana Tree, 715 Northampton St., Easton, PA 18042.

WORLD'S LARGEST SELECTION of quality rare seeds from every continent. Thousands of exotic ornamentals, tropicals, houseplants, palms, flowers, bulbs, perennials, trees, rare herbs, medicinal, edible plants. Illustrated 128 page catalog \$1.00. Free vegetable catalog, with European & Oriental varieties. WORLD SEED SERVICE, Box 1058-AT, Redwood City, CA

FREE CATALOG. Rare, exotic and unusual seeds. For the hobbyist and serious gardener. THE COTTON BOLL, PO Box 156-C, Hayneville, AL 36040.

UNUSUAL PLANTS AT AFFORDABLE PRICES

Containerized starter-plants of . Wild Fruits . Conifers • Hardy Western Natives • Bee Plants Other Ornamentals
 Wealth of information in our descriptive list-\$1.00, FORESTFARM. 990 Tetherah, Williams, OR 97544.

WATER PURIFICATION BY REVERSE **OSMOSIS**

Have healthier looking plants and flowers. Easy Do-It-Yourself installation and operation. Make all the desalted, purified water you need for pennies a gallon. Ideal for all your drinking and cooking needs. 5 Gal./Day unit = \$65.00; 15 Gal./Day unit = \$98.00. Completely warranted and a money back offer if not completely satisfied. Shipments made by UPS. Information catalog \$5.00. Will apply toward your purchase. Mail your check to Spiral Filtration, 747 No. Twin Oaks Valley Rd. #13, San Marcos, CA 92069.

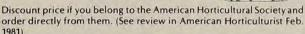
LIVING WITH PLANTS


A Gardener's Guide to Practical Botany

by Donna N. Schumann

- Builds on the fundamentals of plant structure, function, and ecology to explain the WHY of gardening techniques.
- For beginners, but contains detailed information useful to experienced gardeners.
- Numerous drawings, photographs, tables, and graphs.

7x81/2 ISBN 0-916422-20-8 \$14.95 (regular, out of state) \$15.32 (California residents)





Rt. 2, Box 151-B Eureka, CA 95501

How Does Your Garden Grow?

American Horticulturist is not only filled with beautiful pictures, but also with helpful gardening information which you will want to refer back to time and time again.



Now you can keep your issues of American Horticulturist all in one place for quick, handy reference. These attractive binders will hold 18 issues. That's three years' worth of gardening know-how.

Our magazine title is attractively embossed in gold on a rich, leather-like green spine. Easily applied gold numbers are included to help you add dates and volume numbers.

Three or more files for \$5.00 each or \$5.50 for one binder postpaid. Send your check to Binders, The American Horticultural Society, Mount Vernon, Virginia 22121 and we will fill your order promptly.

Virginia residents, add 4% sales tax.

NDEX

A Subject/Author/Title Index to articles published in 1981.

AUTHOR

Aitken, Peter G. The Robinson York State Herb Garden. June 5.

Baetjer, George. Crystal Springs. August 16.

Bender, Stephen. The Gotelli Dwarf Conifer Collection. December 20; Kathleen Meserve, Developer of Blue Hollies. December 29.

Brown, Joan Sayers. The William Paca House Garden. October 20.

Burgess, Lorraine Marshall. Hardy Anemones for Perennial Gardens. February 28; Lavender Gardens. June 27.

Cannon, Mrs. Ralph.
Kirengeshoma Palmata.
February 33; Lilies in Name
Only. June 15.

Carleton, R. Milton. Using Color Effectively. February 38.

Crater, G. Douglas. Growing Peanuts in Containers. February 4.

DeBlasi, Anthony. Japanese Tree Peonies. February 17; Camellias in Containers. December 16.

Dove, James A., Jr. Tea Relatives. August 20.

Foster, F. Gordon. Ferns in Herbals. April 15.

Hagan, Patti. How to Make a Moss Canoe. June 10.

Heimlich, Alexander Irving. A Selection of Dwarf Annuals for the Garden. February 12; A Selection of Perennials for the Garden. April 17.

Heintze, Steven. Hoyas. December 24.

Iversen, Richard. Amelanchiers. October 26.

Jackson, Donald W. Growing the Gladiolus. February 24; Ornamental Trees. October 16.

Knecht, Dorothy. Swiss Gardens. August 23.

Laws, Betty Ann. Thyme. December 13.

Lee, David W. Montpellier: A Thousand Year Plant Heritage. April 29.

McGourty, Frederick. Gardening in Containers. June 19.

McGourty, Mary Ann. The Cold Frame. August 12.

Moran, Maya. Planning a Low-Maintenance Garden. October 34.

Oster, Maggie. Kingwood Orangery, The. October 29. Petersen, Bernice. Denver: Tropics to Tundra. April 4.

Prince, Martha. April Diary. April 24; Confessions of a Lazy Gardener. June 28.

Rackemann, Adelaide C. Aroid Family, The. October 12.

Sanson, Valerie. Autumn in England. June 22.

Sansregret, Jane. Rhododendron Species Foundation. August 19.

Scopes, Nigel E. A. Integrated Pest Control. February 26.

Smith, Lauralee V. Nepenthes. April 21.

Steffey, Jane. The Cashew Family.
December 8. The Laurel
Family. April 8; The Logania
Family. August 4; The
Ranunculaceae Family.
February 8; The Saxifrage
Family. June 12.

Ticknor, R.L. Flowering Trees for the Pacific Northwest. December 38.

Vertrees, J.D. Evergreen Maples. August 28.

Watson, Donald. Fire Retardant Plants. October 4.

Wilson, James W. From Plant Breeders to Home Gardeners: Selecting the Plants We Grow. April 38.

Wott, John: Computer Vegetables. October 31.

Wright, A. St. Clair. Lessons We Can Learn From Chelsea. December 2.

Yanda, Bill. Solar Greenhouses. August 31.

Yang, Linda. A Garden in the Village. April 23.

SUBJECT/TITLE

Amelanchiers. October 26. Anemones, Hardy Anemones for Perennial Gardens. February 28.

Annuals, A Selection of Dwarf Annuals for the Garden. February 12.

April Diary. April 24.

Arachis hypogaea, Growing Peanuts in Containers. February 4.

Aroid Family, The. October 12. Autumn in England. June 22. Biological Control, Integrated

Pest Control. February 26.

Blue Hollies. Kathleen Meserve;

Developer of Blue Hollies.

December 29.

Breeding, From Plant Breeder to Home Gardener: Selecting the Plants We Grow. April 38. Buttercup Family, The Ranunculaceae Family. February 8.

Camellias in Containers. Dec 16. Cashew Family, The. Dec 9.

Cold Frame, The. August 12. Color, Using in the Garden, Using Color Effectively. February 38.

Computer Vegetables. October 31.

Confessions of a Lazy Gardener. June 28.

Container Gardening, Gardening in Containers. June 19.

Containers, Camellias in . . . December 16.

Crystal Springs. August 16. Denver: Tropics to Tundra. April 4.

England, Autumn in . . . June 22. Evergreen Maples. August 28. Ferns in Herbals. April 15.

Fire Retardant Plants. October 4. Garden in the Village, A. April 23. Gardening in Containers. June 19.

Gardens: Autumn in England.
June 22; Crystal Springs.
August 16; Denver: Tropics to
Tundra. April 4; A Garden in
the Village. April 23; Gotelli
Dwarf Conifer Collection.
December 20; Rhododendron
Species Foundation. August 19;
Robison York State Herb
Garden. June 5; Swiss Gardens.
August 23; William Paca

House Garden. October 20. Gladiolus, Growing the Gladiolus. February 24. Gotelli Dwarf Conifer

Collection, The. December 20. Growing Peanuts in Containers.

February 4. Hardy Anemones for Perennial Gardens. February 28.

Herb Garden, Robison York State Herb Garden, The. June 5.

History of Horticulture, Montpellier: A Thousand Year Plant Heritage. April 29.

Hollies, Blue. Kathleen Meserve, Developer of Blue Hollies.

December 29.

How to Make a Moss Canoe.

June 10.

Hoyas. December 24. Integrated Pest Control. Feb 26. Japanese Tree Peonies. Feb 17.

Kingwood Orangery, The. October 29.

Kirengeshoma Palmata. Feb 33. Laurel Family, The. April 8. Lavender Gardens. June 27. Lazy Gardener, Confessions of a

... June 28.
Lilies in Name Only. June 15.

Logania Family, The. August 4. Low-Maintenance Garden, Planning A. October 34.

Maples, Evergreen. August 28.

Meserve, Kathleen, Developer of
Blue Hollies. December 29.

Montpellier: A Thousand Year Plant Heritage, April 29.

Moss Canoe, How to Make a . . . June 10.

Nepenthes. April 21.

Orangery, The Kingwood. October 29.

Ornamental Trees. October 16.

Paca, William House Garden.
October 20.

Peonies, Japanese Tree Peonies. February 17.

Peanuts, Growing Peanuts in Containers. February 4.

Perennials, A Selection of Perennials for the Garden. April 17.

Pest Control, Integrated Pest Control. February 26.

Pitcher Plants, Nepenthes. April 21.

Planning a Low-Maintenance Garden. October 34.

Plant Breeding, From Plant Breeders to Home Gardeners: Selecting the Plants We Grow. April 38.

Plants for: Annual garden.
February 12; Containers. June
19; Fire Retardance. October
4; Lavender Gardens. June 27;
Low-Maintenance Garden.
October 34; Perennial Garden.
April 17.

Ranunculaceae Family, The. February 8.

Rhododendron Species Foundation. August 19.

Robinson York State Herb Garden, The. June 5. Saxifrage Family, The. June 12.

Solar Greenhouses. August 31. Strange Relatives: Aroid Family. October 12: Cashew Family.

December 8; Laurel Family, April 8; Logania Family, August 4; Ranunculaceae Family, February 8; Saxifrage

Family, February 8; Saxifra Family, June 12. Swiss Gardens, August 23.

Tea Relatives. August 21. Thyme. December 13.

Tree Peonies, Japanese Tree Peonies. February 17.

Trees, Ornamental. October 16; Flowering . . . for the Pacific Northwest. December 38.

Using Color Effectively. Feb 38.

William Paca House Garden, The. October 20.

GUEST EDITORIAL CONT'D

Continued from page 2

market for such beauties as Daphne genkwa and D. odora, Arbutus unedo, Caragana aborescens and Corylopsis sinensis? Or such lovely American natives as Cyrilla racemiflora, Cladrastis lutea, Diervilla lonicera? It is particularly aggravating to have to order my Rodgersia, named for Commodore John Rodgers of the United States Navy, from an English nursery.

Perhaps we the gardeners and designers are at fault for not providing a sufficient demand for unusual plant materials. Some time ago I arrived at a well-known Washington, D. C. nursery just as a backhoe started uprooting a field of beautiful eightfoot Styrax obassia. The owner sadly told me he could not afford the room for nursery stock no one appreciated. The question then is which comes first? If the plants are not in nurseries to see, who will know their charms and buy? We can, of course, ask for what we see abroad. Many plants from temperate areas of both Occident and Orient are suitable for plant zones here and can be easily checked in Hortus III. Another fine source of information are the many American arboreta. Here you will find many of the glories of the plant world and willing advice on where to find them as well as horticultural tips. On the West Coast, where nurseries are filled with exotics from far countries, you have an even greater choice.

An exciting pursuit also is to watch the nurseries and hedgerows for variations in color or form. Perhaps you will find just the form you want for that accent plant or discover just the color you need to compliment your gray garden or the russet tones to mute the colors of spring azaleas.

Meanwhile, try a little experimenting with what can be found -the American Yucca filamentosa and the naturalized mullein Verbascum thapsus are easy to find and make splendid accents, as do Bergenia cordifolia, Ligularia dentata and Macleaya cordata, now carried by our best nursery gardens. Please do buy those lovely plants or else they, like Styrax, might be plowed under. Never forget friends with old gardens who have interesting plants now lost to the trade. It was through just such a Michigan friend that I became the proud owner of a valued Petasites. 0

-A. St. Clair Wright

Mrs. Wright, who is a designer, is also Chairman of the Board of Historic Annapolis. Inc. and of the William Paca Garden, which was featured in our October, 1981 issue.

AUTOMATIC VENTILATION by thermafor

For • cold frames • greenhouses • skylights solar collectors • animal houses

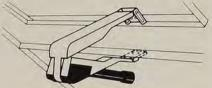
THERMOFOR automatically controls hinged windows as heavy as 30 lb. to maintain the temperature required. It will lift a full 12 inches, or hold part way open

THERMOFOR lets you go away without worrying about sudden weather changes. Plants in cold frame or greenhouse do better with closer temperature control. Power failures don't affect THERMOFOR - it uses no power, has no operating costs!



The SOVEREIGN model — best for cold frames because it's readily disconnected and re-connected. The frame can be opened fully at any time.

Ask for FREE PLANS to make your own CAREFREE COLD FRAME. Grow your own plants from seed! Get an early start - and better quality - at lower cost!



The SELECT model — best for greenhouses because it takes only 2 inches headroom. Readily fitted to Orlyt, Janco, National, Everlite, Texas. Sturdi-built and other standard makes. Clamp-on attachments simplify installation on metal houses.

BRAMEN CO., INC.

P.O. Box 70-AM, Salem, MA 01970

- ☐ Please send full information about THERMOFOR controllers
- ☐ Please include FREE PLANS for making my own CAREFREE COLD

Name		
Address		
. rada eso		



Enjoy WATER-LILIES In your own garden.

Lilypons catalogue features everything needed for your garden pool, including the pool.

Lilypons Water Gardens

WATER-LILIES

Fiberglass garden pools, Lotus, aquatic plants, Filters, pumps, lights PVC pool liners, sweeps Statuary, books, koi Goldfish, scavengers Send \$2.00 for catalogue.

LILYPONS WATER GARDENS

1512 Amhort Road Lilypons, Maryland 21717 (301) 874-5133

1512 Lilypons Road Brookshire, Texas 77423 (713) 934-8525

YES, Please send me the new colorful Lilypons catalog. I enclose \$2.00.

	(Please print)
Address	
City	
State	
Zip	



This Nursery Guarantees to Make You A Better Gardener

The commitment in our headline is neither hubris nor public relations blather. It is true, and these are the facts.

- —Full-color spring and fall catalogues describe over 1,200 items offered and provide proper botanical names (with pronunciation), hardiness ratings, detailed cultural instructions, and thousands of words of how-to-garden information distilled from 31 years of nursery experience.
- —Plants are selected on the basis of extensive trials, propagated and grown to stringent standards, and finally graded, stored, and shipped using traditional English techniques which are superb, though costly. Every plant we offer is guaranteed to be true to variety, of blooming size, and in prime condition for growing. Plants of this grade, fresh from the grower, can't eliminate losses entirely, but do reduce the risk substantially—a fact which is appreciated by experts but is actually most beneficial to beginners.
- Every plant shipped is accompanied by planting instructions and a pre-printed garden label for your convenience.

- —A full-time staff horticulturist is available weekdays to answer questions by phone or mail. There is no charge for this service. He will also assist in locating unusual plants we don't offer.
- In Litchfield, we operate a nursery store plus 10 acres of display gardens and almost 40 acres of production blocks which are open to the public. Our retail staff are trained horticulturists who can intelligently assist you in your selections.
- —We offer a garden design service for perennial borders and our designer, the retired general manager of the nursery, has more than 50 years experience with perennials.

That is our complete sales pitch. Superb plants backed up with service to match. If you find it persuasive, the first step is a subscription to our catalogues, known collectively as *The Garden Book*. The fee is \$5 which includes all of the above plus a \$5 credit good on any purchase. It is difficult to imagine a more rewarding purchase.

Sincerely, Amos Pettingill

White Flower Farm

Plantsmen