AMERICAN HORTICULTURIST



Members of the American Horticultural Society Will Gather in Miami from March 14-17, 1984 For the AHS Spring Symposium.

We Would Like You To Join Us.



Leave winter woes behind and join us in Miami for our Spring Symposium. Tour Fairchild Tropical Garden, famous for its tropical flowering trees, palms and cycads, and stroll through Vizcava, the Italian Renaissance palace of John Deering. Explore The Kampong, once the home of world-renowned plant explorer David Fairchild. Learn about tissue culture propagation at the Orchid Jungle, and visit wholesale and retail nurseries filled with exotic plants. Be sure to join us for a unique tropical experience-South Florida promises to be in the full bloom of spring.

For more information about the Spring Symposium, look in the January issue of *American Horticulturist* news or write to the Society's Education Department. You may also elect to extend your horticultural holiday by joining the Post Symposium Tour of gardens along Florida's west coast, the Everglades and EPCOT from March 18-26, 1984. Please join us!

ABOVE: Fairchild Tropical Garden is famous for its collection of palms as well as cycads, orchids, bromeliads and trees native to South Florida and the Bahamas. BELOW: Hibiscus 'Norma', growing in the hibiscus display garden at Fairchild. Barbara W. Ellis EDITOR PUBLICATIONS DIRECTOR

Rebecca K. McClimans, RKM, Inc. ART DIRECTOR

Lynn M. Lynch ASSOCIATE EDITOR

Jane Steffey EDITORIAL ASSISTANT

Irene Polansky PRODUCTION ASSISTANT

Gilbert S. Daniels HORTICULTURAL CONSULTANT BOOK EDITOR

Everett Conklin PRONUNCIATION GUIDE ADVISOR

Louise Baughn Cindy Weakland ASSISTANTS TO THE EDITOR

May Lin Roscoe BUSINESS MANAGER

Connie Clark MEMBERSHIP DIRECTOR

John Simmons, Chromagraphics Inc. COLOR SEPARATIONS

ADVERTISING REPRESENTATIVES C. Lynn Coy Associates, Inc. 55 Forest Street Stamford, CT 06902 (203) 327-4626

Replacement Issues of AMERICAN HORTICULTURIST are available at a cost of \$2.50 per copy.

The opinions expressed in the articles that appear in AMERICAN HORTICULTURIST are those of the authors and are not necessarily those of the Society. They are presented as contributions to contemporary thought. Manuscripts, art work and photographs sent for possible publication will be returned if they are accompanied by a self-addressed, stamped envelope.

AMERICAN HORTICULTURIST is the official publication of The American Horticultural Society, 7931 East Boulevard Drive, Alexandria, Virginia 22308, (703) 768-5700, and is issued monthly. Membership in the Society includes a subscription to AMERICAN HORTICULTURIST. Membership dues start at \$20.00 a year, \$12.00 of which is designated for AMERICAN HORTICULTURIST. Copyright © 1983 by The American Horticultural Society. ISSN 0096-4417. Second-class postage paid at Alexandria, Virginia and at additional mailing offices. Postmaster: Please send Form 3579 to AMERICAN HORTICULTURIST, Mount Vernon, Virginia 22121.

AMERICAN HORTICULTURIST

VOLUME 62 NUMBER 12



Bougainvillea and nasturtiums add beauty to a sitting area in Las Palmas Altas, a garden in Phoenix, Arizona. For more information about this remarkable desert garden, turn to page 28. Photograph by Tom Campbell, courtesy of *Phoenix Home/Garden* magazine.

President's Page by Edward N. Dane	2
Strange Relatives: The Acanthus Family by Jane Steffey	4
Book Reviews by Gilbert S. Daniels	8
Improving American Gardens by Frederick McGourty	10
Foliage Favorites Text and Photography by Pamela Harper	15
Passionflowers Text and Illustrations by Kathleen Crawford	18
The Glass Flowers by Margaret Parke	22
Las Palmas Altas by Maire Simington	
Pronunciation Guide	
Sources	34
Gardener's Marketplace	
Seasonable Reminders: Deciduous Hollies by Steve Bender	
1983 Index	41
The Design Page: Garden Paths Text and Photography by Margaret Hensel	

ON THE COVER: Although this mountain laurel, *Kalmia latifolia*, looks freshly cut, it is actually a glass model crafted nearly 100 years ago. See page 22 for more information on the unique Ware Collection of Blaschka Glass Flowers housed at the Harvard Botanical Museum. Photograph courtesy of E. P. Dutton, Inc.



Make every day a SUN day.

With a Janco greenhouse that's just right for your home or business. Free-standing or lean-to, Janco greenhouses are all-aluminum for easy care and come with regular or factorysealed insulated glass. A choice of attractive finishes, tool Start with a Janco and you'll enjoy years of growing success.

Send \$2.00 for our 48-page color catalog featuring the largest selection of greenhouses and accessories. Allow four sectors



PRESIDENT'S PAGE

Those of you who follow the events of your Society will recall that about a year ago the President's Page contained an announcement by Tom Richards of his resignation as Executive Director. It is with great pleasure that I can now tell you that his successor has been chosen and that by the time you receive this issue of *American Horticulturist*, our new Executive Director will be at River Farm.

He is Dr. Charles Albert Huckins, formerly Director of the Desert Botanical Garden in Phoenix, Arizona.

Born in Honolulu, Hawaii, Dr. Huckins received his Bachelor of Arts degree in Biology from Brown University in 1963. After a tour in the United States Marine Corps Reserve, he attended Cornell University, where he received his Master of Science degree in Horticulture in 1967. He completed his Ph.D. in Botany at Cornell in 1972.

While at Cornell, Dr. Huckins served as a Research Assistant and a Teaching Fellow, working in the University's herbarium and teaching classes in woody and herbaceous plant materials.

Following his doctoral studies, Dr. Huckins received the William Frederick Dreer Award from Cornell University and a grant from the Druce Fund of the University of Oxford, England to study and conduct research at major herbaria and arboreta in Europe and Central Asia.

Dr. Huckins joined the staff of the Missouri Botanical Garden in 1974 as Curator of Tropical Plants. While there, he oversaw all of the display greenhouse operations at the Garden, including those in the Climatron and the Desert House. He was also responsible for the design, development and operation of the Garden's new Mediterranean House.

In 1977 he was made Assistant Chief Horticulturist at the Missouri Botanical Garden and a year later was promoted to Chairman of the Department of Indoor Horticulture.

In 1979 Dr. Huckins accepted the position of Director of the Desert Botanical Garden, a 140-acre garden in Phoenix, Arizona devoted to the study, display and interpretation of plants native to desert regions of the world. During his four-year tenure, the garden was accredited by the American Association of Museums and the American Association of Botanical Gardens and Arboreta. Other important accomplishments during his term as Director include the completion of a long-range plan for the development of the entire property, and the development of a computerized plant records system that keeps track of the more than 15,000 plants in the Garden.

Dr. Huckins has been a member of numerous organizations, including the American Association of Botanical Gardens and Arboreta, American Association of Museums, American Society for Horticultural Science, Arizona Native Plant Society, Cactus and Succulent Society of America, International Association for Plant Taxonomy, and the National Council for Therapy and Rehabilitation Through Horticulture. He has been a consultant for the New York City Department of Parks, the Clove Lakes Nursing Home on Staten Island (where he helped develop a horticultural therapy program) and the St. Louis Zoological Park. His articles and papers on a wide variety of horticultural topics have appeared in many publications.

Dr. Huckins is married to the former Mathilde Germaine Demisay, who has had a distinguished career in nursing administration, specializing in geriatric care. Together they enjoy gardening, traveling and water sports of all kinds.

The search for the most qualified candidate for the directorship of your Society by the Executive Committee and myself has been a very exciting and rewarding process: exciting, because we were able to enlist the support and assistance of so many people in kindred societies and groups; rewarding, because so many people reaffirmed to us the importance and significance of the Society in the world of horticulture and gardening.

The Committee and I set very high standards for the individual to fill this position. Foremost among the qualifications we sought were proven administrative ability, and a dedication to the expansion of the ideals of our Society among the people we serve. I believe that as you meet and come to know Dr. Huckins, you will agree that the Society is fortunate.

Eduardellane -Edward N. Dane

For the first time an internationally renowned floral artist creates an original sculptured bell.



BY JEANNE HOLGATE

Life-size sculpture of intricate beauty in fine, hand-painted porcelain . . . at the very attractive price of \$60.

Painted by hand. Hand-decorated with pure 24 karat gold. Issued in limited edition.

Fresh and arresting, *The Sonia Rose* is a triumph of two great traditions. Combining the beauty of floral sculpture ... and the lilting grace of a bell ... in an enchanting new work in fine porcelain to enjoy and treasure always.

The creator of this delightful sculpture, Jeanne Holgate, has been acclaimed as America's finest floral artist. Internationally admired, her work is represented in the great floral art collections of the world, including the British Museum, America's famous Hunt Collection, and the private collection of Her Majesty Queen Elizabeth, the Queen Mother.

Here, the artist has captured a rose in the radiant blush of first bloom. With entrancing precision, the sculpture portrays every vein of each leaf, every curve of each petal—even the tiny thorns growing out of the stem. The colors are of a subtlety that rivals nature itself. And the composition is superbly united by the bell of fine porcelain, which is hand-embellished with *pure 24 karat gold*.

In the tradition of the finest floral sculptures, *The Sonia Rose* is depicted fully life-size. Each imported bell will be individually handcrafted under the supervision of Franklin Porcelain. As an indication of the care that will be taken, the sculpture will be assembled by hand. And this intricate work will then be skillfully painted by hand.

Importantly for collectors, this is the first sculptured bell by Jeanne Holgate. It will be issued in a single, limited edition. A restriction of just *one* sculptured bell per person will be enforced, and the total edition will be limited forever to the exact number of individuals who enter orders by the end of the issuing year, 1983. Then, to insure the edition remains permanently closed, the porcelain molds will be *broken*.

To brighten your home with a work of unusual beauty ... and to acquire a future heirloom for your family ... you need only return your application no later than the expiration date it bears: December 31, 1983. No payment is required with your reservation. Please be sure it is postmarked by December 31st.



- ADVANCE RESERVATION APPLICATION -----

© 1983 FP

THE SONIA ROSE

Valid only if postmarked by December 31, 1983. Limit: One per person.

Franklin Porcelain

Franklin Center, Pennsylvania 19091

Please accept my reservation for *The Sonia Rose* by Jeanne Holgate. This original sculptured bell will be crafted for me in fine, hand-painted porcelain.

I need send no money at this time. I will be billed in three monthly installments of \$20.*, with the first payment due before the work is sent to me. *Plus my state sales tax and a total of \$3. for shipping and handling.

ALL APPLICATIONS ARE SUBJECT TO ACCEPTANCE

PLEASE PRINT CLEARLY

Signature.

Mr. / Mrs. / Miss____

Address_

City, State, Zip____

105

STRANGE RELATIVES

THE ACANTHUS FAMILY



or the indoor gardener the "royal family" of plants is the Acanthaceae. Superficially a motley cast of characters whose diversity of flowers and foliage often masks their kinship, the individual actors in this dramatic assemblage present a splendid and exciting horticultural show.

Members of this group of herbs and shrubs are found in the tropical regions of every continent. In temperate zones many members of the family are star performers indoors, in the greenhouse and in conservatories. Readers are undoubtedly already familiar with many common names associated with the family: shrimp plant, zebra plant, lollipop plant, pink polka-dot plant, firecracker flower, mosaic plant.

Although the plants in this family have many characteristics in common, according to *Hortus Third*, "classification has largely been based on such technical characters as anther shape and position and pollen surface, which exhibits a great variety of patterns." As a result, some of the estimated 250 genera and 2,500 species are difficult to identify, a problem for which the family is well known.

Despite the difficulties in identifying family members, however, many features appear repeatedly in descriptions of the plants. For example, leaves are opposite

LEFT TO RIGHT: Crossandra nilotica, firecracker flower; Justicia aurea, formerly Jacobinia aurea; and Pachystachys coccinea, commonly called cardinal's-guard.



and simple. Flowers are borne commonly in a spike or cluster, accompanied by prominent bracts (modified leaves on the flower stalk). Bracts are often large and petal-like, enveloping the flower, and are sometimes brightly colored. Flowers are bisexual; four or five fused petals form a tubular or funnel-shaped blossom expanding to two lips or five lobes. Fruit is a two-celled capsule, sometimes opening explosively by means of a special ejection mechanism. In most species the seeds are borne on small, hooked stalks that aid in dispersal. Seed coats of some species are covered with hairs or scales that become sticky or slimy when they are wet.

The Acanthaceae family takes its name from the genus Acanthus, a Latin name based on the Greek word for thorn. Acanthus has held a privileged position in both the arts and ancient horticulture. One dictionary definition of the word acanthus is "an architectural ornament patterned after the leaves of the acanthus, used especially on capitals of Corinthian columns; a favorite decoration in classical sculpture." According to legend, sculptural use of the leaf originated about 430 B.C., when a Greek sculptor, pleased with the natural form of the acanthus leaf, adopted it as a distinctive element in the decoration of temple columns. Virgil describes an acanthus design embroidered on the robe of Helen of Trov.

Gerard, in his Herbal (1597), classified this plant with thistles: "The matter of



thistles is divers.... One smooth, plaine, and without prickles, as the Thistle called Beares Breech, or *Acanthus sativus*, whereof there is another with prickles, which we make the wilde....

"Beares breech of the garden hath broad leaves, smooth, somewhat blacke, gashed on both the edges, and set with many cuts and fine nickes; between which riseth up in the midst a big stalke bravely deckt with floures, set in order from the middle upward, of colour white, of form long, which are armed as it were with two catkins, one higher, another lower; after them grow forth the huskes, in which is found broad seed...."

Gerard goes on to describe the wild species of *Acanthus*: "Of the Wilde Bearesbreech, called *Acanthus sylvestris*... this thistle is in stalke, floures, colour of leaves and seed like the first kinde, having large leaves... but thickly dented or cloven and having many sharpe, large, white and hard prickles about the sides of the divisions and cuts, not very easie to be handled or touched without danger of the hand and fingers.

"The Ingravers of old time were wont to carve the leaves . . . in pillers, and other works and also upon the eares of pots; as among others Virgill testifieth in the third Eclog of his Bucolicks."

Modern botanical descriptions of Acanthus provide a similar picture: most species are thistlelike, with large, ovate or oblong, spiny, toothed and lobed leaves; leaves commonly form a rosette at the base of the plant; from their center arises an unbranched stalk bearing a long flowering spike.

Bear's-breech, which we know as Acanthus mollis, makes a handsome addition to the hardy border, with its bold basal leaves two feet in length and a foot wide, and its tall spike of white or lavender-topurple flowers, with leaflike, spine-tipped bracts. The common name bear's-breech probably refers to the distinctly hairy upper sides of the leaves. Some 20 species of *Acanthus* are now recognized; this one is from the Mediterranean region. *Acanthus* is the hardiest genus of the family. Frost kills the foliage, but the roots survive very low temperatures.

It is a constant challenge for gardeners to grow plants from other areas of the world in their gardens or greenhouses. Modern technology has enabled us to adopt many of the tropical beauties among Acanthaceae and place them in center stage; for example, zebra plant (*Aphelandra*), *Fittonia*, *Crossandra*, shrimp plant (*Justicia brandegeana*) and black-eyed Susan vine (*Thunbergia alata*).

Front and center is the zebra plant, Aphelandra squarrosa, a robust, more or less succulent shrub from tropical America. Its several compact cultivars—'Brockfeld', 'Dania' and 'Louisae'—are especially fine, with terminal, four-sided spikes of bright yellow bracts tinged with red, from which yellow flowers emerge. Veins of the glossy, dark green leaves, accentuated by creamy yellow markings, give the zebra plant its special appeal as a foliage specimen after flowers have faded.

Crossandra, firecracker flower, serves as an example of the mechanism for ejecting seed. It is possible to hear the pods pop, dispersing the seed, and to find new plants sprouting unexpectedly in nearby pots of other plants. Crossandra infundibuliformis has a four-sided, terminal flower spike, with bracts between which the flowers arise. The flower is tubular, its expanded tip splitting to form a five-lobed lip. This commonly available species with bright orange-yellow flowers is a free-flowering pot plant and gives superior bloom under artificial lights; in warm climates it serves as a good bedding plant. Other Crossandra species suitable for greenhouse growing are C. nilotica, a hairy plant with red and orange flowers, and C. pungens, with extremely dense spikes of yellow flowers and spiny bracts. Crossandra is a genus of about 50 species native to Africa and Arabia.

An appealing and modest member of the cast found on many living room tables and in many window gardens is *Fittonia*. An Andean genus of only two species, this plant was named after Elizabeth and Sarah



Fittonia verschaffeltii var. verschaffeltii, a commonly grown house plant that is native to Colombia and Peru. Its common names include mosaic plant, silver-net and silver-nerve.

Mary Fitton, the sisters who wrote Conversations in Botany (1817). Fittonias are hairy and low or creeping herbs, rooting at the joints. The white- or colored-vein patterns of the leaves account for the appellation "mosaic plant." Fittonias are choice foliage plants in the house or the greenhouse. Leaves produced on pot-grown plants are rather small. In warm climates, when plants are grown outdoors in shady or moist positions or in rockeries the leaves become much larger, and the plants send out long runners. In either case, the small, yellowish flowers are inconspicuous. The typical fittonia is F. verschaffeltii var. verschaffeltii. Its leaves are dark green veined with rosy red. F. verschaffeltii var. argyroneura has light green leaves veined in white. Both F. verschaffeltii var. pearcei and F. gigantea have leaves veined with carmine.

Polka-dot or measles plant, *Hypoestes phyllostachya*, is usable as a garden plant in temperate regions, but its tropical origin in South Africa, Madagascar and Southeast Asia necessitates confining it indoors in winter months. It is a perennial herb with a woody base, normally growing to three feet. Its thin, dark green leaves are speckled with pink or white dots. Lavender flowers produced singly in leaf axils are numerous and attractive indoors or out. If the plant is grown indoors under fluorescent light, frequent pinching and pruning will produce a nicely mounded, shrublike plant of moderate size.

About 300 species of Acanthaceae are now classified as *Justicia*. Included are plants long known as *Jacobinia* and *Beloperone*. (It's a difficult adjustment to call the shrimp plant *Justicia brandegeana* instead of *Beloperone guttata*.) This old favorite from Mexico, admired for its curving or drooping clusters of six-inch terminal spikes, is found on many summer porches and doorsteps or in the greenhouse. Downy bronze or rose-to-yellow bracts overlapping the white, red-spotted flowers suggest the curved tail of a shrimp. White shrimp plant, with white and green bracts, is *J. betonica*.

King's-crown, once known as Jacobinia carnea, is now Justicia carnea. With thin and velvety leaves, this vigorous branching plant produces a handsome, dense terminal crown consisting of prominent bracts sheltering rose-purple or pink flowers.

Mohintli, Justicia spicigera (formerly Jacobinia mohintli), produces leaves that, when placed in hot water, yield a bluing agent used to whiten clothes. Another name for this species is Mexican indigo, which is also the source of a blue dye. Another family member with a prominent terminal spike is the golden yellow lollipop, *Pachystachys lutea*. Others among the six species of *Pachystachys* may have purple or red flowers, notably *P. coccinea*, cardinal's-guard. These are excellent pot plants; *P. coccinea* in particular is recommended by warm-climate growers for grouping in shady places outdoors.

One of the loveliest blues of the tropical garden is *Thunbergia grandiflora*, blue trumpet vine or skyflower. Skyflower is a vigorous vine that has become naturalized in many areas of the tropics. In cultivation it is commonly grown on arbors and porches, where it trails large, funnel-shaped flowers in drooping clusters. A cultivar, 'Alba', displays equally striking white blossoms.

Thunbergia is a genus of 100 or more species of erect or climbing herbs or shrubs. The vining types are especially popular ornamentals. Temperate zone gardeners have grown fond of T. alata, the black-eyed Susan vine. It is grown as an annual hanging basket plant indoors and out. Solitary tubular flowers on long stalks are produced in abundance, literally covering the plant and almost hiding the small, triangular leaves on winged stems. Flower colors may be creamy with a dark purple throat, white with a dark center, orange with a dark center, or pure white. Cultivars under various popular names are 'Alba', 'Bakeri' and 'Aurantiaca'.

Thunbergia coccinea bears drooping clusters of scarlet flowers with yellow throats. T. erecta, king's-mantle or bush clock vine, is a woody twiner or a shrub to six feet, draped with solitary, blue-purple flowers. T. fragrans, with two-inch white blossoms, is fragrant. Clock vine is a common name applied to several species; the vine twines in the direction of the hands of a clock.

To whet the appetite of indoor gardeners—or to meet the demands of the increasingly sophisticated—discerning plantsmen are broadening the scope of available flowering tropical plants, including many in the acanthus family.

Asystasia gangetica is one that tempted me some years ago. After seeing it pictured in a book on tropical flowers, I located it by telephoning a southern rare-plant seedsman, who shipped cuttings to me. I grew it in the indoor light garden as a hanging basket plant, in the course of which I found that it roots readily from cuttings. Flowers growing up one side of the trailing stalk are small (about one inch), delicate, and pale lavender or yellowish. Where it grows outdoors in the tropics, it sometimes climbs several feet high on fences and among taller plants, as I have seen it do along the borders of fields in Hawaii.

Enticing catalogues lead me to want to experiment next with Phillipine violet, *Barleria cristata*, which is commonly grown for hedges or borders in Hawaii. It is a hairy shrub with spiny bracts around white or purple flowers. Another apparently thorny species is "hophead," *B. lupulina*. Its inch-long, yellow flowers protrude from hoplike spikes on maroon stems, and the black-green foliage is appealing.

I once introduced the "royal family" of plants to a group of indoor light gardeners, who were intrigued by the specimen plants furnished by a local grower. Peristrophe and Sanchezia sold especially well. Peristrophe makes a beautiful basket plant, particularly P. hyssopifolia 'Aureo-variegata', which has variegated vellow and green leaves and is commonly called marbleleaf. Delicate, slender-tubed, rose or purple flowers in the leaf axils grace this species. Sanchezia speciosa (sometimes called S. nobilis) is considered an easy house plant to grow. Its handsome, glossy, tapering leaves are lemon- or mustard-veined and are a striking ornamental accompaniment to the bright yellow flower spikes.

In a show featuring Acanthaceae, the genus Ruellia cannot be omitted. As with other members of the family, sorting out the large number of ruellias is confusing. Some are tropical herbs and shrubs, while a few are native to broad areas of eastern and southern United States. Flowers are usually large and showy, their colors ranging from red, blue or purple to yellow or white. An oddity of ruellias is that some species also produce small flowers that are self-pollinated and never open. The seed coat of ruellias is mucilaginous (meaning gluelike) as well as hairy, two features that are characteristic of Acanthaceae. Ruellias are grown outdoors in frost-free areas and under glass elsewhere. Glossy or variegated foliage in addition to the flowers make some ruellias especially attractive pot plants.

As with royal families of history and legend, tracing the members of a plant family can be a fascinating pursuit. I'll stop here so that you can wander through a happy hunting-ground of plantsmen's catalogues, looking for the chocolate plant, Brazilian red cloak, water wisteria, caricature plant, blue sage, *Hemigraphis*... **9**—Jane Steffey

Jane Steffey recently retired as the Society's Horticultural Advisor. She is now an active AHS volunteer and will continue to serve as Editorial Advisor to American Horticulturist.

Presenting the leading gardening books from Sterling Publishing at a special discount rate...

BUY ANY OF THESE TITLES FOR 20% LESS THAN THE RETAIL PRICE!

CACTI AND SUCCULENTS, Gunter Andersohn. Over 500 magnificent full-color photographs and diagrams cover-ing every aspect of cacti, from what they are and how they grow to where they live and their varied uses. Includes their requirements for light, warmth and water: propagation, pest control, indoors, outdoors and in greenhouses. Shows the cacti in their natural environments, tells you how to tend your cacti month by month. Two separate A-Z guides cover the most interesting genera and spe-cies. 316 pp. Hardcover \$19.95 retail, \$15.95 to AHS members



LEXICON OF SUCCULENT PLANTS, Hermann Jacobson. A descriptive survey of every plant considered to be succulent (all 8,600 species), arranged alphabetically with 1,600 photos and full notes for cultivation. 664 pp. Hardcover \$37.50 retail, \$30.00 to AHS members.



THE ILLUSTRATED REFERENCE ON CACTI & OTHER SUCCULENTS IN 5 VOLUMES, Edgar & Brian Lamb. Provides fast and easy recognition of the world's cacti and succulents, including description, country of origin and general cultivation. Series contains over 1,300 magnifi-cent photos, 400 in splendid full color! Each volume 261-310 pp. Hardcover \$20.95 each retail, \$16.75 each to AHS members. Order complete set for \$83.75. Save \$21.00.

GAZEBOS and Other Garden Structure Designs, Janet A. Strombeck and Richard H. Strombeck. 53 fabulous and unique designs—Victorian, Traditional, Rustic, Oriental and Modern plus designs for 7 classic arbors (that make picturesque garden pathways), and 13 "strombellas" intimate structures for shading a bench, swing, sandbox, picnic table and more. Detailed blueprints can be ordered for all styles, includes one set of plans for the most popular "Tiffany" gazebo, plus two mini-plans of birdfeeders. 96 pp. Paper \$7.95 retail, \$6.35 to AHS members

HANDBOOK FOR FLOWER ARRANGERS, Phyllis Page. A practical book with arrangements for every season of the year: driftwood miniatures, Christmas, Japanese ar-rangements and even styles of another age! 123 photos in full color! 170 pp. *Hardcover* \$9.95 retail, \$7.95 to AHS members



THE LORE OF FLOWERS, Neil Ewart, Illustrated by Nina O'Connell. A rare and romantic look into the stories behind flowers; their legends, herbal lore, historical assoclations, name origins. It also reveals the "language of flowers." 66 pages of exquisite illustrations—44 of them in full color. Great gift! 192 pp. *Hardcover* \$19.95 retail, \$15.95 to AHS members.

HOW TO GROW FUCHSIAS, Brian and Valerie Proudley, authors of Fuchsias in Color. The Proudleys cover everything beginners need to know in order to make their fuchsias thrive; general guidelines, cultivation in garden or greenhouse, composts, propagation, training, winter care, and even a section on fuchsias as house plants. BONUS: An excellent pest-control chart, which tells how to prevent damaging pests or deal with them, if neces-sary. 96 pp. Paper \$3.95 retail, \$3.15 to AHS members.

FUCHSIAS IN COLOR, Brian and Valerie Proudley. 199 full-color photos. A list of nearly 400 cultivars & species and complete info on cultivating, propagating, training, winter care, composts, pest control and how to maximize flower production. 206 pp. Hardcover \$12.95 retail, \$10.35 to AHS members



RHODODENDRONS & AZALEAS, Mervyn Kessell, A complete handbook which introduces the huge range of rhododendrons & azaleas to gardeners, describing which plants are suitable for various purposes, detailed planting advice, propagation, pest control & more. 71 full-color photos. 192 pp. Hardcover \$17.50 retail, \$14.00 to AHS members

ROSES—A Popular Guide, Mark Mattock. "A striking, color-packed guide to varieties with full cultural information including hybridizing, pruning and the combating of pests and diseases. —The Gardener. 88 full-color photos. 176 pp. Hardcover \$12.50 retail, \$10.00 to AHS members

ORCHIDS AS INDOOR PLANTS, Brian & Wilma Rittershausen. Ex-perts show you how to grow vigorous, beautiful plants in your own home. Dozens of orchid species (with thousands of varieties) described. plus info on the ones most likely to

thrive, the plants' natural environment & growth patterns, and much more. 90 pp. Paper \$7.95 retail, \$6.36 to AHS members.



ORCHIDS

ORCHIDS AND THEIR CULTIVATION (Revised), David Sander. Completely updated, contains new info on comupdated, contains new into on com-posts, chemicals, potting tech-niques, pest control, indoor & out-door orchids, propagation & fertiliza-tion, history, more. "A well-written and well-illustrated introduction to growing orchids." American Hor-ticulturist. 168 pp. Hardcover \$19.95



retail, \$15.95 to AHS members.

CULPEPER'S COLOR HERBAL, Nich olas Culpeper. A Classic (that's been in print for over 300 years!) All new. Large format paperback full color throughout, info on almost 400 herbs. & plants-their medicinal virtues, plus completely new, modern commentary on the use of the herbs today. Index of diseases & their herbal remedies. 224 pp. Paper \$12.95 re-tail, \$10.35 to AHS members.





THE WEED HERBAL, Audrey Wynne Hatfield. This weed herbal covers all the most common American weeds, with an excellent drawing of each one. With an excellent drawing of each one. Create curative lotions, teas, tonics, zestful soups, your own wines; learn which are an asset to your compost heap, which can cure your ills, and which you should actually cultivate because they benefit the soil or en-courage plants growing nearby. 192 pp. Paper \$5.95 retail, \$4.75 to AHS members members

THE HERBALIST, Joseph E. Meyer, A classic-complete American guide covering 450 herbs (291 of them in full color) with a description of each plant, its habitat, medicinal use and the way to prepare it for teas, cordials, cosmetics & dyes. 304 pp. Hardcover \$14.95 retail, \$11.95 to AHS members



PLANT PROPAGATION FOR THE AMATEUR GARDENER, John I. Wright. Create new plants from the ones you already have. All major methods are covered (methods for any climate & any part of the world), with 57 explanatory plans & line drawings and extensive indexes of both common and scientific name. 176 pp. Hardcover \$16.95 retail, \$13.50 to AHS members.

SCIENTIFIC GREENHOUSE GARDENING, P.K. Willmont. Explains the principles of professional greenhouse man-agement in plain language. Uses the newest materials & methods to explain heating & ventilation, soil & com-posts, watering & irrigation, propagation and more! 44 photos—14 in full color. 220 pp. Hardcover \$17.95 retail, \$14.35 to AHS members.



GROWING PLANTS WITHOUT SOIL, Hans August Rotter. Shows you how to grow larger & healthier plants without messy potting soil. Invaluable tips on light requirements. fertilization, temperature, water needs, pest control, transplanting, propagating, more. Bonus: a complete listing of plant species & growing conditions. 40 pages in color. 120pp. Paper \$7.95 retail, \$6.35 to AHS members.

HOW TO PAINT THE CHINESE WAY, Jean Long. With hundreds of illustrations (8 pages in full color), this basic introduction begins with the "Six Fundamentals" and then shows how to paint the traditional flowers and land-scapes. "Certainly the best at its price." Library Journal. 128 pp. Paper \$7.50 retail, \$6.00 to AHS members.

ORDER FORM

Prepaid orders to the attention of Deborah Harpster, American Horticultural Society, Box 0105, Mount Vernon, VA. 22121. Virginia residents add 4% sales tax. Postage and handling is an additional \$1.25 per book; **3 or more books shipped postage free**. Make checks payable to the American Horticultural Society.

QTY.	TITLE	PRICE
IAME		
ADDRESS	STATE	ZIP
NEW TITLE	JARE	Dept. AHS2

HORTICULTURAL EXPLORATIONS



The springtime offers horticultural delights to our American Horticultural Society members and friends on these exclusively designed trips. Local horticulturists accompany you. The arrangements are high quality with first-class hotels, most meals and tips included. Besides public and private gardens, visits to diversified nurseries are included.

JAPAN IN THE SPRING (April 26–May 16) Visit the

subtropical island of Kyushu with its dramatic volcanoes and famous parks, such as Iso with its magnificent landscape gardening. Visits to the temple gardens of Kyoto, beautiful Nikko, nurseries in Angyo, the bonsai village of Omiya, and Tokyo are also scheduled.

PACIFIC NORTHWEST (May)

A repeat of our very popular trip to Washington and Oregon, which begins in Seattle with private garden visits. See the University of Washington Arboretum, the Rhododendron Species Foundation, the beautiful Olympic Peninsula, the rose gardens of Portland, famous nurseries and spectacular Crater Lake.

Other horticultural explorations available in 1984 are: Israel (March 7-20), Florida (March

18-20), Spring in the South (March 23-30), Spring and Fall England (May & September), Switzerland (June 5-18), Japan Cruise (July 19-Aug. 7), New Zealand (Oct. 21-Nov. 8), Autumn in the Orient (Nov. 1-21).

For any of these programs, please write for your free brochure to the Education Department, American Horticultural Society, Mt. Vernon, VA 22121. Or telephone 1-703-768-5700.

BOOK REVIEWS

WOODLAND PLANTS.

Heather and Robin Tanner. Schocken Books. New York, New York. 1982. (A limited edition of 1500 copies). 213 pages; hardcover, \$60.00. AHS discount price, \$49.50 including postage and handling.

Although all of the 69 species of woodland plants discussed in this British book are native to England, Woodland Plants may still be of interest to many American gardeners. For one thing, it is a beautiful book; each of the plants has been drawn from life by Robin Tanner, and the full-page pen and ink drawings would be suitable for framing if they weren't already so beautifully bound. The accompanying narratives, written by Heather Tanner, treat the natural history of each plant and include occasional historical comments as well. Delightful for reading and viewing, and an excellent book to consider as a present for a discerning gardener.

GARDEN WAY'S JOY OF GARDENING.

Dick Raymond. Garden Way Publishing. Charlotte, Vermont. 1983. 365 pages; softcover, \$14.95. AHS discount price, \$14.20 including postage and handling.

Based on a popular television series, this book clearly illustrates the author's "wide row" method of vegetable gardening. It is a how-to book for the gardener who raises his own food, and includes many colored photographs showing all the details of the author's techniques. There are lots of good ideas for the advanced gardener, as well as instructions for the beginner.

THE BEAUTIFUL FOOD GARDEN. Kate Rogers Gessert. Van Nostrand Reinhold. New York, New York. 1983. 264 pages; hardcover, \$24.95. AHS discount price, \$20.70 including postage and handling.

This unusual gardening book suggests that edible plants need not be relegated to a separate "vegetable garden," but can instead be incorporated into any flower bed. Many common and not-so-common edible plants are discussed, with special attention to their decorative features, their edible use and value, and their cultural requirements. A lengthy chapter on home landscape and garden design is worth the price of the entire book.

ROCK GARDENING

ROCK PLANTS FOR SMALL GARDENS.

Royton E. Heath. Collingridge Books. London, England. (3rd edition). 1982. 144 pages; hardcover, \$17.95. AHS discount price, \$15.90 including postage and handling.

COLLECTORS' ALPINES.

Royton E. Heath. Timber Press. Portland, Oregon. (2nd edition). 1983. 543 pages; hardcover, \$39.95. AHS discount price, \$35.50 including postage and handling.

ROCK GARDENING.

H. Lincoln Foster. Timber Press. Portland, Oregon. (Reprint edition). 1982. 466 pages; softcover, \$22.95. AHS discount price, \$21.00 including postage and handling.

Although these three books would appear to cover the same subject, in fact they do not. The first two books are British, and accordingly, almost all of the cultural information and plant lists are of use only to the knowledgeable gardener who can make the transition to American gardening conditions. Rock Plants for Small Gardens is specifically about trough or sink gardening, a method of growing alpine plants in large, shallow containers rather than directly in the soil of the garden. It is a gardening style usually reserved for the specialist collector, but one which is particularly applicable to the small urban garden. Collectors' Alpines devotes 170 pages to the general cultural needs of alpine plants and the special garden structures used for growing them. The remaining 360 pages are an encyclopedia of alpine plants and should be of infinite value to the rock garden enthusiast even if the plants are not grown in a special alpine house.

Finally, Rock Gardening is an American book that specifically covers the problems of growing alpine plants in the American garden. If you are a novice at rock gardening, then H. Lincoln Foster's book is essential. If you are already an enthusiastic grower of alpine plants, you will want to read all three books.

THE GARDEN IN AUTUMN AND WINTER.

Raymond Foster. David and Charles, Inc. North Pomfret, Vermont. 1983. 232 pages; hardcover, \$24.95. AHS discount price, \$21.20 including postage and handling.

The aim of this book is to extend the decorative season in the garden through the use of late fall and very early spring flowering plants as well as plants that remain ornamental throughout the winter. While the idea is very worthwhile and the suggestions are good, this is again a British book and gives no hint of true hardiness in the descriptions. In addition, most of the winter flowering suggestions are not very applicable to the United States. For the very experienced gardener this work may offer some new ideas, but for anyone else extreme caution is recommended.

LANDSCAPING

LANDSCAPE PLANTS FOR EASTERN NORTH AMERICA. Harrison L. Flint. John Wiley & Sons. New York, New York. 1983. 677 pages; hardcover, \$59.95. AHS discount price, \$51.85 including postage and handling.

LANDSCAPE PLANNING FOR ENERGY CONSERVATION. Garv O. Robinette and Charles

McClemmon. Van Nostrand Reinhold. New York, New York. 1983. 224 pages; hardcover, \$25.45. AHS discount price, \$21.00 including postage and handling. Both books are intended to serve as texts for students of landscape architecture, but will also be of interest to any advanced gardener involved in a medium- to largescale landscaping project.

Landscape Plants for Eastern North America deals with over 1,500 species suitable for growing in eastern North America, exclusive of the immediate Gulf Coast area and subtropical Florida. Excellent line drawings illustrate 500 primary species, clearly showing the scale and general habit of each plant both early in its life and at maturity. The author discusses seasonal interest, cultural requirements and problems related to each species, and provides descriptions of cultivars where applicable. This is not only a textbook but a valuable reference work for anyone involved with landscape plants.

Landscape Planning for Energy Conservation provides a clear treatment of the effects that climate and surrounding terrain and vegetation have on man-made structures. Many examples are large-scale site plans beyond the scope of the individual gardener; yet many examples of singlefamily dwellings are also given. While not of direct use to most gardeners, the information in this book would be extremely useful to anyone building a new home. —Gilbert S. Daniels

WHERE THE SKY BEGAN: LAND OF THE TALLGRASS PRAIRIE. John Madison. Houghton-Mifflin Company, 1982. 329 pages; softcover, \$13.95. AHS discount price \$13.75 including postage and handling.

This book provides a framework for understanding one tragically rare endangered biome—the tallgrass prairie. The book is a fascinating account of how the prairies shaped, and were in turn modified by, our pioneer ancestors, and is also a story about how a natural order eventually came to be dominated by the imperatives of a new human order.

The reader learns about the geology, biota

and climate of this vast region where fire and invading woodland were once the only suppressors. The natural equilibrium was shattered by the sodbuster and his plow, and in recent years the bulldozer, clay tiles and chain saws have virtually killed the productive prairie slough and protective stands of trees. The aesthetic and wildlife costs have been high—unwarranted ditching, draining, scraping and damming with public funds have in many ways destroyed our ability to use and enjoy the land.

Madison discusses what can be done to encourage prairie restoration and provides "how-to" guidelines for developing a backyard tallgrass plot. The author pleads for the establishment of a Prairie National Park in the Flint Hills of Kansas and stresses the need for more government support. Conservation activities of private groups are also highlighted.

The future of the tallgrass prairie is a matter of concern for all generations; it is not just a matter to be dictated by short-term, local economic interests. This book provides both intellectual challenge and spiritual renewal for the dedicated environmentalist. • —Jack DeForest, Ph.D.

Gilbert S. Daniels is the Immediate Past President of the American Horticultural Society. Jack DeForest, Ph.D., is a freelance economist living in Alexandria, Virginia.



Please send me the books I have checked below at the special AHS discount rates.

Woodland Plants	\$49.50
□ Garden Way's Joy of Gardening	\$14.20
The Beautiful Food Garden	\$20.70
Rock Plants for Small Gardens	\$15.90
Collectors' Alpines	\$35.50
Rock Gardening	\$21.00
The Garden in Autumn and Winter	\$21.20
Landscape Plants for Eastern North America	\$51.85
Landscape Planning for Energy Conservation	\$21.00
□ Where The Sky Began: Land of the Tallgrass Prairie	\$13.75

H	Enclosed is my check for books
H	for the total amount of \$
F	Please allow six weeks for delivery.
	Discount price includes postage. Virginia esidents add 4% sales tax.
N	Mail to: Deborah Harpster
	American Horticultural Society
Ξ.	P.O. Box 0105
N	Aount Vernon, Virginia 22121
S	hip to:
s	treet:
C	Sity:
	tate: Zip:

Improving American Gardens

mericans are strange people. We spend millions of dollars a year on mowers, vegetable seeds, fertilizers, pesticides, ingenious machines to do in weeds, and countless other pieces of horticultural paraphernalia, but we are not really gardeners in the full sense of the word. True, a number of us have mastered the technique, some would say art, of growing good tomato plants, in fact, to the point that in most parts of the country the word garden strictly refers to rectangular plots filled with vegetables arranged in tidy rows like soldiers at attention. Yet the growing of ornamental plants (as if all plants are not ornamental), much less their placement in relation to each other, is seen as quite another question. Such matters are consigned to what is imprecisely and often disdainfully referred to as the flower border, which as far as most of us are concerned, is tended by little ladies in clean denim who make dead floral arrangements and belong to the Beige Thumb Garden Club. According to this all-too-common image of gardening in America, real American men don't grow flowers, except perhaps dahlias or chrysanthemums with blooms the size of dinner plates.

Sadly lacking in our American view is the awareness that is in the placement, selection and combination of ornamental plants where the art of gardening lies. Not only are we unwilling to invest our time, energy and money in ornamental plants, but we also seem to lack the patience to select, study and experiment with them. If America is ever going to develop a strong horticultural tradition, it is to this aspect of gardening that we must turn our attention.

Visitors from overseas are sometimes disappointed with the gardens, public or private, they find in America. The parks in major cities of the East, designed for a more genteel century, are now one step removed from a jungle. In the Midwest

BY FREDERICK McGOURTY

and West, where there is more of a sense of order, if not law, parks are repositories for Victorian bedding schemes that have not improved with the years. Parks department landscapers are so fond of bloodred amaranthus and orange cockscomb that they sometimes skip the traditional buffer of grey-leaved plants such as dusty miller. A riot of color, indeed. An unkind visitor might muse that the American sense of violence extends even to the garden.

One only hopes that the wanderer from abroad-and the American bent on learning more about American gardeningwould include Golden Gate Park's 70-acre Strybing Arboretum in San Francisco and New York City's Wave Hill on his itinerary. The first is a big but tasteful mixture of both cool- and mild-climate plants, with false cypresses from Alaska growing near eucalyptus trees from Australia. Plants thrive in the San Francisco climate, and it seems they can't be killed there even with a pickax. The thoughtful arrangement of plants at the Arboretum is the West Coast's most effective public advertisement for horticulture.

Wave Hill has a handsome setting on a bluff overlooking the Hudson River in the northern reaches of New York City. This relatively small public garden (28 acres) is a treasure-trove of unusual plants artfully placed or allowed to roam with slight abandon. There are lovely combinations that change from year to year. One of them that is fairly constant consists of variegated liriope planted with maroon-leaved ajuga in a shaded area. This presents a flowering effect all summer long when viewed from a distance. Another combination I admired once at Wave Hill was a green-and-creamleaved ajuga as a ground cover under a dome-shaped dwarf Japanese holly, Ilex crenata 'Helleri'. The latter is a fine plant that unfortunately has been overused in contemporary suburban plantings. Its foliage is somber green most of the year and

needs contrast with something of lighter appearance, such as the variegated ajuga.

Gardens such as Strybing and Wave Hill, it seems to me, teach good design more effectively than do most botanic gardens and university arboreta, where the emphasis, more often than not, is on "collections." I have always been a bit suspicious of this term, because an assemblage of plants does not necessarily make a garden. This is as true in the public sphere as in the private. Alas, my own travels have included too many institution-run gardens that bear closer resemblance to rustic fields with randomly planted saplings hidden in the grass than to horticultural showcases.

Still, such displays are tremendously useful, provided the home gardener uses them wisely. They restore the perspective that can be distorted by a winter-long reading of nursery catalogues with their glowing, exaggerated descriptions of plants. If a tree or shrub happens to be a real canine of the plant world, the traits are apt to show up in the rigorous arena of the low-maintenance arboretum.

Some diamonds-in-the-rough survive in such gardens, too: the silverbell trees (Halesia carolina), lace-bark pines (Pinus bungeana) and monarch birches (Betula maximowicziana) that many people know only from descriptions in books. Occasionally, there is the fine touch as well, by accident or design: double file viburnums (Viburnum plicatum var. tomentosum) planted at the bottom of a hill so the visitor can better appreciate the upright flower clusters on horizontal branches; Japanese styrax (Styrax japonicus) on a knoll above a path so the bell-shaped flowers are seen from beneath; silver linden (Tilia tomentosa) growing at the edge of an open meadow so the wind exposes the glistening white undersides of the leaves.

Specialized areas within the larger framework of botanic gardens can, of course, be useful to the home gardener.



Barbara Gibson

So where does a new gardener turn to see examples of good design? . . . Often it is by chance, driving on an unfamiliar road. . . . Every once in awhile gems occur, even in front yards, and one must guard against driving off the road. There should be a horticultural no-fault clause.

The Synoptic Garden at Planting Fields Arboretum, Oyster Bay, New York is a substantial grouping of shrubs arranged more or less alphabetically. It is a surprisingly winning combination, and the visitor is able to quickly pick out woody plants he has read about in books or catalogues. Ideas on rock gardens are to be found by the score in the New York Botanical Garden's rock garden. Similarly, gardeners interested in Japanese gardens can benefit from a close look at the hilland-pond garden at Brooklyn Botanic Garden. As for cacti and other succulents, the finest large-scale arrangement in the country is at Huntington Botanical Gardens in San Marino, California. Plenty of other institutional gardens offer other special themes.

Other People's Gardens

So where does a new gardener turn to see examples of good design? A few landscape architects engage in it, and every so often a mall or office building has plantings that haven't come out of the dull evergreen mold of juniper, Japanese holly and mugo pine-or their mild-climate variations of pittosporum, photinia and podocarpus with a slather of mondo grass. Washington, D.C. is a joy to visit these days because of the imaginative plantings of Wolfgang Oehme and Jim Van Sweden, who have used ornamental grasses extensively and the more rugged sorts of herbaceous perennials such as Sedum 'Autumn Joy' or 'Indian Chief' to alleviate the cold pomposity of government buildings. It is nice to see some landscape architects interested in plants again instead of decks and other structures.

Basically, though, the new gardener must look to other home gardens if he wants to find refreshing examples of how to use plants. One is apt to learn far more this way than through the infrequently published, usually mediocre books on garden design that have appeared in the last 25 years. Goodness knows, there are plenty of disasters on the home garden scene, but at least here there is a better chance of finding imaginative use, exuberance, love, care, and sometimes just plain good design, which is not to be taken for granted anywhere. It helps to be a bit uninhibited, for gardening is a creative art, not a bureaucratic one.

How does one find such gardens? Often it is by chance, driving to work in the morning on an unfamiliar road and spotting an unusually attractive combination of shrubs or of textures. The combination of bold and refined foliage, light and dark, pleasing floral forms—this is what gardening is all about. It is matchmaking, as Vita Sackville-West once described it. There is seldom the danger of a bad automobile accident while driving this way, but every once in awhile gems occur, even in front yards, and one must guard against driving off the road. There should be a horticultural no-fault clause.

How else does one see private gardens of distinction? One good way is to take advantage of the tours associated with the various regional and national meetings of the American Horticultural Society and the American Rock Garden Society. I have seen some lovely, memorable gardens this way and have often come home chock-full of ideas to put to work in my own garden. There is no copyright on garden schemes or plant combinations. Initially, if you are unsure of your design abilities (and what creative person isn't?), it's hardly a felony to selectively crib. After awhile, you will gain confidence and begin to experiment. Yes, there will be a few failures along the path-that is what compost heaps are for. In our own way we can all be Rembrandts in the garden.

Try to travel, some years even in the high gardening season when you should be home dividing bee balm and pinching chrysanthemums. Your plants will survive inattention for a few weeks, and if they don't, why bother to grow them? Apart from the pleasurable task of pursuing beauty, it is important to see other gardens at their peak, not only to get ideas for your own but to have an idea of how yours stands.

The English Fix

Look at the world's great gardens with your own in mind. Don't come home with the notion of recreating Sissinghurst or Hidcote in your back yard, but from each fine garden you see there will likely be some ideas that apply to your own. A good notebook is one of the horticulturist's best tools, for memories are short and true beauty can temporarily blind. Analyze why particular garden arrangements and plant combinations work and others don't. Even in very good gardens there are effects that don't come off, and it is important not to have your judgment obscured because you have heard of a famous garden since childhood. Save the reverence for later. You are not a Moslem going to Mecca.

I am an Anglophile, and with years of experience I have even learned to drink tepid ale, eat bubble and squeak, and bear left at the roundabouts with my eyes wide open. But one of the barriers to the development of thriving American horticulture, it seems to me, is Anglomania. One expects this sort of Union Jack world view in Auckland, Victoria and Cape Town, but it is quite prevalent in the nicer neighborhoods of Shaker Heights, Santa Barbara and Wilmington, too. At garden club meetings the learned speaker usually speaks in worshipful tones about the patron saint of English herbaceous borders, Gertrude Jekyll (usually mispronounced as Jek-kel, as in Dr. Jekyl and Mr. Hyde, instead of Jee-kyl-but this does not matter much unless the club happens to have a Gertrude Jekyll Study Group that has really looked into such things). I confess that in my career as a nurseryman the clincher for the sale of a certain violet to a certain kind of customer is the remark that it happened to be Vita Sackville-West's favorite.

What does matter is for Americans not to follow too literally the plant recommendations, planting times and other pronouncements found in English gardening books, whether they are written by outstanding horticulturists or secondraters. (A curious notion exists here in the former colonies that there is no such thing as a second-rate English horticulturist.) The



Barbara Gibson

recommendations in these books are as misleading as a fun-house mirror, for the greater part of England has a winter climate like that of Norfolk, Virginia (U.S.D. A. Zone 8), where one may see an occasional palm. The cool English summers, on the other hand, are matched in the United States only by a few coastal areas in the Northeast and Northwest. Also, rainfall in England is spread more evenly throughout the year than in the States, though London receives less annual precipitation than New York.

Basically, England is a dandy place to garden, and a wide range of plants can be grown there that won't live for long in most parts of America, except along the Pacific Coast. Pity the innocent Illinois gardener who dreams of growing shrub veronicas (*Hebe*) from New Zealand because of the glowing descriptions of them in English gardening books, which, as often as not, may refer to them as perfectly hardy. Yes, but where? It is better to pay attention to the principles of gardening mentioned in English books than to the plants they recommend.

Books from Overseas

Do Americans read English gardening books? It would seem so, for more than half of the gardening books I received for review as an editor were imports, nearly all from England. Economics, that is, the cost of color plates and editing, makes it more enticing for the American publisher to distribute an English gardening book than to do their own with an American author. It is a rather small matter to print an extra few thousand copies of the English book for the American market.

A recent refinement has been the socalled international edition, to be sold in England and here. Virtually all of them emanate from England. I have worked on several of these editions myself but do not think that the genre succeeds as a rule. The United States happens to be a huge country with a very large variety of climates. It is hard enough to write a national gardening book, but it is exceedingly difficult, perhaps impossible, to do an international one with much meaning. But does it matter? Most such books are coffee-table volumes, not meant to be read, with pretty color pictures and nice to give Aunt Abigail at Christmas.

Yes, it does matter. There will be no distinctive new American horticultural literature until gardeners here begin to see through the imports. To the uninitiated, writing may seem a romantic, remunerative craft. The former is sometimes true; the latter is not. Probably fewer than a dozen garden writers in America make a decent go of it, and not many of these drive Bentleys.

Rather few who wrote about plants in past years did well either, but the country had more good garden writers a generation ago, when the breed really gardened: Montague Free, Norman Taylor, Ralph Bailey, the Rockwells, the Nehrlings, the Wisters. They were gardeners first, writers second. Thinking of a slightly earlier time, we probably won't see the likes again of Liberty Hyde Bailey—it is almost forgotten that there was a superb group of plantsmen who worked with him to produce the most eminently useful gardening publication of the century, the massive *Standard Cyclopedia of Horticulture*.

One of the saddest moments I have experienced was at a meeting of the Garden Writers Association, where a well-established scribe undiplomatically asked what a certain plant was, and it turned out to be a snapdragon. It is perhaps to his credit that he asked, but you wonder what actual gardening he does, not to mention what sort of information he passes along to readers. So we have many "researched" accounts today, to put it gently—California writers who have not been east of Lake Tahoe writing cultural recommendations for blueberries in Maine; New Yorkers who truly believe that the southern boundary of the United States is Staten Island, telling Southerners that Japanese honeysuckle is an attractive, easy-to-grow vine.

The more money from mega-corporations that flows into horticulture (and in case you haven't noticed, there has been a considerable amount of late), the worse this situation is apt to become. Standardization is desirable for profit margins, but it is not necessarily good for gardens. One hopes that the modest increase in regional gardening books in the last several years is not just a death-bed reaction to this growing standardization.

Specialists, Buffs and Freaks

But enough nostalgia. Today is the age of the specialist. There are hosta growers, hemerocallis buffs, iris freaks. They certainly are growers, but are they gardeners? Some are, but the monotony of huge numbers of just one kind of plant suggests a nursery, not a garden. In Kansas one tires even of wheat seen against the horizon. Yes, it is beautiful in its own way, but enough is enough. It is diversity of form that makes a garden.

There are many attractive new cultivars, thanks to the specialist. Some 980 "new" daylily cultivars were registered in one recent year by the American Hemerocallis Society alone. But what thought has gone into their garden uses or to determining which ones are, in fact, good garden plants? And no one seems to ask if there is a need for new ones. The name game has made a mockery of the cultivar concept and can lead to horticultural confusion. Pity the new gardener who gets caught up in it, particularly if he has the notion that a \$25 plant is better per se than a \$5 one. Not surprisingly, many nurserymen have learned the marketing principle, that is, if there is difficulty selling a plant for \$5, the price should be raised to \$10, not dropped to \$2.50.

The idea of planned obsolescence has also trickled down into horticulture. Who on earth, or at least on American soil, would like to have "obsolete" cultivars of peonies, daylilies and hostas that will go on living in the garden without disturbance for another 25 or 50 years? Certainly not the nursery industry, though there may be a few mossbacks among older gardeners. Exciting things are happening with each of these plant groups, but it doesn't mean we should all run home and redo the garden. All too often there is no garden to redo, and the new gardener is almost at a loss deciding which cultivars to begin with, despite the existence of plant society lists of favorites and some "test" gardens for particular groups. Time, perhaps, will sort out the rash of new cultivars.

Nurserymen and Architects

I recently asked a friend who is a respected nurseryman what he thought would be central to the improvement of American gardening. He quickly replied that there could be no strong American horticulture without a strong nursery industry. He is a mild, courteous man who has received awards from a number of groups, and the bitterness of his tone took me aback, although the essence of his remarks came as no surprise. Physical labor, he remarked, is something Americans consider vulgar. It is all right to jog or play tennis, but if the labor has a purpose other than slimming the waistline or cleaning cholesterol from the arteries, it is demeaning. More of an irritant to my friend, however, is that people regard the growing of plants as something not to be taken seriously. The friendly nurseryman is always there if you want free advice on anything from termite control to growing bigger salvia. And it's perfectly all right to use as much of his time as you see fit, even at the peak of his spring season, while you go and buy your annuals at a benefit given by the church bazaar. A common notion is that one is a nurseryman for the pleasure of it, and that is the real recompense.

Contrary to what the reader may think, I do have a few friends who are landscape architects. They grit their teeth when I tell them I am writing a new article, and a few months after publication we are on speaking terms again. My quarrel is not with them as much as it is with the dreary monotony of plants used in contemporary landscaping. Opportunities have been lost, and the plantings around a senior citizens' development in New Jersey aren't much different from those surrounding a McDonald's in Seattle or a savings and loan association in Little Rock.

I asked my architect friends what they felt should be done to improve gardens. One response, of course, was to hire more landscape architects. Another, which I found more interesting, was for Americans to learn patience. Impatience is even more a part of our lifestyle than the microwave oven (whose invention, incidentally, emanates from it). We have instant mashed potatoes, aluminum siding that can hide a ramshackle house immediately and planes that can get us from Washington to Paris in several hours if we want to get away from it all quickly.

We are used to quick results, so why not instant gardens? I know what the architects are talking about. They are dealing with people who often have been quite successful in another field, one where time is of the essence and where most things can be subservient to the clock, if not the stopwatch. But if the concept of instant gratification is misapplied in the garden it can wreak havoc: the nine Pieris planted side by side where five would be better: the fast-growing trees planted, though nearly all of that ilk are trashy, weakwooded and short-lived; the sparse, firstyear perennial border that the homeowner fills in with the gaudiest annuals he can obtain because his architect seems so unconcerned with the fleeting nature of life. The architect does what he can, but it is disturbing to hear the cry of a thirty-yearold, "I'll be old and gray before that tree does anything." Architects have a lot of Type A clients, and a certain number of these won't make their way to retirement, so maybe it's best to bend a bit and give partial gratification, while explaining that it will be necessary to return in a couple of years to clear the jungle. Solace for the architect is to cry all the way to the bank.

One spring awhile ago I designed and installed several perennial borders for a well-to-do client. They were of considerable length, and I was relieved that for their future care a paid gardener would be in attendance. I set the plants a bit closer than I would in my own garden, knowing that the owner wanted quick results, but I didn't plant them so close as to make the plan self-defeating in two years' time. The borders were coming along quite well, with 'Pacific Giant' delphiniums and black snakeroot (Cimicifuga) two feet tall by early May, before much growth had really occurred. To my surprise the owner called one day and said, "But I really wanted an English border with plants six feet tall in the back." I replied, "Madam, I am giving you something more important-an American garden." 0

Frederick McGourty is a designer of perennial gardens, nurseryman and lecturer. He served as editor of the Brooklyn Botanic Gardens Handbook series for fourteen years and is now owner of Hillside Gardens in Norfolk, Connecticut.

Foliage Favorites

TEXT AND PHOTOGRAPHY BY PAMELA HARPER



Yucca filamentosa 'Bright Edge'.

ew plants are in flower for longer than two months, and two weeks is nearer the mark for most. Foliage plants earn their place for half the year, and a few the whole year long. Many also have beautiful flowers. What more could one ask? Perhaps that they are of easy culture and don't fall prey to the many ills our gardens are heir to. That's a tall order, but one that's met by plants sold (probably incorrectly) as Yucca filamentosa, or Adam's needle. Y. filamentosa has tough, untearable, swordlike leaves that form stout, trunkless clumps less than three feet high. A white pencilling edges each leaf, and this peels back at intervals into

silken, threadlike curls or filaments—hence the name *filamentosa*.

My collected plant bears its creamy, waxen bells at the tip of a stout stalk towering to nine feet. However, most plants sold as Y. *filamentosa* have softer, nonimpaling leaves, less showy filaments, and flower spikes less than four feet high, including three cultivars called 'Golden Sword', 'Bright Edge' and 'Starburst'. 'Golden Sword' has leaves striped and striated primrose yellow, with the broader yellow stripes towards the middle of the leaf. 'Bright Edge' has the colors reversed. 'Starburst', also called 'Variegata', has rosettes of shorter, broader leaves—more daggers than swords—each broadly edged with pale cream flushed with pink. This one—a New Zealand introduction I think may be less hardy than the others; it has not yet flowered for me.

Yuccas need sun and don't object to dry, infertile soil. Y. filamentosa is U.S.D.A. Zone 5 hardy, and the leaves of 'Golden Sword' or 'Bright Edge' spiking through the snow are a cheery sight on a January day. Plant goldthread cypress, Chamaecyparis pisifera 'Filifera Aurea' or the smaller 'Golden Mop', within the same sweep of the eye, and you'll have forsythia gaiety through the winter months.

Pulmonaria 'Mrs. Moon' begins its sixto 10-month sojourn (varying with the climate) in earliest spring-by the weather, not the calendar, which in Zone 8 means late February or March. Stems clad in greymottled, pixie-eared leaves bear a long succession of coral pink flowers fading to blue before shriveling neatly away, leaving the spray of mixed pink and blue unmarred by dead heads. Each three-quarter-inch corolla, champagne glass shaped with a scalloped rim, is clasped in a calyx glittering with silken hairs. A basal rosette of foot-long, mottled leaves follows the flowers and remains ornamental until the advent of really cold weather; in Zone 8 it is more or less evergreen but shabby for a month or two preceding flowering time.

Physicians once believed that a plant's appearance held clues to its medicinal properties, the so-called "doctrine of signatures." Curative qualities were ascribed to lungwort because of its blotched leaves, which were thought to resemble diseased lungs. But not all lungworts are spotted. Some, such as P. angustifolia, with blue flowers, and P. montana (formerly P. rubra), with shrimp pink flowers, have plain green leaves. So does a plant with creamy yellow, tubular flowers marketed as "pulmonaria lutea" (which isn't a lungwort at all but a comfrey, Symphytum sp.). Two handsome kinds to watch out for (neither of which are yet readily available) are P. saccharata 'Argentea', with silvery white leaves, and P. longifolia, with lance-shaped, grey-spotted leaves.

Experienced gardeners come to recognize clues to cultivation, among them that grey- and hairy-leaved plants are adapted to sunny sites. With lungworts, which are drought- but not sun-resistant plants, this is misleading; they will grow in quite dry shade, but the leaves wilt if hot sun strikes them, even when the soil is amply moist.

If you like yellow variegated aucubas, then you'll probably also appreciate *Ligularia tussilaginea* 'Aureo-maculata', or



Pulmonaria 'Mrs. Moon'.



Hosta sieboldiana 'Frances Williams'. RIGHT: Athyrium goeringianum 'Pictum'.

leopard plant, which sells on sight to flower arrangers. Each large, glossy-green, rounded leaf is coin-dotted bright yellow. The prettiest patch I've seen was in dappled shade combined with blue bugleweed.

Hostas go dormant in autumn and reemerge quite late in spring. Make virtue out of necessity by underplanting them with early daffodils. No genus is richer in handsome foliage plants, and the United States now leads the field in the introduction of new cultivars. The old Hosta undulatafor years the best seller-remains one of the most distinct, each curly, pointed leaf liberally spread with butter yellow. To maintain its variegation, lift big clumps and discard those portions showing too much green. Another old-timer, H. sieboldiana 'Elegans' (also called Blue Giant), yields few divisions and has been in short supply. However, modern propagating

techniques are changing that, and there'll be enough of its great, quilted, glaucous leaves for everyone. Make the leaf less blue, add a yellow edge, and you'll have 'Frances Williams', voted number one in a Hosta Society poll. *H. undulata* has graceful stems of lavender flowers; *H. sieboldiana*, chunkier spikes of white satin bells.

Hostas can endure a lot, but do best in partial shade and a soil rich and moist but not sodden-just the conditions enjoyed by slugs. Hostas, slugs' favorite dish on a smorgasbord of plants, too often end up as full of holes as Swiss cheese. Over the years I've tested many suggested remedies-each progressively less gentle than the last-from pleading with them to go away, to spreading sand or ashes around (supposedly painful to their soft bellies), to leaving saucers of beer for them to die happily in, to the night hunt with flashlight and jar of salted water. I suggest routinely applying commercial bait to plants that are proven magnets to slugs.

It is an interesting phenomenon that Oriental species of a plant tend to be more ornamental than their European or North American counterparts. And so it is with ferns. In the genus Athyrium, no other can hold a candle to A. goeringianum 'Pictum', the Japanese painted-fern. The purple stem of each broad-based, tapering frond is feathered with silver-sheened, purple-veined leaflets. Painted-fern is easy to grow in the eastern United States but temperamental in England. It obviously prefers sunny summers to overcast ones, as its grey foliage suggests, but it does need protection from scorching afternoon sun. It is drought tolerant if it can root deeply, but needs frequent watering if it must compete with surface-rooting trees. In my own garden it grows at the foot of a large camellia, facing east, and is underplanted with snowdrops. The only snag with such doubling up is that both are disturbed when one must be divided, but neither the fern nor the snowdrops need dividing very often.

The word pictum, meaning painted, is a name encountered again with Arum italicum 'Pictum'. This Jack-in-the-pulpit relative is sometimes sparing with its hooded flowers and stocky, late-summer spikes of scarlet berries. However, the handsome leaves more than make up for this and are doubly welcome because they appear in autumn. It is Zone 7 hardy, and though the leaves bow low in obeisance to frost, they stand up as proudly as before once the weather warms. A ribbon of green so dark it approaches black—frames a wavy, spear-shaped leaf checkered in dark green, silver and cream. Part shade is needed,



and given moist, rich soil, the tuberous roots spread fast enough that leaves can be spared for the covetous hands of flower arrangers. If growing *A. italicum* from seed, don't be disgruntled by the plain green leaves of seedings; while the ugly ducklings may turn out to be swans when fully fledged, seed sources aren't always reliable. If thirdyear plants are still green, toss them out and try again. *A. italicum* 'Marmoratum' isn't nearly as handsome (the larger leaves are only faintly marbled grey) and is also more vulnerable to frost.

If your garden is too cold for paintedarum, or if you lack the rich, moist soil, don't feel deprived-Cyclamen hederifolium is hardier (U.S.D.A. Zone 6). In fact, few plants better tolerate dry, root-filled shade than this plant, which is often sold as C. neapolitanum. Furthermore, none has lovelier leaves, intricately patterned in greens and greys, and arriving in autumn to carpet the ground into summer. The word hederifolium means ivy-leaved, but there are ivies and ivies. For ivy buffs, the one C. hederifolium most resembles in size. shape and patterning is Hedera nepalensis 'Marbled Dragon'. Cyclamen hederifolium's leaves are preceded, in about September, by a profusion of miniature florist's cyclamen in pink or white. Plant the tubers shallowly, and be sure you put them the right way up; they root from the sides, not the bottom (which is usually smooth and rounded), any protuberances coming from the top. Once established, there will be seedlings by the hundreds, and these will flower the third (sometimes the second) year.

Southern wild ginger, Asarum virginicum (formerly Hexastylis virginica), has leaves that are of similar texture and coloring to those of ivy-leaved cyclamen, but are heart-shaped instead of angular, a bit larger, and held in clumps instead of a flat carpet. Wild gingers tolerate dry shade but prefer a deeper, moister soil. The flowers, resembling little olive jars, would be nothing to write home about even if they weren't tucked out of sight under the leaves. However, in the Southeast the leaves give yearround beauty, getting progressively less evergreen towards their U.S.D.A. Zone 6 hardiness limit.

There are so many plants for shade: Alchemilla mollis, valued for the way dewdrops and rain spangle the folds of the rounded leaves; the 'Burgundy Glow' bugleweed in beet red, cream and green; variegated Solomon's seal . . . but let's move out into the sun.

Who hasn't admired the velvety clumps of mullein or flannel weed (Verbascum thapsus) gone wild in the meadows and often self-seeded into gardens? Salvia argentea has bigger, more silkily silver, cotton-coated rosettes. It is a hardy perennial but usually short-lived, being vulnerable not so much to cold as to sodden summers and soggy winter soils. Branched stems of white or pale pink flowers tower over the leaves in early summer, looking very much like clary sage, Salvia sclarea. I've read that clumps live longer if flowers are removed, but if started early indoors, S. argentea grows fast enough to be worthwhile as an annual. Try it with curly-leaved purple perilla, Perilla frutescens 'Crispa', for contrast.

For more finely wrought silveriness, buy the artemisia sold as *Artemisia versicolor* (meaning variously colored), a name both incorrect and absurd for this curly, frontof-the-border perennial resembling a huddle of silver wire netting. It is either *A*. *splendens* or one of its kith and kin, but you probably won't find it under that name.

Prickles notwithstanding, thistles have their protagonists. You'll find the Scotch thistle, Onopordum acanthium, in some of the finest gardens. The bull thistle, Cirsium vulgare, is also sometimes called Scotch thistle; this, too, is a handsome plant but very invasive. Onopordum acanthium selfseeds abundantly, but most of the seedlings come up quite close to the parent plant. It is biennial or monocarpic (dying after flowering). In spring the clumps of palest grey leaves have the sheen of fine satin. In the second year, candelabras of winged, spiny stems and typical purple thistle flowers are sculpturesque against the sky. For a somewhat similar effect, the cardoon, Cynara cardunculus, might be preferred where it is hardy (Zone 9), especially by those who favor edible ornamentals. (ardoons resemble artichokes, but the edible part is the leaf stalk. This makes a colossal clump (about six feet square) of arching, grey-green, incised and spiny leaves, and is best grown by itself as a specimen plant, not mixed into a border.

Either you like variegated foliage, or you don't. Even if you don't, you'll probably like the forms of *Iris pallida* 'Dalmatica' (which itself has better foliage than most modern hybrid bearded irises) called 'Aurea-variegata' (sometimes sold as 'Zebra') and 'Argenteo-variegata'. The first is striped yellow, the second striped white. The pale blue flowers can't compete in beauty with modern kinds, but the flowers are there for a week or two, and the leaves, throughout the growing season.

Finally, I recommend Houttuynia cordata 'Variegata', with the warning that in the moist, humus-rich soil it likes, it is invasive. So striking a plant has to be forgiven this fault, and giving away chunks to its admirers (nearly everyone who sees it) keeps it in check. Each leaf is patterned in green, yellow and bright pink, which alone would be enough, but it also bears dainty, four-petaled, waxy white flowers in late spring on stems approaching two feet in height. My plants prefer light shade, but where summers are not as long and hot, it does well in full sun. •

Pamela Harper is a frequent contributor to American Horticulturist. She is the owner of Harper's Horticultural Slide Library in Seaford, Virginia.

Passionflowers

Passionflowers are among the most interesting—not to mention unique and extraordinary—of all plants. They are also easy to grow in warm situations, as well as easy to start from cuttings or seed.

Often called passion vines, most of the 400 or so species are climbers, though the genus Passiflora also contains a few shrubs and trees. Most members of the genus are native to the Americas, although a few exceptions are found in Asia and Australia. They climb by means of tendrils in the leaf axils, and the flower peduncles are also axillary. The fruit-yellow, red, orange or purple-is edible in most species and is commonly sold in tropical American markets. Because of its widespread popularity, the fruit is frequently transported long distances to market. Some species of passionflowers have narcotic and sedative properties, and the stems and leaves are often dried for use in folk medicine.

There is interesting variation from one species to another. Leaves may be ovate, entire or two-winged. Most garden varieties have palmately lobed leaves that are smooth-edged or serrate, and shiny or velvety. The stems may be angled or round. The elaborate floral structures include large, striking coronas of filaments that fill the center of the flat flowers: or, in some instances the corona may be inconspicuous in the company of colorful petals. The corona may consist of one circle of filaments or a series of several circles.

Butterflies of the Heliconiidae family only lay their eggs on passion vines. In Florida the zebra butterfly, Heliconius charitonus, is often seen around these vines, its black and yellow stripes

TEXT AND ILLUSTRATIONS BY KATHLEEN CRAWFORD



Passiflora caerulea, blue passionflower.

making it alternately conspicuous and invisible as it shows brightly or merges with bars of sunlight and shadow. In other areas of the country where passionflowers grow, the decorative Gulf fritillary butterfly, Dione vanillae, flutters around the colorful vines. Occasionally the caterpillars are numerous enough to be pests; however, they are usually harmless and inconspicuous, and one notices only the lovely orange butterflies with metallic, silvery reverses on their wings.

Probably the hardiest passionflower is the herbaceous *Passiflora lutea*, with its small, three-quarter-inch flowers. It grows wild from Florida, north to Pennsylvania and west to Illinois.

Much more decorative, and hardy as far north as New Jersey, is the "maypop," *P. incarnata*. It is a rampant vine with pretty, two-inch flowers with decorative coronas, followed by two-inch, yellow fruit.

An old garden favorite is P. caerulea or blue passionflower, a native of Argentina and Brazil. It is hardy in the Southeast, in southern California and in parts of the British Isles. Leaves, which are divided into five or seven lobes. are glabrous. Flowers are flat with short tubes and have greenish white petals and sepals. The beautiful and intricate floral center consists of the stalk of stigmas and stamens, and the wonderful surrounding corona of multiple blue-purple and white filaments. P. caerulea is a moderately sized vine, somewhat lacy, but durable and drought resistant. There are various cultivars and hybrids; one is 'Constance Elliott', which has ivory white petals.

Pink and blue passionflower,

P. X alatocaerulea, called Passiflora pfordtii by some nurseries, is a hybrid whose seed parent is P. alata by pollen of P. caerulea. Leaves are threelobed, like P. alata. The flowers are large and exceptionally lovely, with striking, multiple purple and white coronas. Petals are pink. Occasionally a flower of this hybrid will have six petals and six sepals, instead of the usual five each with which most passionflowers come equipped. Some of the flowers are fragrant, like parent P. alata, while others are not. This lovely vine seldom sets seed. but it is easy to grow from cuttings about 10 inches long, taken nearly any time of the year and rooted in sand. P. X alatocaerulea is a garden favorite and the passionflower that is most frequently sold at nurseries. Its flowers have been used in the manufacture of perfumes. It is free-flowering, with flat, short-tubed flowers opening every day all summer, and with a scattering of flowers at other times of the year as well. This hybrid grows 12 to 15 feet tall or more but is not rampant. The stems are angled.

P. mollissima, commonly called pink passionflower, is one of several pink species. It is the most common of all passionflowers, and is among the most satisfactory and durable. Widespread in its Andean homeland, this lovely vine grows to altitudes of 12,000 feet and will withstand several degrees of frost. It is a large vine with beautiful, longtubed flowers that hang down in rich profusion. Coronas are small, but the light pink flowers look beautiful against the rich green leaves, which are serrate, three-lobed, and vary in size from rather small near the branch tips to as long as eight inches. Flowers, on hanging peduncles and often in axillary



pairs, are followed by fruit that is egg-shaped and silvery green turning to pale orange. P. mollissima produces abundant edible fruit in California as well as in the tropics. In South America the fruit is made into a drink called karuba; in Australia, where it is raised commercially, it is called banana passion fruit. Hawaiians, too, think it has a banana flavor and call it banana lilikoi. P. mollissima is naturalized in several places outside South America, including Hawaii, where it grows profusely in the cool, foggy, tree-fern forest on the slopes of the great volcanoes.

P. peduncularis flowers are like those of *P. mollissima*, except that they have short tubes and are pure white.

P. manicata, red passionflower, is splendidly bright and free flowering. It is the red species most often seen in California. Easy to grow from cuttings, it makes a large vine of richly shining, green, three-lobed leaves, against which the bright red or coral red flowers stand out in brilliant profusion. The shorttubed flowers are centered with small but striking coronas of short, purple filaments, plus some greenish filaments within the tube. Usually found draping garden walls and climbing trees, this vine is still rather unusual, even though it has been grown in gardens for many years. It is a native of Colombia, Venezuela, Ecuador and Peru. Fruit is a yellowgreen, with seeds in pulp, like other passionflowers.

There are also several other splendid, red-flowering passion vines: P. coccinea, found in Florida and Louisiana; P. jamesonii, long-tubed, like P. mollissima; P. X exoniensis, which is a hybrid of P. antioquiensis and P. mollissima; and P. vitifolia and P. antioquiensis (formerly P. van-volxemii), having bright red flowers with short tubes. P. foetida, dawn

passionflower, has a wide distribution in South America and can even be found along the shores of the Galapagos Islands. Other common names include running pop, love-in-amist and wild water lemon. It is naturalized in black lava rocks in Hawaii and forms a small, light vine. The leaves are said to emit an unpleasant smell when crushed. The flowers are delicately exquisite creations, with fringy, lavender and white corona rays in several series that nearly conceal the white and lavender petals. These lovely flowers must be enjoyed in the morning hours, as the flowers close again before noon unless it is overcast or rainy. Buds, flowers and fruit are enfolded in bracts finely lacinated like green lace. Poha jam is made from the red fruit. (Poha is Hawaiian for

any fruit that has "squeezeout" seeds.)

Passiflora mollissima, pink passionflower.

Noteworthy among the many other passionflowers is P. quadrangularis, which has curiously twisted and curled, purple corona filaments and red petals. Its very large, eightto-twelve-inch yellow fruit-the granadilla-is very popular in Mexico and Central America. Almost as popular is P. edulis, which has purple fruit. Both of these rather tender vines are raised commercially as far away from their South American homeland as Australia.

P. laurifolia has oval, entire leaves and yellow fruit about the size and color of a lemon. Because it is rather watery and insipid compared to a lemon, it is called water lemon in Jamaica and other West Indian islands. The flowers of *P. laurifolia* have petals that are white marked with red, and a corona of three series of filaments that are purple and white.

We have raised passionflowers in Californiain both our first garden, which is 38 years old, and our new, five-year-old garden-for many years, and we have found that they are durable, easy to grow and easy to propagate. We discovered, for example, that 10-inch cuttings can be rooted in sharp sand, out-of-doors, in gallon cans. They respond well to some water in California's dry summer, but wellestablished, large vines of P. caerulea, P. mollissima and P. manicata can get by with little or no water all summer, if necessary. Unfortunately, gophers have a passion for passionflowers, so keep a sharp lookout for those pests, or plant your passion vines in large pots.

Growing the vines in large pots with supporting trellises can be a splendid answer to raising passionflowers in colder climates; not only are the pots decorative, but the passionflowers can be summered out-of-doors, and the vines can be pruned back to a reasonable size for bringing inside when the weather turns cold. The plants will bloom profusely during the late summer and early fall, and will appreciate a rest from October until December or January. Keep plants in full sun, but slowly diminish watering and do not fertilize. The soil should be kept on the dry side, but should never be allowed to dry out completely. When signs of growth become evident in the early spring, repot if necessary and resume watering. An early spring pruning will also help force branching and encourage more blooms. 0

Kathleen Crawford is a garden writer and a botanical illustrator whose drawings have appeared in *American Horticulturist*.



The Glass CHowers



The Blaschka glass flowers are so lifelike, it is difficult to distinguish the live specimen from the glass model. ABOVE: Meadow lily, *Lilium canadense*, photographed in the wild. RIGHT: The lily's glass counterpart, housed in Harvard's Botanical Museum.

BY MARGARET PARKE

n a blustery spring day, after checking the vegetable and flower seedlings growing in boxes on my windowsills, I put away watering cans and fish emulsion, and started out on a pilgrimage. Mecca, in this case, was the Ware Collection of Blaschka Glass Flowers at Harvard's Botanical Museum.

Driving northward along the back roads (which seemed more harmonious with the spirit of my mission than turnpikes), I searched for signs of the wildflowers that would shortly deck roadsides, meadows and woodlands. It was still too early, and only evergreen trees, deciduous bare branches and melting, dirty snowdrifts winter's remnants—spotted the countryside.

Once inside the red brick museum building on Oxford Street in Cambridge that houses the glass flowers, the season advanced miraculously. If, as some say, the Garden of Eden is irrevocably lost to modern society, here was a paradise of eternal spring and endless summer where plants bloomed, insects pollinated and fruit hung heavy on the bough day and night, regardless of the weather.

Old-fashioned cherry wood cases held starflowers, violets, rue anemones, lady's slippers, asters—all the flowers of one's childhood—and many others, including orchids, hibiscus and cacti. One case held a breathtaking marsh marigold, *Caltha palustris*, its yellow petals glistening as if they had just been sprayed by some rushing brook. The delicate white flower of another favorite, bloodroot or *Sanguinaria canadensis*, was embraced by its single, lobed leaf. It was easy to imagine that it had just been transplanted from a shady glen.

No two people who come to see the glass flowers (about 200,000 come each year) carry away the same impression. Yet whether one is a plant lover, an art fancier, a student or a tourist, he or she is sure to enjoy the collection. Not only are the glass plant models unique, they are also beautifully formed and impeccably accurate. Scientists have described them as a marvel of science in art, and a marvel of art in science. The epithet has stuck.





nearly 4,000 plant models come to be? Who were the gifted craftsmen who fashioned each model by hand? What were the glass-modeling methods they used?

In the late 1880's Professor George Lincoln Goodale, founder and first director of Harvard's Botanical Museum, was searching for an appropriate botanical display for his new museum. He wanted a permanent exhibit, one that would have academic value and still show the beauty and vitality of the plant kingdom. Several models of sea animals made of glass had been acquired by another of Harvard's museums for its zoological display. When Goodale saw them, he was impressed and decided to visit their creators—Leopold Blaschka and his son, Rudolf—at their home in Hosterwitz, near Dresden, Germany.

The Blaschkas' home, which contained the glassworking studio of the two men, was a substantial building of wood and stone construction, typical of German country houses. At the time of Goodale's visit, the Blaschkas were working on models of marine invertebrates for museums throughout Europe, and Goodale could now view a larger sampling of their work. In particular, he noticed a vase on the mantle holding some stunning, lifelike orchids that Leopold had made years earlier for his wife. Before Goodale left, he convinced the Blaschkas to make sample plant specimens in glass, and to ship them to him at Cambridge.

When the glass models arrived some months later, they were shattered—damaged by customs officials who had inspected the shipment and had then nailed the case shut. Even so, the broken pieces were astonishing, and Goodale knew that he had taken the right tack. He was able to obtain financial support for his project from Mrs. Elizabeth C. Ware and her daughter, Mary Lee Ware. Mrs. Ware later formally presented the collection to Harvard as a memorial to her late husband, Dr. Charles Eliot Ware, a Bostonian doctor and a Harvard alumnus.

As it turned out, the collaboration between Harvard and the Blaschkas was to last for 50 years. Although the elder Blaschka died in 1895, Rudolf continued work on the collection until, his energy expended, he retired at the age of 80 in 1936. He died two years later without ever having seen his life's work assembled in Cambridge.

When Leopold was alive, he and his son worked long hours at their craft, bringing to it the dedicated passion of religious zealots. They lavished superb skill, patience and devotion on each leaf, stem, petal and fruit of the thousands of plant models they created. They were constantly experimenting with different types of glass, each time selecting the one whose qualities best suited the particular plant model they were portraying-a cactus with spines to be spun of glass, or a mountain laurel, Kalmia latifolia, with leathery leaves to be shaped from heavier glass. They pulled and worked the molten glass with simple tools-ordinary pincers and tweezers-into the desired shape. Whalebones, quills and fine brushes were used to create details, such as cobweb veins on leaves, or nectar guidelines on petals.

At first, Rudolf, who accomplished most of the color work, used a process known as "cold painting"; that is, a paint consisting of gum or glue or both, plus mineral pigments, was applied for the colored parts. After his father's death, however, Rudolf devised a different technique: tinted, powdered glass was brushed on, then annealed to the base coat under high heat for a more satisfactory and permanent finish. The annealing process was used to preserve the color and form of the models.

During the 41 years in which Rudolf worked alone, he was under constant pressure due to the phenomenal amount of work required to complete each six-month consignment. Professor Goodale and Miss Ware often suggested that he take on an assistant. But Rudolf, whose family tradition of glassworking could be traced back to the 15th century, would say, "If you will send me someone who has generations of artists in glass behind him, who will

A glass model of *Echinocereus engelmannii* looks just like a cactus growing in the wild. The models were removed from their museum cases for these stunning photographs.

begin at the age of ten and work ten hours a day for 10 years, then I could begin to teach him." Unfortunately, the Blaschka glassworking tradition abruptly came to an end when Rudolf, who was childless, died in 1938.

The Ware Collection as a whole provides an excellent overview of the plant sciences and has proven remarkably accurate in botanical detail. The models' accuracy was put to a test early on by Walter Deane, president of the New England Botanical Club from 1908 to 1911, who examined 16 specimens from the collection under a magnifying lens and compared them with his own herbarium specimens. In every instance the glass models copied the exact details of the original live plants.

After a rigid inspection of Aralia spinosa (commonly called devil's-walking stick or angelica tree), Deane said, "In this cluster, with flowers so small that I counted of buds, blossoms and developing fruit from 2,500 to 3,000. Yet every flower has its five petals, and five alternating stamens with long filaments." Deane found the under parts of the flower clusters to be equally as accurate. He concluded that the botanical accuracy of the complex inflorescences and even their degree of pubescence were almost beyond belief. Deane's conclusion is not surprising, considering that the two Blaschkas had both a sound training in and knowledge of the natural sciences; Rudolf was an expert in mid-European flora and Baltic fauna, while Leopold was the founder of the art of representing natural history subjects in glass.

Richard Evans Schultes, present director of the Botanical Museum, could be cast as the archetypical botanist. A world authority on hallucinogenic plants, Schultes spent 12 years in the Amazon jungles studying plants before coming to his present post at Harvard in 1953. He has been lecturing ever since, and shows paternal concern for his students as well as for the glass flowers. Schultes feels it is fitting that the "quintessential" botanical teaching tool is located at Harvard, where botany was first taught on a college level in this country.

"We don't have sumptuous greenhouses where our students can study plants," he said. "But we have a grand compensation for this—the glass flowers. Here students can find representatives of the entire plant



The showy blossoms of *Iris versicolor* look remarkably real rendered in glass. The book *The Glass Flowers at Harvard*, described in the Sources section on page 34, provides a complete story and description of these spectacular models.

kingdom in bloom at one time and under one roof. Even in greenhouses plants are usually in bloom for only a short period."

According to Schultes, Harvard's Arnold Arboretum has a greenhouse, but most of the work is done outside. Reflecting on the high heating costs involved in running today's greenhouses, he noted that perhaps it is just as well that the botany department does not have fancy greenhouses to maintain.

The glass specimens in the Ware Collection run the gamut of the plant kingdom. Represented are 164 families and 780 species of temperate and tropical flora native to North America. Each life-size model is surrounded by satellite models that reveal various plant parts, greatly enlarged for easy study. Usually a cross section of the plant's ovary is shown. The plant specimens are arranged in an orderly fashion, from primitive plants to the more advanced families, to demonstrate the path of evolution.

One can see nature's plan unfold by following the sequence of the exhibit, beginning with the primitive nonflowering plants, the cryptogams. Among the first plants to appear on the earth over three billion years ago, cryptogams include algae, fungi, liverworts, mosses and ferns.

Tucked into the cryptogam section is a special exhibit showing the fascinating life cycles of these primitive plants. Visitors, for example, can view the life cycle of a fern, consisting of two generations: a freeliving, sexually independent, gametophyte generation, which develops after the ripe spore falls to the ground; and a sporophyte generation, which is the adult fern as we know it. To aid us along this complicated road, the Blaschkas have rendered a glass model of a spiral sperm cell, magnified 2,000 times, so that we can see the minute hairs that the cell uses to lash itself through the water to the archegonium of a neighboring prothallus.

The next step along the evolutionary path in this glass herbarium is the gymnosperm collection, represented by such plants as pine, hemlock, spruce and juniper. The graceful ginkgo tree, with its fan-shaped, emerald green leaves, occupies a prominent showcase in this section.

The angiosperms, the next group of plants in the Ware Collection, are comprised of about 250,000 species. The two great groups of angiosperms—the monocotyledons (for example, grasses, lilies and orchids) and the dicotyledons (including delphiniums, lupines, cacti, and coffee and tea plants)—are represented here.

The orchids, the most advanced of the monocotyledons in the evolutionary sense, make up the largest family in the plant kingdom, with about 30,000 species. Of the glass flower orchids, showy lady's-slipper, *Cypripedium reginae*, is the Blaschka jewel that attracts the crowds.

An overwhelming 200,000 species of plants comprise the dicotyledon division. The daisy family, Compositae, is the most advanced evolutionary group of plants yet to appear on earth. A bank of cases against the wall in this section contains dahlias, goldenrod, asters, marigolds, cosmos and lettuce.

Up to this point, a peripatetic tour of the Ware Collection has introduced us to those plants that have been most important in terms of providing food, clothing and shelter for civilizations throughout history. In addition to these riches, there are visual studies of other biological phenomena.

A special display of 64 glass models centers on fungal diseases that attack fruits of the Rosaceae family—apples, pears, peaches and strawberries, in particular. Brown rot and apple scab are shown in various stages of development on the fruit. The fruit forms are marvelous and represent a departure from the glassworking techniques used by the Blaschkas for their other models; some of the large, heavy fruit is made of blown glass, reinforced and strengthened with wire.

According to Schultes, the most popular exhibit demonstrates the sundry means of pollination. Rudolf Blaschka worked on these models from 1924 until he retired in 1936. During this time his scientific and glass-modeling talents were at their best. We are treated to the antics of bees with pollen grains stuck to their heads, backs and legs, sipping nectar from sweet violets (Viola odorata), Scotch broom (Cytisus scoparius), scarlet runner (Phaseolus coccineus, formerly P. multiflorus) and red larkspur (Delphinium nudicaule). An evening butterfly (Zygaena) places its proboscis into a disk floret of a bachelor'sbutton (Centaurea cyanus), exposing the immature stigma covered with pollen.

Here, too, is a visual "quick study" of the spectacular symbiotic relationship between Yucca filamentosa and the pronuba moth, captured in glass. This yucca can only be fertilized by the pronuba, which, in turn, needs the plant to complete its own life cycle.

Amidst the delights of this glass garden

paradise, a note of alarm has been sounded recently. Some of the glass flowers will soon be 100 years old, and with the aging process have come problems. Sadly, Rudolf Blaschka was mistaken when he thought that the annealing process would make the glass models last forever, barring any sort of violence. Many models have been slowly, but irreversibly, deteriorating. The surface colored glass is pulling away from the base glass and, in some cases, pulling the underlying glass with it. It was not until 100 models were removed from their cases to be photographed recently that the pervasiveness of the condition was noticed.

As one moves through the exhibit area, crumbled glass can be seen in some of the showcases, lying on the mounting boards where it has fallen. There are also broken leaves and other damaged flower parts. Such sights are distressing, and it is easy to understand how Professor Goodale must have felt on that day long ago when he received the first deliveries from the Blaschkas and opened a box of broken glass.

Experts say the deterioration of the models is due to fluctuating humidity (especially lowering humidity), which causes the surface colored glass to contract and separate from the glass underneath. Installation of an air conditioning system, they claim, would do much toward stabilizing the humidity and preventing further damage. Schultes has discovered that this would entail other expensive construction as well, not only for efficiency, but to ensure that the old museum building complies with fire laws. The collection also needs to be cleaned, as dust that has accumulated over the years has now left a thin, greasy film on the glass flowers, dulling their luster. Furthermore, new, airtight, well-lighted cases are needed to keep the collection in good condition.


So far there has been no money available for these purposes. Fund-raising efforts, including an exhibit of 22 models at Steuben Gallery in New York City in 1976, are still under way. Ironically, the glass flowers—the "flowers that never fade" have become an endangered species.

Near the turnstile on the way out, a graceful branch of apple blossoms—still in the freshness of bloom—tempts one to linger in the glass garden, to ruminate on the passage of time and beauty. **6**

A Blaschka model of pitcher plant (*Nepenthes sanguinea*) exhibits amazing botanical detail, from the hairy wings of the pouch to the long tendrils that aid the plant in climbing.

Margaret Parke is a free-lance writer and photographer whose articles have appeared in Organic Gardening and Westchester magazines as well as the New York Times.





Las Palmas Altas

BY MAIRE SIMINGTON

... a happy rural seat of various view: Groves whose rich Trees wept odorous Gums and Balm, Others whose fruit burnisht with Golden Rind Hung available.... —John Milton

–John Milton Paradise Lost I n Paradise Lost, John Milton described the Garden of Eden as a place that had a "palmy hillock" and "flow'rs of all hue." This lush, pastoral garden was cooled by gentle breezes and filled with lilting bird song.

It's a setting which, transposed into present time, would aptly describe Las Palmas Altas, a three-and-a-half-acre desert oasis nestled into the cactus-studded, rockstrewn side of Camelback Mountain in Phoenix, Arizona. This modern-day Garden of Eden was conceived more than 20 years ago by the late John Holmes Rhuart and his sister and brother-in-law, Nancy and Joseph Shirley, to surround their comfortable home on the mountainside.

"We envisioned the garden as a quiet and separate enclave that could exist as a world of its own," explained John Rhuart, a retired bank executive and self-taught







FAR LEFT: A sitting area in the lower garden surrounded by bougainvillea and nasturtiums. TOP LEFT: Partially shaded by palms, the swimming pool glistens in the Arizona sun. Mosaics on the bottom of the pool give the illusion of swimming fish. LEFT: Tall palm trees tower over the garden and home, which were named after them. ABOVE: Buttercups, *Ranunculus* sp., deck paths and walkways throughout Las Palmas Altas.

horticulturist. "I also wanted a tropical garden where I could grow orchid trees (*Bauhinia* sp.), bougainvillea and *Jacaranda* trees. To accomplish this, we had to provide an area that was as frost-free as possible." High shade as well as frost protection are provided by tall palms, olive and eucalyptus trees, oleander and arborvitae.

Rhuart was a collector of plants and landscaping ideas from the many spectacular gardens he and his family visited throughout the world. In addition to tropical plants, Rhuart collected exotic specimens from South Africa, Italy, Australia, South America and even humid New Zealand. Today, Las Palmas Altas is a showcase of tropical plants interspersed with semi-tropical and arid-region vegetation demonstrating the compatibility of flora from many regions. Because he was so fond of the terracing he had seen in the magnificent gardens of South Africa, Rhuart decided to incorporate this type of design into his own landscaping theme. The rocks used in the garden were hauled in as the mountain road that now winds around the home was chiseled into existence. Other rocks were used to contain the soil and prevent it from sliding down the steep grade as part of the mountain was scooped out to build the home.

Winding walkways surrounded by rocks were painstakingly placed as the terraced garden was being built. Today the yard has some 50 winding terraces spaced at irregular intervals, like the contours of a piece of crushed newspaper. Partly because of this unevenness—and partly because the head gardener, Joe Flores (who has been with the family for more than a quarter of a century), prefers to water flowers individually—a drip irrigation system has not been installed. All plants are still hand watered.

While the terracing project was impressive in scope, the most herculean task was transplanting 36 mature palms from the old Rhuart childhood home some 15 miles away. Rhuart and the Shirleys were so fond of the tall palms that they named their new homestead, Las Palmas Altas, after them.

The palms, each weighing several tons and many over 60 years old at the time, were brought in two at a time on long, flatbed trucks. All but one survived the move, which even the modest Rhuart admitted "was one of the most difficult tasks I've undertaken." In total, it took about four years to complete the terracing and transplanting.

Other mementos of the childhood home



were incorporated in the landscaping at Mrs. Shirley's request, including a massive, white cement fence (dismantled into sections and then reassembled piece by piece), a hitching post and a lattice-covered teahouse.

From the street, which winds around above the house, the view down into Las Palmas Altas looks like a jungle valley where verdant growth and tall trees hug a steeply cut wedge of earth. At almost any time, the otherwise tranquil rhythm of rustling leaves is punctuated by the thrashing of quail, the soft cooing of mourning doves and the high-pitched chirping of sparrows.

The terraces marking the entrance to this desert Eden are filled with hundreds of saucer-shaped buttercups (Ranunculus sp.) and iridescent, jewel-toned anemones. The Persian or turban buttercup, (R. asia-





TOP: Statice and buttercups thrive in the sandy, porous soil of this desert garden. ABOVE LEFT: A blossom from an orchid tree, Bauhinia sp. ABOVE RIGHT: Nasturtiums figure in the plantings throughout Las Palmas Altas. BOTTOM LEFT: Desert spoon, Dasylirion wheelerialso commonly called bear grass or spoon flower-is native to west Texas and Arizona. BOTTOM RIGHT: A nasturtium peeks from between the leaves of Agave americana, commonly called century plant or American aloe. Tom Campbell's photographs courtesy of Phoenix Home/Garden.

Fom Campbell

mo

ticus), two species from New Zealand (*R. buchananii* and *R. lyallii*) and the 'Tecolote Giant' strain thrive in the sandy, porous soil of Las Palmas Altas. Each spring the single- and double-flowered, multi-hued flowers burst forth from the parched earth to splash bright color over the rough, muted brown beds.

Planted among the 3,000 buttercups are 1,500 anemones, including the semi-double 'St. Brigid' and 'De Caen' as well as its mixed strain 'Creagh Castle'. Providing further floral interest are velvety, sky blue Dutch iris, as well as bright, purple-eyed, trailing African daisies (Osteospermum fruticosum) and various colorful annuals, such as petunias, statice, alyssum and stock.

The colorful display flows from the entry garden to the adjacent main rose garden, to the east of the house. Although the two gardens are separate, the sweep of blossoms gives a unified look to the front of Las Palmas Altas.

Moving from the riot of spring and summer color, the visitor is soothed by masses of greenery surrounding the entrance to the home. A large schefflera and a gracefully weeping queen palm (*Arecastrum australe*) drape the entryway as Algerian ivy (*Hedera canariensis*) clings to its walls. The calming, green foliage provides a smooth transition to the subtle surprises that are to be found in the large garden to the rear of the home. As in Eden, there are plants and views to delight the senses at every turn.

One of the first surprises occurs along the walkway to the back porch. Here, many kinds of vegetation provide a dense ground cover: wild violets with their deep green, heart-shaped leaves; purple-heart (*Setcreasea pallida* 'Purple Heart'); English ivy; and inch plants (*Fittonia* sp.). A few patches of 'White Emperor' tulips grace the walkway in spring. Toward late spring an acanthus (or bear's-breech) blooms, its jagged, jade green leaves spreading like a flounced skirt around its purple-tinged flower spike.

These plants thrive outdoors even in Arizona's intense summer heat and sunshine, because they are protected and shaded by sweeps of magenta-colored bougainvillea vines. This is one plant that has been liberally sprinkled throughout the landscape. From any vantage point in the garden one or more of these vines hang lazily, framing the view with their colorful, tissue paperlike bracts.

To the rear is a densely-shaped yet airy patio. Star jasmine and the feathery, twotone foliage of heavenly bamboo (*Nandina domestica*) cloak the patio posts. Large pots of geraniums (both Martha Washingtons and the 'Sunbelt' cultivars), cascading petunias, amaryllis and *Clivia* add color to the pastoral setting. An unexpected surprise is the collection of potted succulents that thrives alongside more tropical plants.

The view from the patio to the garden below is always lovely. During the spring it is even more magnificent, when thousands of richly hued yellow, red and orange, crinkle-petaled nasturtiums spill over the rocks and dirt path walkways. There are also mounds of lavender lantana and clumps of rose-colored verbena that cling to the hillside.

It is this view, which resembles a Monet painting, that is said to have inspired part of the restoration of Monet's Garden at Giverny on the Seine. Mrs. Gerald van der Kemp, who was commissioned to restore the garden, was impressed by the large number of nasturtiums at Las Palmas Altas. She used these flowers liberally in the newly completed Monet garden there.

The path winding down from the patio to the garden and pool is lined with plants of unusual texture and form. To one side is a bed of almost surrealistic-looking kalanchoes, an organ-pipe cactus (*Lemaireocereus thurberi*) and a desert spoon (*Dasylirion wheeleri*). Planted amongst these are yellow bird of paradise (*Caesalpinia gilliesii*) as well as mesquite and palo verde trees. Night-blooming cereus snakes its way through several of these trees in search of support.

Rhuart always loved cacti and succulents. Although a few fine specimens are scattered throughout Las Palmas Altas, he directed much of his energy with these plants toward improving the collection of the nearby Desert Botanical Garden, which he helped found in 1935.

Rhuart also donated many rare flower seeds to the Garden. However, to delight the discerning viewer, he planted a few unusual South African natives in his own yard as well. On close observation, one can find cape daisy or monarch-of-the-velt (*Venidium fastuosum*), *Ixia* and *Watsonia* (commonly called corn lily and bugle lily, respectively), and orange and yellow *Sparaxis tricolor*.

Passing many of these specimens, the path eventually meanders down to the swimming pool. Even here surprises await the unsuspecting visitor. Under the glimmer of the water surface, red and yellow mosaics give the illusion of fish flitting their tails as they swim along the sides of the pool.

Tucked between the pool and the side rose garden is the lattice teahouse. It is covered by a sprawling, yellow Lady Bank's rose, *Rosa banksiae*, and partially shaded by a Western catalpa, *Catalpa speciosa*. The enclosure houses a lily pond, where glistening orange and pinto goldfish dart from underneath one waxy lily pad to the next. On occasion, a racoon ambles down from the mountainside to play bandit, skillfully scooping its prey from the pond.

The path continues to wind through high, shaded areas, where it feels cool even in Phoenix's 110-degree summer heat. Bees and hummingbirds seem to be in perpetual motion here, drawing nectar from aloe vera (A. barbadensis) blossoms and fairy-duster,(Calliandra eriophylla). Further along the path, Mexican honeysuckle, Justicia ghiesbreghtiana, and chuparosa, J. californica, are also frequented by these airborne creatures. Among the birds' favorite plants are several mature black mission fig trees, date palms and apricot trees, the fruit of which they begin to poke at as it becomes sweet and succulent.

As the path winds back up to the front of the house, it passes other desert natives such as desert willow, *Chilopsis linearis*, and *Lysiloma thornberi*, commonly called fern of the desert, although it is actually a member of the pea family. It also passes by one of the family's prized specimens, an *Alyogyne huegelii* from Australia. A member of the mallow family, this shrub has large, lavender blossoms that resemble those of the hibiscus.

Past the entryway, the path leads to a stone and boulder stepway to the adjacent main rose garden, which is marked by a variegated oleander. It is here that most of the more than 100 roses are planted. Rhuart treated them—many with such respected names as 'Tropicana', 'Command Performance', 'Song of Paris' and 'Allspice'—as old friends.

At one end of the garden is an old cottonwood stump that has been decoratively covered with turquoise blue copper rocks from Oracle, Arizona. Framing a wall to the south of the rose garden is a wisteria and an exquisite orange trumpet vine, *Campsis radicans.*

Noting the remarkable feat of combining so many diverse plant forms and landscape styles, one of Rhuart's friends called the style of the garden one of "studied carelessness." The effect is calming, an Eden in the desert. "I have melded together many plants to create this garden," Rhuart explained, "and now I share it with others who are gardeners at heart." **0**

Maire Simington is a free-lance writer and the Garden Editor for Phoenix Home/Garden.

PRONUNCIATION GUIDE

The accent, or emphasis, falls on the syllable that appears in capital letters. The vowels that you see standing <u>alone</u> are pronounced as follows:

- i-short sound; sounds like i in "hit"
- o-long sound; sounds like o in "snow" a-long sound; sounds like a in "hay".
- a-long sound, sounds like a in hay

Acanthus mollis ah-CAN-thus MOLL-iss A. sativus a. sa-TEE-vus A. sylvestris a. sil-VES-triss Agave americana ah-GAV-ee a-mer-i-KAN-ah Alchemilla mollis al-che-MILL-ah MOLL-iss Aloe barbadensis AL-oh-ee bar-ba-DEN-sis Alvogyne huegelii al-yo-JYNE-nee who-GEL-ee-eye Aphelandra squarrosa aff-el-LAND-ra squar-ROS-ah Aralia spinosa ah-RAIL-ya spin-OSS-ah Arecastrum australe are-ee-CAST-rum aw-STRAL/STRAIL-ee Artemisia splendens ar-tem-EES-ee-ah SPLEN-denz A. versicolor a. verse-i-COL-or Arum italicum AIR-um i-TAL-i-cum Asarum virginicum as-AR-um ver-JIN-i-kum Asystasia gangetica ass-i-TAY-see-ah gan-JET-i-ka Athyrium goeringianum ah-THIGH-ree-um gair-rinj-ee-AY-num



FOR GARDEN-TYPE PEOPLE

Famous Swiss pruners, English Thatched Bird Houses, Danish Dibbles, German Garden Tools, Iowan Digger Trowels, even British snail bail holders, and much, much more. If you are a keen Gardener, my new 48 page catalog is well worth 50+ Send check, coin, even stamps to WALT NICKE, Box 667A, Hudson, NY 12534

Barleria cristata bar-LER-ee-ah kris-TAY-ta B. lupulina b. lew-pew-LY-na Bauhinia bough-HIN-ee-ah Beloperone guttata bell-o-per-O-nee goo-TAY-ta Betula maximowicziana BET-yew-la max-i-mo-wicks-ee-AY-na Caesalpinia gilliesii see-sal-PIN-ee-ah GILL-eez-ee-eye Calliandra eriophylla cal-i-AND-ra era-o-PHYL-la Caltha palustris CAL-tha pah-LUSS-tris Campsis radicans CAMP-sis RAD-i-kanz Catalpa speciosa ka-TAL-pa spee-see-O-sa Centaurea cyanus cen-TAW-ree-ah sy-AN-us Chamaecyparis pisifera kam-ee-SIP-er-us pi-SIFF-er-ah Chilopsis linearis kill-OP-sis lin-ee-AY-riss Cimicifuga sim-i-si-FOO-ga Cirsium vulgare SIR-see-um vul-GARE-ee Crossandra infundibuliformis cross-AND-ra in-FUN-di-bule-i-FORM-iss C. nilotica c. ni-LOT-i-ca C. pungens c. PUN-jinz Cyclamen hederifolium SYKE-la-men/SICK-la-men head-er-i-FOL-ee-um C. neapolitanum c. nee-ah-poll-ah-TAY- num Cynara cardunculus sigh-NAR-ah car-DUNK-u-lus Cypridedium reginae sip-ri-PEE-dee-um REJ-in-ee Cytisus scoparius si-TEE-sus sko-PAIR-ee-us Dasylirion wheeleri dasa-LEER-ee-on WHEEL-er-eye Delphinium nudicaule del-FIN-ee-um new-di-CALL-ee Echinocereus engelmannii eh-kah-no-SARE- ee-us ENG-el-mon-ee-eye Fittonia gigantea fit-TONE-ee-ah ji-GAN-tee-ah F. verschaffeltii var. argyroneura f. ver-SHAFF-elt-ee-eye are-jeer-o-NEW-ra F. verschaffeltii var. pearcei f. ver-SHAFF-elt-ee-eye PEARCE-eye Halesia carolina HALES-ee-ah ca-ro-LY-na Hebe HEE-bee Hedera canariensis HEAD-er-ah canary-EN-sis H. nepalensis h. nepal-EN-sis Hemigraphis hem-i-GRAPH-iss Hexastylis virginica

hexa-STY-liss vir-GIN-i-ka

HOSS-ta see-bold-ee-AY-na H. undulata h. un-dew-LAY-ta Houttuynia cordata who-TY-nee-ah cor-DOT-ah Hypoestes phyllostachya hy-po-PES-tees phy-lo-STAKE-ah Ilex crenata EYE-lex kren-AY-ta I. decidua i. de-CID-you-ah I. laevigata i. lee-vi-GAY-ta I. serrata i. ser-A-ta I. verticillata i. ver-tis-ill-AY-ta Iris pallida EYE-ris PAL-id-ah I. versicolor i. ver-si-KOL-or Ixia ICKS-ee-ah Jacaranda jack-ah-RAN-da Iacobinia carnea jay-co-BIN-ee-ah CAR-nee-ah J. mohintli j. mo-HINTEL-eye Justicia betonica jus-TICK-ee-ah/jus-TEES-ee-ah bet-ON-i-ca J. brandegeana j. bran-DEJ-ee-ay-na J. californica j. kal-i-FORN-i-ka J. carnea j. CAR-nee-ah J. ghiesbreghtiana j. gees-BRET-ee-ah-na J. spicigera j. spiss-i-JEER-ah Kalmia latifolia CALM-ee-ah lat-i-FOL-ee-ah Lemaireocereus thurberi lee-mair-ee-o-SEAR-ee-us THUR-ber-eye Ligularia tussilaginea lig-u-LAIR-ee-ah tuss-i-la-GIN-ee-ah Lilium canadense LIL-ee-um can-ah-DEN- see Lysiloma thornberi lie-sih-LOAM-ah THORN-ber-eye Nandina domestica nan-DEE-na dough-MES-ti-ca Nepenthes sanguinea ne-PENTH-theez san- GWIN-ee-ah Onopordum acanthium on-o-POR-dum ah-CAN-thee-um Osteospermum fruticosum oss-tee-o-SPERM-mum fru-ti-KO-sum Pachystachys coccinea pak-i-STACK-us cock-SIN-ee-ah P. lutea p. LOO-tee-ah Passiflora alata pass-i-FLOR-ah al-AY-ta P. X alatocaerulea p. ah-la-toe-see-RULE-ee-ah P. antioquiensis p. an-tee-qui-EN-sis P. caerulea p. see-REW-lee-ah P. coccinea p. cock-SIN-ee-ah P. edulis p. ED-yew-liss P. X exoniensis p. exon-ee-EN-sis P. foetida p. FEE-tid-ah P. incarnata p. in-car-NAT-ah P. jamesonii p. JAMES-son-ee-eye P. laurifolia p. laur-i-FOL-ee-ah P. lutea p. LOO-tee-ah P. manicata p. man-i-CAYT-ah

Hosta sieboldiana

P. mollissima p. moll-ISS-i-ma P. peduncularis p. ped-unk-you-LAIR-iss P. quadrangularis p. quad-rang-you-LAIR-iss P. van-volxemii p. van-vol-EX-ee-mee-eye P. vitifolia p. vit-i-FOL-ee-ah Perilla frutescens pear-ILL-ah fru-TESS-enz Peristrophe hyssopifolia pera-STROPH-ee hiss-op-i-FO-lee-ah Phaseolus coccineus phase-ee-O-lus kok-SIN-ee-us P. multiflorus p. mul-ti-FLOR-uss Pinus bungeana PY-nus bun-jee-A-na Pulmonaria angustifolia pull-mon-AIR-ee-ah AN-guss-ti-FO-lee-ah P. longifolia p. lonj-i-FO-lee-ah P. montana p. mon-TAN-ah P. rubra p. REW-bra P. saccharata p. sack-ar-AY-ta Ranunculus asiaticus ra-NUN-kew-lus ays-ee-AT-i-kuss R. buchananii r. bu-KAN-an-ee-eve R. lvallii r. lie-ALL-ee-eye Rosa banksiae RO-za BANK-see-ee Ruellia rue-ELL-ee-ah Salvia argentea SAL-vee-ah ar-JEN-te-ah S. sclarea s. SCLAIR-ee-ah Sanchezia nobilis san-CHEZ-ee-ah NO-bil-iss S. speciosa s. spee-see-O-sa Sanguinaria canadensis sang-gwin-AY-ri-ah can-ah-DEN-sis Sedum SEE-dum Setcreasea pallida set-CREE-see-ah PAL-id-ah Sparaxis tricolor spar-AX-iss TRY-col-or Styrax japonicus STY-rax ja-PON-i-kus Symphytum sim-PHY-tum Thunbergia alata thun-BERGE-ee-ah al-AY-ta T. coccinea t. cock-SIN-ee-ah T. erecta t. ee-REC-ta T. fragrans t. FRAY-grenz T. grandiflora t. grand-i-FLOR-ah Tilia tomentosa TILL-ee-ah toe-men-TOE-sa Venidium fastuosum ven-ID-ee-um fast-ooh-O-sum Verbascum thapsus ver-BASS-kum THAP-sus Viburnum plicatum var. tomentosum vy-BUR-num ply-KAY-tum toe-men-TOE-sum Viola odorata vy-O-la/vee-O-la o-door-AY-ta Watsonia wat-SON-ee-ah Yucca filamentosa

YUCK-ah fill-ah-men-TOE-sa

Send me Burpee's free 1984 garden catalog!

Burpee

Gardens

198

I want your full-color garden catalog describing more than 1,800 vegetables, flowers, trees, shrubs, bulbs, and garden aids. (If you ordered from Burpee in 1983, your new catalog will be sent to you automatically in January.)

Since 1876, Burpee has been developing new vegetable and flower varieties that are easier to grow *and* more productive. Your satisfaction is guaranteed or your money back any time within a year. Special discount for ordering early.

Burpee

W. Atlee Burpee Co. 2034 Burpee Building, Warminster, PA 18974

Name ______ Address

City _____

©W. Atlee Burpee Co. 1983

CATALOGUE GARDENERS

Zin

State_

In the lush mountains of North Carolina are our fields & greenhouses filled with hardy herbaceous perennials, selected trees & shrubs & our own native wildflowers.

Gardeners first & last, our commitment is to grow the best of the new introductions as well as the old favorites. We take pride in our mountain-grown plants, & we harvest them carefully so they will arrive looking fit & ready to grow. You deserve quality & we grow it. Send \$2 (refundable with your first order) for our Spring catalogue. You will also receive our Fall edition

when it becomes available.

& Nursery

Holbrook Farm

Route 2, Box 223B, 4017 Fletcher, NC 28732

Better Seeds From the North

At Johnny's Selected Seeds, up here in Albion, Maine, we develop some of the finest, hardiest vegetable and flower seeds you can buy.

A Decade Of Research

For over 10 years, Johnny's Selected Seeds has been supplying avid gardeners like yourself with seeds...hardy, dependable varieties that perform in the most difficult climates and short growing seasons. Imagine how well these seeds will do in your garden.

Our professional staff continuously tests all of our seeds for vitality and germination. Our standards are higher than the U.S. Government's, and we guarantee that our seeds will perform in your garden, to your satisfaction.

Famous Catalog

Our catalog, famous for the vast amount of gardening information it holds, is almost more of a manual than a catalog. It will make you a better gardener. Once you see our catalog you'll know why gardeners, beginning and advanced turn to Johnny's Selected Seeds as the most reliable and informed supplier of garden seeds.

Won't you write for your FREE copy today?

FREE CATALOG

Please send my FREE copy of Johnny's Selected Seeds 1984 catalog.
0
Name
Address
Town
StateZip
Johnny's Selected Seeds Box 100, Albion, Maine 04910

SOURCES

THE ACANTHUS FAMILY

Members of the Acanthus family mentioned in this month's "Strange Relatives" are available from the following nurseries. Plants

- Country Hills Greenhouse, Route 2, Corning, OH 43730, catalogue \$2.50, has an extensive list of Acanthus family members, including 13 of the 14 species mentioned in the article.
- Kartuz Greenhouses, Inc., 1408 Sunset Drive, Vista, CA 92083, catalogue \$1.00, lists *Justicia* and seven species and cultivars of *Thunbergia*.
- Logee's Greenhouses, 55 North Street, Danielson, CT 06239, catalogue \$2.50.

Seed

- J. L. Hudson, Seedsman, P.O. Box 1058, Redwood City, CA 94064, catalogue \$1.00.
- Thompson and Morgan, P.O. Box 100, Farmingdale, NJ 07727, catalogue free.

DECIDUOUS HOLLIES

Deciduous hollies should be available from well-stocked nurseries and garden centers in most parts of the country where they can be planted. They are also available from the following mail order sources. **Plants**

- Louisiana Nursery, Route 7, Box 43, Opelousas, LA 70570, catalogue \$1.00.
- Winterthur Plant Shop, Winterthur Museum and Gardens, Winterthur, DE 19753, catalogue free.
- Seed
- J. L. Hudson, Seedsman, P.O. Box 1058, Redwood City, CA 94064, catalogue \$1.00.
- F. W. Schumacher Co., 36 Spring Hill Road, Sandwich, MA 02563, catalogue free.

FOLIAGE FAVORITES

The following companies offer excellent selections of the plants mentioned in Pamela Harper's article.

Plants

- Busse Gardens, 635 East 7th Street, Route 2, Box 13, Cokatom, MN 55321, catalogue \$1.00.
- Garden Place, 6780 Heisley Road, Mentor, OH 44060, catalogue free.

- Louisiana Nursery, Route 7, Box 43, Opelousas, LA 70570, catalogue \$1.00.
- Wayside Gardens, Hodges, SC 29695, catalogue \$1.00.


White Flower Farm, Litchfield, CT 06759, catalogue \$5.00.

Seed

- Thompson and Morgan, P.O. Box 100, Farmingdale, NJ 07727, catalogue free.
- Cyclamen hederifolium (formerly C. nepalensis) is available from Nichols Herb and Rare Seeds, 1190 North Pacific Highway, Albany, OR 97321, catalogue free, and Siskiyou Rare Plant Nursery, 2825 Cummings Road, Medford, OR 97501, catalogue \$1.50.
- Asarum virginicum (formerly Hexastylis virginica) is available from Woodlanders, Inc., 1128 Colleton Avenue, Aiken, SC 29801, catalogue \$2.00.

GLASS FLOWERS

The Botanical Museum of Harvard University, which houses the Glass Flowers collection, is located on Oxford Street in Cambridge, Massachusetts. It is open to the public every day of the year except New Year's, July Fourth, Thanksgiving and Christmas. Hours are Monday through Saturday, 9:00 a.m. to 4:30 p.m. Sunday hours are 1:00 to 4:30 p.m. General admission to the University Museum (including "Glass Flowers") is \$1.50 for adults, \$.50 for children. Admission is free to all on Mondays.



The stunning photographs of the glass flower models accompanying Margaret Parke's article are just a small sample of those found in *The Glass Flowers at Harvard*, a recently published book on the collection, written by Richard Schultes, Director of the Botanical Museum, and William Davis, Keeper of Scientific Exhibits. Over 80 of the fragile models from the Ware Collection were carefully removed from their cases and photographed for the book. The result is a spectacular display of full-color photographs of these lifelike models. The photographs are arranged by families, and each is accompanied by a description of the plant. The book also includes a history of the collection.

The Glass Flowers at Harvard, which retails for \$15.95, is available at a special discount price of \$14.95 (including postage and handling) to AHS members. To order a copy write Deborah Harpster in care of the Society.

IMPROVING AMERICAN GARDENS

Gardeners planning to travel to New York or California should include the following gardens recommended by Fred McGourty on their itinerary. Phone or write for more information, hours and admission fees before planning your trip.

- Strybing Arboretum and Botanical Gardens, Ninth Avenue at Lincoln Way, San Francisco, CA 94122, (415) 661-1316.
- Huntington Botanical Gardens, 1151 Oxford Road, San Marino, CA 91108, (213) 792-6141.
- Wave Hill, 675 West 252nd Street, Bronx, NY 10471, (212) 549-2055.
- Planting Fields Arboretum, Planting Fields Road, Oyster Bay, NY 11771, (516) 922-9200.
- Brooklyn Botanical Gardens, 1000 Washington Avenue, Brooklyn, NY 11225, (212) 622-4433.
- The New York Botanical Garden, Bronx, NY 10458, (212) 220-8700.

PASSIONFLOWERS

Passionflowers are available from the following sources.

Plants

Country Hills Greenhouse, Route 2, Corning, OH 43730, catalogue \$2.50.

Kartuz Greenhouses, Inc., 1408 Sunset Drive, Vista, CA 92083, catalogue \$1.00.

Logee's Greenhouses, 55 North Street, Danielson, CT 06239, catalogue \$2.50.

Seed

- J. L. Hudson, Seedsman, P.O. Box 1058, Redwood City, CA 94064, catalogue \$1.00.
- Steve Pirus, P.O. Box 693, Westminster, CA 92683, catalogue free.
- Thompson and Morgan, P.O. Box 100, Farmingdale, NJ 07727, catalogue free.

	HORTICULTURIST
	Imprinted with a wood cut illustration and type in " ©1b German " from an 18th Century text on European wild plants, this T-shirt makes an excellent clothing idea in the garden, in the greenhouse, or on a field expedition. Contact us for Clubs with 12 orders or more for FREE club names or logos on the back.
	Printed in green on beige high quality, 50/50 blend, short sleeve sportswear.
HADE D WORM WOOD	Send check or money order for \$7.95 plus \$1.75 for postage and handling to: MID-TOWN TRANSFER P.O. Box 2786 Greenville, S.C. 29602
	Please indicate style, size and quantity:

WORK WEAR

ity tate	Zip	Card
		WAT
		in ye
ENT		Des
1	S C C	

A ENDIVE

Please Print)

Name.

Address

B RUBARB

C NICHT

WATER-LILIES in your garden.

Mastercard

□Visa

ture

Lilypons catalogue features everything needed for your garden pool, including the pool.

Lilypons Water Gardens

Waterlilies, Lotus, Aquatic plants, Goldfish, Scavengers, Koi Fiberglass garden pools, PVC pool liners, Sweeps, Filters, Pumps, Lights, Statuary, Books and much more.

New colorful Lilypons catalogue and seasonal mini catalogs, \$3.00.

Name	LILYPONS WATER GARDENS	
(Please print) Address	1512 Amhort Road P.O. Box 10 P.O. Box 188	
City	Lilypons, Maryland 21717 Brookshire, Texas 77423 (301) 874-5133 (713) 934-8525	
State	YES, Please send me the new color-	
Zip	ful Lilypons catalogue and seasonal mini catalogs. I enclose \$3.00.	

GARDENER'S MARKETPLACE

CLASSIFIED AD RATES:

50¢ per word; \$10.00 minimum per insertion. 10% discount for three consecutive insertions using same copy. Copy must be received two months prior to publication date. Send orders to the attention of Cindy Weakland, American Horticultural Society, Mount Vernon, Virginia 22121. Or call (703) 768-5700.

APPLE TREES

Granny Smith, Ozark Gold, Yates, Fuji, all adapted to the South. We guarantee our trees to be clean, healthy stock, 4 ft. tall, semi-dwarf. The rootstock mm111 is tolerant of a wide range of growing conditions. \$10.00 ea. Ppd. Minimum TWO per order. FRUITWOOD NURSERY, Box 303A, Molena, GA 30258. ATTN: Paul Vignos. Order 9 get 1 FREE.

AUSTRALIAN WILDFLOWER SEEDS

Rare, selective, collection. 200 species of brilliant, AUSTRALIAN WILDFLOWERS. Planting guide with order. Books available. Send two International Postal Reply Coupons for descriptive lists. BUSHLAND FLORA AUSTRALIAN SEED SPECIALISTS. Box 118, Scarborough 6019, Western Australia.





THE AVANT GARDENER

"DIFFERENT, EXCITING, GREAT FUN TO READ—for the gardener who wants to get more out of gardening!" Subscribe to THE AVANT GARDENER, the most useful, most quoted of all gardening publications. Every month this unique news service brings you the newest and most practical on-going gardening information—new plants, products, techniques, with sources for every item, plus feature articles, special issues. Now in its 14th year. Awarded the Garden Club of America Medal for outstanding achievement in horticulture. Special to new subscribers, \$10 for a full year. Sample copy \$1. THE AVANT GARDENER, Box 489M, New York, NY 10028.

AZALEAS & RHODODENDRONS

LANDSCAPE SIZE AZALEAS: "Select, Don't Settle!" Exbury, Windsor, Robin Hill, North Tisbury, Glenn Dale, Gable, Natives, and FRA-GRANT YELLOWS. Mailorder Catalog \$2.00 (deductible). CARLSON'S GARDENS, Box 305-HC58, South Salem, NY 10590.

BONSAI

BONSAI PLANTS, Indoor and Outdoor, Pots, Tools, Books. Catalog "AH." BONSAI FARM, PO Box 427, Lavernia, TX 78121.

BOOKS

Just released in 1983! GREENHOUSE MAN-AGEMENT-SECOND EDITION by Robert W. Langhans, Cornell University Floriculture Professor for 25 years. Valuable information on summer cooling, winter heating and ventilation. Benches, containers, fertilizers, watering, pest control and supplementary lighting are also discussed. 270 pages with over 100 illustrations. Send \$21.00 postpaid to HALCYON PRESS OF ITHACA, 111 Halcyon Hill Road, Ithaca, NY 14850.

GARDENING BOOKS: New and out-of-print titles; many British imports; large selection in areas including garden history, garden design, roses, rock gardening, herbaceous plants, bulbs, trees, shrubs, vines, ground covers, etc. Send \$1.00 for catalogs. WARREN BORDERICK, 695 4th Avenue (PO Box 124), Lansingburg, NY 12182.

DRIED FLOWERS SO NATURAL THEY LOOK FRESH! Show & Tell Books: "STEP BY STEP BOOK OF PRESERVED FLOWERS," 3rd. Ed. 48 pg. includes Microwave and 3 other drying methods for 100 flowers, \$2.95. "STEP BY STEP BOOK OF DRIED BOUQUETS" 2nd Ed. 136 pg.; Williamsburg, Modern, Centerpieces—over 285 photos, color & black and white, \$8.95. Add \$1.00 shipping or both books \$12.90 ppd. FREE newsletter, send stamp. ROBERTA MOFFITT, Box 3597, Wilmington, DE 19807.

Try Us for evasive Horticultural, Botanical, Pomological Books, any age, worldwide. Catalogue, 1,000 Titles, \$1. POMONA BOOKS, Rockton, Canada LOR 1X0. BRAND NEW 1984 Cactus and Succulent Bookshop Catalogue. Over 127 new books. We're the largest! Send for your FREE 10-page catalogue NOW to: RAINBOW GARDENS BOOKSHOP, Box 721-AH, La Habra, CA 90633.

"BEAUTY IN FLOWERS" by Mrs. Herbert Greger: A step-by-step guide to the art of flower arranging. Hard cover copy \$7.50 plus \$1.00 postage. Quantity rates available. Mrs. Ine Greger, 12025 Edgepark Ct., Potomac, MD 20854.

EXOTICA 4, enlarged to 16,300 photos, by Dr. A.B. Graf; 2,590 pages in 2 volumes, \$175. TROPICA-7,000 color photos of exotic plants and trees, \$115. EXOTIC PLANT MANUAL-4,200 photos, \$37.50. EXOTIC HOUSE PLANTS-1,200 photos, \$8.95. Circulars gladly sent. ROEHRS, Box 125, E. Rutherford, NJ 07073.

BRITISH TEAK GARDEN SEATS

Solid Teakwood Garden Seats—featured in the arboretums & gardens of England. The perfect heirloom gift for church, park or private garden. Country Casual's newest catalog of "HORTI-CULTURAL TREASURES" offers juried gifts for men & women who garden. We introduce the stunning British Collection of Chippendale style seating. Two of these Chinese lattice pattern solid teakwood benches were presented as wedding gifts to Prince Charles & Lady Diana.

Choose from other gifts for gardeners: specialty hand tools, lace impressed stoneware wall baskets with Williamsburg floral bouquets, gold floral jewelry—including herb pins & pendants, floral magnets, traditional egg baskets, Colonial oak hayforks & shepherds crook and, antique doll ornaments reproduced in pressed wood and resin. For a catalogue send \$1.00 to COUN-TRY CASUAL "Horticultural Treasures," 17317 Germantown Rd., Germantown, MD 20874.

BROMELIADS

DECORATIVE BROMELIAD PLANTS. 21 page DESCRIPTIVE LIST with prices, \$1.50. Also 80 page BROMELIADS FOR MODERN LIVING with 135 color photos, \$5.00 for both. THE BROMELIAD TREASURY, 639 Bend Drive, Sunnyvale, CA 94087.

BULBS

Flame Lily (Gloriosa Rothschildiana) exotic blooms, 3 tubers \$10 postpaid with instructions. Rare bulb List \$1.00, deductible with order. WILLETTS, POB 446, Fremont, CA 94536.

BUSINESS OPPORTUNITIES

\$40,000 ON 1/3 ACRE! New Hydroponics inexpensive, practical. Booklet details commercial possibilities. FREE Information. CARDI-GAN'S, Box 1657, Brenham, TX 77833.

CACTI & SUCCULENTS

Cacti/Succulent plant and seed catalog. \$1.00. MESA FLORA NURSERY, N.B.U. 1002, Yucca Valley, CA 92284. BRAND NEW 1984 full-color catalog now available. New Orchid Cactus (Epiphyllums), Hoyas, Christmas/Easter Cactus, Rattail Cacti, Rhipsalis. Includes \$3.00 off coupon, separate Cactus Bookshop Catalogue. All only \$1.00: RAINBOW GARDENS, Box 721-AH123, La Habra, CA 90633.

"CATALOG OF UNUSUAL SUCCULENTS" Discover the largest selection of weird and unusual succulents—over 150 photographs of succulent crests, variegates, living stones, and oddballs. Send \$1.00 today. "CATALOG OF UNUSUAL SUCCULENTS" Dept. A12, 553 Buena Creek Road, San Marcos, CA 92069.

CARNIVOROUS PLANTS

Carnivorous, woodland terrarium plants and supplies. Book, *The World of Carnivorous Plants*, \$6.95 postpaid. Illustrated catalog 25¢, PETER PAULS NURSERIES, Canandaigua, NY 14424.

CATALOGS

"FREE CATALOGUE" ... LOWEST PRICES EVER—TOP QUALITY SUPPLIES ... Plastic pots, hanging baskets and much more. SAVE! PLANT COLLECTIBLES, 103E Kenview Avenue, Buffalo, NY 14217.

CLOTHING

LEE Jeans. Factory outlet work clothes, shoes. Bargains on new shirts (low as \$5.95), jackets, boots, gloves, coveralls. Send \$1 for catalog. SARA GLOVE COMPANY, 16 Cherry Ave., Dept. C-131, Waterbury, CT 06704.

COMPUTER GARDENING

COMPUGARDEN: The blueprint for your green thumb. Let our computer help plan your widebed vegetable garden. For FREE brochure write COMPUGARDEN, INC., 725 Richmond Avenue, Silver Spring, MD 20910.

DIARY

INDOOR PLANT DIARY—Organized space for all your information about growth needs and activity of 20 individual plants. Special columns for feeding schedules. Ideal to leave with plant "sitter." \$2.95, THE IDEA GROUP, Box 622, No. Branford, CT. 06471.

DWARF CONIFERS

Over 170 types of <u>dwarf conifers</u> described by size, <u>shape</u>, <u>color</u> and <u>texture</u>. Many types suitable for <u>Bonsai</u>. 50 page catalog \$1.00 (refundable). Botanic Plant List FREE. WASHING-TON EVERGREEN NURSERY, Box 388AH, Leicester, NC 28748. (704) 683-4518.

FERNS

Hardy Ferns: American, English, Japanese. Send stamp for listing. FRONDS, INC., Box 20026, Cincinnati, OH 45220.

FLOWER ARRANGING SUPPLIES

Carefully selected supplies, equipment and accessories for flower arranging, corsages, houseplants. Illustrated catalog 25¢. Retailers use letterhead. DOROTHY BIDDLE SERVICE, GM1, Greeley, PA 18425-9799.

FREE CATALOG. Flower arranging supplies. Low prices. Wide selection tools, wire, foams, frogs, vases, drieds. FLOWER DESIGNER'S BENCH, Box 839 AH, Auburn, NY 13021.

FLOWER VASE LAPEL PIN JEWELRY

SILVER/GOLD Flower Vase Jewelry. Original Handcrafted Design. Send SASE: REIL/SHEARER JEWELRY Dept. 12AH3, PO Box 86 Station G Buffalo, NY 14213.

FOR GARDENERS WHO COOK

And cooks who garden. THE FOOD ENTHU-SIAST NEWSLETTER is an unapologetically upscale recipe monthly. Innovative, seasonal cuisine, emphasis on cooking with herbs, fresh food. By a professional chef and a professional writer, both passionate gardeners. An ideal gift. Charter subscription special \$29./year. Additional subscriptions ordered at same time, \$25./ year. THE FOOD ENTHUSIAST NEWSLET-TER. Box 205, AH, Birmingham, MI 48012. Check with order, please.

FRAGRANCE

SEEDS FOR FRAGRANCE, herbs, and the English Flower Garden. Catalogue \$1. THE FRAGRANT PATH, Box 328, Fort Calhoun, NE 68023.

GIFTS

Hawaiian Pictorial Calendar 1984. Beautiful Color Photographs. Great Christmas gift. \$5.00 postpaid. PALAMA, Dept. AH, 534 Olinda Road, Makawao, HI 96768.

GREENHOUSE ACCESSORIES

COMPLETE MIST PROPAGATION SYS-TEMS. Get phenomenal propagation results— Greater financial yield! Unequalled—inexpensive—FREE BROCHURE. AQUAMONITOR, Box 327-B Huntington, NY 11743.

GREENHOUSES

8 ft (L), 4¹/₂ ft (W), 6¹/₂ ft (H), \$69.95. Larger model available. FREE information. Write: SOLARLITE GREENHOUSE, 6938B Foothill Blvd. Tujunga, CA 91042.

HARPER HORTICULTURAL SLIDE LIBRARY (PAMELA HARPER)

We supply many of the pictures in *American Horticulturist*. Over 50,000 slides of plants and gardens available. Duplicates \$2.00. Lecture sets on many topics \$25.00 rental. 1983 catalogue \$1.50. 219 Robanna Shores, Seaford, VA 23696 (804-898-6453).

HERB-GROUND COVER-ROCKERY

Wide selection of HERBS, super hardy GROUND COVER and ROCKERY plants. Catalog gives culinary and medicinal uses and growing instructions. Special section on creating ground cover and rock gardens. Catalog \$2, refundable on first order. Reasonable prices. LOST PRAIRIE HERB FARM, Marion, MT 59925.

HERBS

Herb Collection: One sage, one Mint (our choice of varieties), one Burnet, one Italian Oregano and one Lemon Balm; well established in pint perennial cans for \$9.75 ppd. To be shipped in spring. WRENWOOD, Rt 4, Box 361, Berkeley Springs, WV 25411.

HOSTAS

Also peonies, daylilies and Japanese Iris. FREE Catalog! CAPRICE FARM NURSERY, 15425 SW Pleasant Hill Rd., Sherwood, OR 97140.

SPECIAL OFFER

For a Limited Time Only



The Complete Reference Guide by M.L. and E.J. Thompson



9" x 12" 384 pages Over 2450 varieties Over 850 illustrations 165 in color

Beginner & Advanced Growers

History Illustrated with old botanical and horticultural prints.

<u>Classification</u> Facts and characteristics of the 8 groups of begonias...over 2450 species and cultivars.

<u>Culture</u> Special needs of the 8 groups with many step-by-step pictures for potting, mixes, staking, pruning, fertilizing, spraying, propagating.

Special Techniques For hanging containers, naturalistic growing, hybridizing, terrariums, and the different growing environments: window garden, fluorescent light garden, outdoor garden and greenhouse.

All books shipped UPS or First Class Mail within 2 days after receipt of order.



(jacket price \$37.50)

Mail to: The Thompsons Subsidiary of Millie Thompson, Inc P.O. Drawer PP

Southampton, NY 11968

Please send an **autographed** copy of BEGONIAS for me. I understand that the price of **\$25.00** (Jacket Price \$37.50) includes shipping charges.

Name

51	ate	Zip
Check or m	Contraction of the second seco	
		MasterCard
Number	Expiratio	on date
		IIII

HOUSE PLANT ACCESSORIES AND SUPPLIES

Send legal size stamped envelope for catalog. FLORA AD ASTRA, Route 1, Box 333-A-2, Monticello, GA 31064.

HOUSE PLANTS

ORCHIDS, GESNERIADS, BEGONIAS, CACTI & SUCCULENTS. Visitors welcome. 1984 Catalog \$1.25. LAURAY OF SALISBURY, Rt. 41 (Undermountain Rd.), Salisbury, CT 06068 (203) 435-2263.

RAREST PLANTS EXCLUSIVELY; otherwise commercially unavailable, 180 succulents, 50 cycads, 70 Bamboo, 150 Sansevierias, 200 Hoyas, 250 variegates, 80 palms, exotic foliage, shrubs, trees, books. Catalog and newsletters, \$4. EN-DANGERED SPECIES, 12571(A) Redhill, Tustin, CA 02680.

JASMINES

JASMINE SEED, and other rare seeds. Informative, illustrative 112 page catalog \$1.00. WORLD SEED SERVICE, Box 1058-AT, Redwood City, CA 94064.

MAPLES

MATSU-MOMIJI NURSERY—rare and unusual maples and pine. Descriptive catalog (\$1 refundable) now featuring older plant material. PO Box 11414, Philadelphia, PA 19111 (215) 722-6286.

MISCELLANEOUS

STICK IN THE MUD Handcrafted COPPER Hummingbirds, Quail, Ducks, Butterflies, etc., will add a touch of elegance to your house and garden. Catalog: 50¢. HILLSETT, AH-12, 3821 Camino Blanco, P.O. Box 13283, Tucson, AZ 85732.

Inventions, ideas, new products wanted for presentation to industry and exhibition at national technology exposition. Call 1-800-528-6050. Arizona 1-800-352-0458. X831.

MINIATURE ROSES

Choice windowsill plant! Blooms constantly! (Over 300 varieties) guaranteed safe delivery year 'round. Canada, U.S.A. Collector's catalogue \$1.00. Send Today! MINIATURE PLANT WORLD, Box 7A, Sardis, B.C., Canada, VOX 1YO.

NERINES

The Autumn Flowering Diamond Lily, New catalogue—80 descriptions—\$2.00. 20 bulbsstunning colours—\$30, includes post and packing. NERINE NURSERIES, Welland, Malvern, Wocester, WR13 6LN England.

NEW PERENNIAL POPPIES

Far Superior to existing Oriental Poppy varieties. FREE catalog. MOHNS, INC., Box 2301, Atascadero, CA 93423.

NURSERY STOCK

MILLIONS OF SEEDLINGS: High quality at reasonable prices. Over 100 selections for Christmas trees, ornamentals, windbreaks, conservation, wildlife food and cover, etc. FREE catalog, CARINO NURSERIES, Box 538J, Indiana, PA 15701.

NURSERY STOCK BY MAIL

ANTIQUE APPLES, NUTS, PEARS cold and drought hardy trees and shrubs for food, feed, windbreaks, wildlife, rootstocks. Retail and wholesale. SASE for catalog. BEAR CREEK FARMS, Box 411-A, Northport, WA 99157.

ORCHIDS

ORCHIDS! ORCHIDS! ORCHIDS! Bromeliads, Staghorn Ferns, Books, Peters Fertilizer, Potting Mixes, Supplies for indoor and greenhouse culture. REQUEST CATALOG. FOX ORCHIDS, INC., 6615 West Markham, Little Rock, AR 72205.

PERENNIALS

HARDY PERENNIALS, herbs, wildflowers. Strong plants, reasonable prices. Descriptive catalog \$1.00. SEXTON NURSERY, 23340 Doane Cr. Rd. AH, Sheridan, OR 97378.

WRENWOOD'S Mid-Winter Perennial Sale— Maltese Cross (Lychnis chalcedonica), Ginger Mint (M. 'Emerald N' Gold'), Yellow Stonecrop (Sedum ellacombianum), English Pennyroyal (Mentha pulegium), Maiden's Pink (Dianthus delt. 'Zing'), Dwarf Coreopsis (C. 'Baby Sun'), Mountain Alyssum (A. montanum), Cottage Rink (Dianthus plumarius 'Sonata'), Tea Mint (M. 'Blue Balsam'), and Rose Campion (Lychnis coronaria atropurpurea). All are well established in pint perennial cans—\$1.95 ppd. each or 3 of the same variety—\$5.70 ppd. Will be shipped in the spring. Prices to change Feb. 1 order now and save. WRENWOOD, Rt. 4, Box 361, Berkeley Springs, WV 25411.

Unusual Rock and Shade Plants, Hosta, Hemerocallis, Sempervivum, Shrubs, Iris and Native Americans. 24 Page Catalog. Please send 40¢ in stamps. ROCKNOLL NURSERY, 9210 U.S. 50, Hillsboro, OH 45133.

PHALAENOPSIS (MOTH) ORCHIDS

Blooming size, values to \$20.00. Minimum order 3 plants, \$9.50 each, postpaid. Catalog \$1.00, credited on first order, GREEN VALLEY OR-CHIDS, RT 1, Box 233S, Folsome, LA 70437. (504) 796-5785.

PLANTS-RARE BUT AFFORDABLE

Extensive selection: *American Natives * Outstanding Ornamentals * Uncommon Conifers * Wild Fruit * Hardiest Eucalyptus * Wildlife Plants *. Affordable containerized starter-plants. Informative catalog—\$1.50. FORESTFARM, 990 Tetherah, Williams, OR 97544.

RARE NATIVE PLANTS

Rhododendron chapmannii, R. austrinum, R. speciosum, R. serralatum, R. prunifolia, Magnolia ashei (Weatherby), Magnolia pyramidata, Stewartia malacrodondron. Grown from native seed or cuttings. Write for prices and shipping dates. SALTER TREE FARM, Rt. 2, Box 1332, Madison, FL 32340.

ROCK PLANTS—UNUSUAL

Over 300 varieties for Sun & Shade. Hardy in southern Ohio. 24 page catalog. Please send 40ϕ in stamps. ROCKNOLL NURSERY, 9210 U.S. 50, Hillsboro, OH 45133.

SEDUM—SEMPERVIVUM

NEW SEDUM-SEMPERVIVUM 1983 Catalog: 25¢; Over 100 varieties Sedum; over 350 varieties sempervivum. Sampler collections: Sedum 8/\$5.95; Sempervivum 8/\$5.95. Order both for \$10.00 ppd. STANN LYMAN, AL-PINE GARDENS, Box 247AH, Dallas, OR 97338.

SEEDS

WORLD'S LARGEST SELECTION of quality rare seeds from every continent. Thousands of hard-to-find exotics, tropicals, houseplants, palms, flowers, bulbs, hardy perennials, trees, ferns, alpines, rare herbs, medicinal, edible plants. Hundreds of exclusives. Highly informative illustrated 112 page catalog \$1.00. Free vegetable catalog, with European and Oriental varieties. WORLD SEED SERVICE, Box 1058-AT, Redwood City, CA 94064.

THE WORLD'S LARGEST and most famous seed catalog. 200 pages, 4,000 varieties, 1,000 color pictures. A major book of reference. The Encyclopedia of how and what to grow from seed. The Bible of seed catalogs to gardeners in over 100 countries. Vegetables, pot plants, exotics, perennials, alpines, rockery, latest and best annuals, trees, shrubs and bulbs from seed with rare items unobtainable elsewhere. Write for FREE copy: THOMPSON & MORGAN, INC., Dept., A.H.S. D.4 PO Box 531, Pittston, PA 18640.

RARE MAPLE SEED: JAPANESE MAPLES, UNUSUAL SPECIES, AND SELECTED CUL-TIVARS. Small packets for collectors, specialists and bonsai use. Send 20¢ for list: MAPLE-WOOD SEED COMPANY, 6219-A S.W. Dawn, Lake Oswego, OR 97034.

RED ROMAINE, RADICCHIO, PINK celery, Ruegen and Alexandria Alpine strawberries, white cheesecake pumpkin, purple and yellow bell peppers. 150 different varieties of unusual and hard-to-find seeds, all listed in 1984 catalog, illustrated with original line art, enhanced with historical, cultural and culinary information. Send \$2.00 to LE MARCHÉ SEEDS IN-TERNATIONAL, PO Box 566, Dept. Y, Dixon, CA 95620.

FREE CATALOG: Unusual Seed Varieties: plus wide selection of tomatoes. GROW: Purple Peppers, Purple Broccoli, Pinky Eggplant, Green Ripe Tomatoes and More. GLECKLER'S SEEDMEN, Metamora, OH 43540.

TREE PROBLEMS—BOTANICAL OR LEGAL

For Directory of members of the American Society of Consulting Arborists—the experts in tree care and appraisals for legal matters, write: ASCA, 315(AH) Franklin Road, North Brunswick, NJ 08902.

UNUSUAL INDOOR PLANTS

Unusual Indoor Plants. 1,800 Varieties—Begonias, Ferns, Geraniums, Herbs, Exotics. NEW 1982-84 catalog with more color \$2.50. LOGEE'S GREENHOUSES, AH, 55 North Street, Danielson, CT 06239.

WOODLANDERS

RARELY OFFERED SOUTHEASTERN NA-TIVES, woody, herbaceous, nursery-grown. Many hardy northward. Also newly introduced exotics selected for Southern gardens. Send SASE for extensive mailorder list. WOODLANDERS AH, 1128 Colleton, Ave., Aiken, SC 29801.

DECIDUOUS HOLLIES

S everal years ago I had the honor of interviewing Kathleen Meserve, creator of the famous Blue Hollies. At one point during our conversation, I mentioned that I admired several deciduous species of holly.

Her face drew into an expression of utter disgust. "Deciduous hollies?" she inquired reproachfully. "Now why would anybody want to grow such an ugly plant?"

I replied that the fall and winter displays of the red berries of many deciduous hollies are a great ornamental asset.

"One grows holly for foliage in winter, not berries," she stated firmly.

Well, each person has a right to an opinion, and even Mrs. Meserve will admit that she is more opinionated than most. But then again, so am I. And while I acknowledge Mrs. Meserve's tremendous contribution to horticulture for having created beautiful evergreen hollies suitable for the home landscape, personally I lament the fact that so few deciduous hollies are presently being used. Holly foliage, it seems to me, is attractive close up but unspectacular (except for the variegated forms). This means that evergreen hollies are, first and foremost, background plants. On the other hand, in fall and winter, deciduous hollies can be spectacular, as brilliant clusters of bright red fruit often play counterpoint to the lustrous white of freshly fallen snow. In a season so devoid of show, their splash of color grips the eye and focuses our attention. It reminds us that life goes on despite the gloom.

Perhaps the best-known and most appropriately named of all deciduous hollies is winterberry, *Ilex verticillata*. It is the hardiest of all native American hollies, thriving as far north as Ontario, New Brunswick and Nova Scotia. In its native setting in the eastern United States, winterberry is commonly found on acid soils along swamps, marshes and lowlands. It may grow as high as 20 feet but usually does not exceed nine or 10 feet in cultivation.

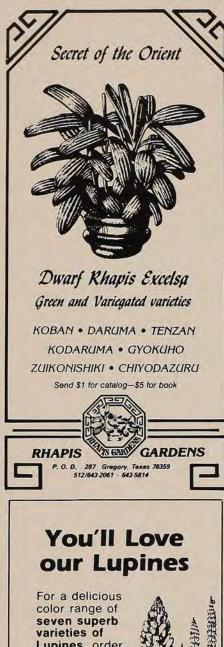
Winterberry's habit is that of a large, rounded shrub with a considerable mass of fine, twiggy branches. The stems are dark grey or light brown. The serrate, elliptic-to-obovate leaves are dark green in summer and range from two to three inches in length. After a hard freeze they abruptly turn black, leading some people to refer to the plant as black alder.

Clusters of small, white flowers are borne in the leaf axils of the current season's growth in June. Winterberry is dioecious, so a ratio of one male plant for every six or so females is necessary for fruit production. The sex of the plant is evident only when it is flowering, with the male flowers exhibiting prominent stamens laden with yellow pollen and the female flowers, a central, enlarged pistil.

In early September, the ¹/4-inch berries (actually drupes) become noticeable as they gradually change from green to bright orange-red. Depending on the number of birds in the neighborhood, the berries may persist through January. When the shrubs are leafless and sunlight glints off beaming red fruit clusters, the effect is stunning. One stops, looks, and looks again.

In the home landscape, winterberry is best used in a naturalized setting. It tolerates both shade and "wet feet." A grouping of these plants along the edge of a still pond is magnificent in October and November. Winterberry is also suitable for banks, median strips, mass plantings and the shrub border. When used against a

Perhaps the best-known and most appropriately named of all deciduous hollies is winterberry, Ilex verticillata.



seven superb varieties of Lupines, order our Russell's Hybrids Lupine Collection. Just 13.99, shipped postage paid at planting time.

Order before February 15th and receive, FREE,

a dwarf lupine

of our choice



Our 1984 Perennial Wishbook is brimming with hundreds of garden design ideas. Send \$1.00 for your copy today.

(Free copy with plant order)

Milaeger's Gardens

4838 Douglas Ave. Racine, Wi. 53402

SEASONABLE REMINDERS CONT'D

foundation, small evergreens should be planted in front of it to conceal any legginess. A serviceable option is to plant dwarf winterberry, *Ilex verticillata* 'Nana', which fruits as heavily as the species but is much lower growing.

Two excellent red-fruiting winterberry cultivars are 'Christmas Cheer' and 'Winter Red'. 'Chrysocarpa' is a yellow-fruited cultivar.

A close relative of winterberry is *Ilex laevigata*, or smooth winterberry. As the name implies, its leaves are more finely toothed than those of winterberry. It is also a smaller-growing shrub. However, its orange-red fruits are slightly larger and may be produced parthenocarpically (without pollination or true fertilization), thus making a male unnecessary for fruit production. Be this as it may, larger crops of more persistent berries result from regular pollination. As an added attraction, the leaves of smooth winterberry turn yellow in the fall. The plant is hardy to U.S.D.A. Zone 5.

The largest of the American deciduous hollies is possum haw, Ilex decidua. In its native range of southern woods, it may reach 30 feet in height. Under cultivation, however, it grows to about two-thirds this height. Possum haw's habit is that of a small tree with a dense network of grey, ascending branches. The obovate foliage ranges from two to three inches in length and is dark green in summer, changing to yellow (and, rarely, reddish purple) in late autumn. Bright red or orange berries ripen in September and often persist until Aprillonger than those of any other deciduous holly. Possum haw is hardy to U.S.D.A. Zone 6.

Because of its size, possum haw is out of place against a house. A better use of the plant is in a naturalized area, perhaps on the edge of a clearing or in the background of a woodsy planting. During the summer, its dark green foliage is a backdrop for flowers and smaller ornamentals; in autumn and winter, its spectacular fruits are sparks of flame against the bitter sky.

An excellent deciduous holly introduced from Japan into this country in 1866 is finetooth holly, *Ilex serrata*. Although similar in appearance to winterberry, it is smaller in all respects. It forms a rounded, spreading shrub approximately eight to nine feet tall in cultivation. Its serrulate leaves range from one to 1½ inches in length. Its scarlet fruits are smaller than those of winterberry (about one-eighth inch in diameter), though more profusely borne. In late summer and early autumn, they put on a magnificent show before dropping in mid-November or being eaten by birds. Finetooth holly is hardy to U.S.D.A. Zone 5.

'Sparkleberry' is a novel hybrid produced by the United States National Arboretum. It results from an interspecific cross between *Ilex verticillata* and *Ilex serrata*. Combining the best properties of both, its large, bright red berries are borne more profusely than those of winterberry and persist longer than those of finetooth holly.

Although each of the deciduous hollies mentioned is distinctive, all are similar in numerous respects: all are dioecious and require at least two plants for significant fruit production; all tolerate shade and moist soils; all make excellent plants for naturalized areas, banks and shrub borders; and, most importantly, all have been greatly overlooked as landscaping plants by the American public.

Gene Eisenbeiss, research horticulturist at the National Arboretum, has devoted considerable effort to the development of superior deciduous hollies. Fruit production, plant vigor and habit have all been improved; now the focus is on upgrading the foliage. Introducing significant fall color to deciduous hollies is one goal. Eisenbeiss believes that early fall defoliation would also be a worthwhile achievement, as it would fully reveal the resplendent fruit several weeks ahead of schedule.

Winterberry is by far the easiest deciduous holly to locate in the nursery trade. Many local nurseries carry it, and some excellent cultivars are available (see the source list on page 34). The rest are nearly impossible to locate commercially. This is hard to understand, especially since they are easily propagated by softwood cuttings. The only solution, as I see it, is to bombard local nurseries with requests for these plants in hopes that they will spread the word to the wholesale growers.

My tribute to deciduous hollies has reached its end. I now await Mrs. Meserve's poison pen note in the mail. But I rather think that it won't be coming; she and I both know that a holly, even an "ugly" deciduous one, is still better-looking in winter than 90 percent of this world's plants.

-Steve Bender

Steve Bender is the new Assistant Garden Editor for *Southern Living* magazine and is a frequent contributor to *American Horticulturist*.

1983 INDEX

An annual index to articles appearing in American Horticulturist magazine is printed in each December issue. A separate, cumulative index has also been published for the years 1922-1971 and is available in paperback for \$10. Although no index for the years 1972-79 has yet been published, these back issues have been catalogued by the editorial staff. Address inquiries to Lynn M. Lynch. Back issues of the magazine, if available, are \$2.50 each.

AUTHOR

- Aden, Paul. Hostas. August 30.
- American Horticulturist, The Staff of. New Plants for '83. February 15.
- Bender, Steve. Brookgreen. August 25; Deciduous Hollies. December 39; The Sour Gum. October 31.
- Bonta, Marcia. Alice Eastwood. October 10. Brown, Joan Sayers. The National Herb
- Garden. June 20; Water Gardens. August 20. Crawford, Kathleen. Passionflowers.

December 18.

De Blasi, Anthony. Jasmines. October 22. Ferebee, Libby Matthis. The Cutting Garden. June 26.

Fretz, Dr. Thomas A. Trilliums. April 16.

- Harper, Pamela. A Favorite Honeysuckle. February 26; Foliage Favorites. December 15; Garden Work of Art. April 19; Seaside Gardening. August 26.
- Hensel, Margaret. Garden Paths. December 44; Shade. April 41; Trees. June 41; Vistas. February 41; Walls. October 40; Water. August 38.
- Hume, Elizabeth. The Delaware Valley: A Garden Heritage. August 15.

Ingwersen, Will. Buttercups of the World. June 24.

Loewer, Peter. A Catalogue Review. February 33; A Garden Small. October 16; A Season of Flowering Onions. August 12.

Martin, Tovah. Aristolochia. February 4.

- McGourty, Frederick. Improving American Gardens. December 10; Long Flowering Perennials. April 28.
- Parke, Margaret. The Glass Flowers. December 22.
- Robertson, Josephine. The Tradescant Trust. February 23.
- Sawyers, Claire. Stamp Gardens. February 28. Shojaat, Jeanne. Curator of the National
- Herb Garden: Holly Shimizu. June 15. Simington, Maire. Las Palmas Altas.
- December 28.
- Steffey, Jane. The Acanthus Family. December 4; The Amaranth Family. April 5; The Box Family. October 4; The Dogbane Family. February 10; The Evening

Primrose Family. June 5; The Verbena Family. August 4.

- Stine, Dona Logan. California Poppies. April 25.
- Straley, Gerald Bane. The Other Evening Primroses. June 31.
- Taloumis, George. The Seven Gables Garden. October 25.
- Trimble, Michael B. Moss and Lichen Gardens. February 30; Reading Tree Leaves. June 9.
- Tucker, Arthur O. Two Popular Victorian Garden Magazines. April 10.

SUBJECT/TITLE

Acanthus Family, The. December 4.

Alice Eastwood. October 10.

- Alliums. A Season of Flowering Onions. August 12.
- Amaranth Family, The. April 5.
- American Gardens. Improving American Gardens. December 10.
- Apocynaceae. The Dogbane Family. February 10.

Aristolochia. February 4.

- Blaschka Glass Flowers. The Glass Flowers. December 22.
- Botanists. Alice Eastwood. October 10.
- Box Family, The. October 4.

Brookgreen. August 25.

- Buttercups of the World. June 24.
- Buxus. The Box Family. October 4.
- California Poppies. April 25.
- Catalogue Review, A. February 33.
- Curator of the National Herb Garden: Holly Shimizu. June 15.
- Cutting Garden, The. June 26.
- Deciduous Hollies. December 39.
- Delaware Valley: A Garden Heritage, The.
- August 15. Desert Gardens. Las Palmas Altas. December 28.
- Design Page, The. Garden Paths. December 44; Shade. April 41; Trees. June 41; Vistas. February 41; Walls. October 40; Water. August 38.
- Diseases. Reading Tree Leaves: A Guide to

Replace Ugly Store-Bought Plant Hangers

The Alternative To Macramé For Your Hanging Plants

Colorful metal hangers fit all 3-hole hanging planters. Use indoors or out. Water or carry plants without damage. Choose Red, White, Blue, Green, Yellow, Orange, Beige, Gray, Black, Nickel, Brass. 3/2.89, 5/3.95, 10 or more/724 ea. Add \$1 shipping/handling for each 5. Mass. Residents add 5% tax. Send to:

plantastique

Auspin Enterprises Dept 000, 422 Northboro Rd. Marlboro, MA 01752

NOW...BY MAIL! FLOWER ARRANGING SUPPLIES:

Tools, Techniques, Tricks of the Trade!

SPECIAL OFFER -MAKES A GREAT GIFT:

The Original Stem Stripper

A unique tool for removing thorns and leaves from stems.

only \$995 including postage & handling

The Keth Company P.O. Box 645 Corona del Mar, CA 92625
Please send me Original Stem Stripper(s) at \$9.95 each including postage and handling. Enclosed is my check ormoney order. (Sorry. no C.O.D.s. CA res. add 60¢ ea. tax.)
Please send your FREE Complete List of Floral Supplies.
PLEASE PRINT Name
Address
City


Satisfaction Guaranteed or Your Money Back

State, Zip

1984 INDEX CONT'D

Diagnosing Symptoms. June 9. Dogbane Family, The. February 10. Eastwood, Alice. October 10. Eschscholzia. California Poppies. April 25. Evening Primrose Family, The. June 5. Fantasy Plants. February 20. Favorite Honeysuckle, A. February 26. Fences and Walls. Walls. October 40. Foliage Favorites. December 15. Garden Design. Garden Paths. December 44; Shade. April 41; Trees. June 41; Vistas. February 41; Walls. October 40; Water. August 38. Garden Paths. December 44. Garden Small, A. October 16. Garden Work of Art, A. April 19. Gardens. Brookgreen. August 25; The Cutting Garden. June 26; The Delaware Valley: A Garden Heritage. August 15; Las Palmas Altas. December 28; Moss and Lichen Gardens. February 30; The National Herb Garden. June 20; Seaside Gardening. August 26; The Seven Gables Garden. October 25; Stamp Gardens. February 28; The Tradescant Trust. February 23; Water Gardens. August 20. Glass Flowers, The. December 22. Hand, Harland. A Garden Work of Art. April 19.

Harvard Botanical Museum. The Glass Flowers. December 22. Herb Garden. Curator of the National Herb Garden, Holly Shimizu. June 15; The National Herb Garden. June 20. Hollies, Deciduous. Deciduous Hollies. December 39. Honeysuckle. A Favorite Honeysuckle. February 26. Hostas. August 30. Ilex. Deciduous Hollies. December 39. Improving American Gardens. December 10. Insects. Reading Tree Leaves: A Guide to Diagnosing Symptoms. June 9. Jasmines. October 22. Las Palmas Altas. December 28. Lichen Gardens. Moss and Lichen Gardens. February 30. Long Flowering Perennials, April 28. Lonicera. A Favorite Honeysuckle. February Magazines, Two Popular Victorian. Two Popular Victorian Garden Magazines. April 10.Mail Order Nurseries. A Catalogue Review. February 33. Moss and Lichen Gardens. February 30. National Herb Garden. The National Herb Garden. June 20; Curator of the National



Reproducing original watercolor drawings by San Francisco artist Martha Breen Bredemeyer, this second edition of the Ancient Herbs Wall Calendar is richly colorful and beautiful as well as useful and educational. The simplicity of the design enhances the detailed illustrations of herbs known to the ancient Romans and grown in the museum's own herb garden. 11" x 17", \$6.95.

For a copy of our full-color catalog, send \$1.00 with your name and address to: The J. Paul Getty Museum Bookstore, P.O. Box 2112, Santa Monica, California 90406.

Herb Garden, Holly Shimizu. June 15. New Plants for '83. February 15. Nurserymen, Mail Order. A Catalogue Review. February 33. Nyssa sylvatica. The Sour Gum. October 31. Oenothera. The Evening Primrose Family. June 5; The Other Evening Primroses. June 31. Onions, Flowering. A Season of Flowering Onions. August 12. Other Evening Primroses, The. June 31. Passionflowers. December 18. Paths, Garden Paths. December 44. Perennials, Long-Flowering. Long-Flowering Perennials. April 28. Plant Explorers. Alice Eastwood. October 10. Plants For: Cutting Gardens. The Cutting Garden. June 26; Foliage Favorites. December 15; Fragrance. Jasmines. October 22; Long Bloom Period. Long-Flowering Perennials. April 28; Seaside Gardening. August 26. Poppies. California Poppies. April 25. Primroses, Evening. The Other Evening Primroses. June 31. Ranunculus. Buttercups of the World. June 24. Reading Tree Leaves: A Guide to Diagnosing Symptoms. June 9. Seaside Gardening. August 26. Season of Flowering Onions, A. August 12. Seasonable Reminders. Reading Tree Leaves: A Guide to Diagnosing Symptoms. June 9; Deciduous Hollies. December 39. Seven Gables Garden, The. October 25. Shade. April 41. Shimizu, Holly. Curator of the National Herb Garden. June 15. Sour Gum, The. October 31. Stamp Gardens. February 28. Strange Relatives. The Acanthus Family. December 4; The Amaranth Family. April 5; The Box Family. October 4; The Dogbane Family. February 10; The Evening Primrose Family. June 5; The Verbena Family. August 4. Tradescant Trust, The. February 23. Trees. June 41. Trees, Insects and Diseases of. Reading Tree Leaves: A Guide to Diagnosing Symptoms. June 9. Trilliums. April 16. Tupelo, Black. The Sour Gum. October 31. Two Popular Victorian Garden Magazines. April 10. Verbena Family, The. August 4. Victorian Garden Magazines. Two Popular Victorian Garden Magazines. April 10. Vistas. February 41. Walls. October 40. Ware Collection of Glass Flowers. The Glass Flowers. December 22. Water. August 38; Water Gardens. August 20. Wildflowers, California. California Poppies.

April 25.

Giant new garden catalog

Jackson & Perkins MEDFORD. OREGON

FLOWERING TREES SPRING BULBS VEGETABLES FRUIT TREES BERRIES

AARS winning Floribundas

=== Greish

COMPLETE ROSE GARDEN

Marina

French Lace

The 1984 Rose of the Year Winners SUNBRIGHT

BRAND NEW ROSES! Featuring — for the first time in J&P's history - TWO Rose of the Year® selections! GRAND MASTERPIECE is an elegant classic in red,

Juckson & Perkins Co. with long-lasting color and a delightful fragrance. SUNBRIGHT is the perfect complement, with brilliant yellow blooms and outstanding vigor. Add dramatic appeal to your landscape with our 1984 All-America floribundas: unique reddish-purple INTRIGUE and blazing scarlet-orange IMPATIENT ... the newest members in an impressive, unbroken line of AARS-winning floribundas J&P has introduced over the past five years. This catalog offers page after page of the world's finest roses . . . ALL GUARANTEED TO BLOOM IN YOUR GARDEN!

EVEN MORE - fragrant hybrid CRABAPPLES... easy to grow BERRIES and GRAPES ... EXOTIC FLOWERS ... flowering and shade TREES ... lots of planting and landscaping ideas, in the most asked-for garden catalog in the world! It's yours FREE.

Mail your postage-paid card today - or use the coupon to the right.

Jackson & Perkins Co. World's Largest Rose Growers and Nurserymen 45 Rose Lane, Medford, Oregon 97501 © 1983, Jackson & Perkins Co.



: Sun Flare

THE DESIGN PAGE

GARDEN PATHS

ell-placed paths are as indispensable as trees and shrubs to a successful landscape. Even when they are simply joining house with garage, vegetable garden, flower border and compost pile, paths serve as a framework that shapes the landscape.

A logical placement of paths can emerge naturally from the patterns of daily routines, but following these footsteps will not necessarily take full advantage of the potential drama and beauty of your landscape. The shortest distance between two points is not always the most interesting.

Because paths are so central to establishing a garden framework and mood, their placement should be the result of thoughtful observation. When deciding where a path should go, it is important to observe not only how you get from here to there, but also where you may cut through a hedge for a view of the surrounding hills or the spot where you would turn to observe a favorite oak in autumn.

For a shady walk in summer, observe the shadows of trees at various times of the day. Or study the land's contours for a change in elevation that might provide an exciting vantage point or different perspective that could be incorporated into your garden. The placement of paths can and should take advantage of existing landscape features.

When considering path placement, think about where you want to go, how you want to get there and what you want to see, touch and smell along the way. While a set goal is frequently the objective of a well-placed path, the experience along the way is often as important as arriving at the compost pile or shrub rose garden.

All too frequently a landscape develops without a preconceived plan, the placement of structures and features the result of expediency rather than logic or aesthetic sensitivity. Paths not only divide and shape



Garden paths can take many forms. Here, a stone walkway contrasts with a wide grass path. Both serve the same purpose—to lure the visitor through the garden.

the landscape, they also unite it by drawing attention to its strongest features. Properly sited paths can help make sense of an otherwise amorphous landscape.

Few things are more frustrating in a garden than a path that leads nowhere. It is like a joke that drags on without a punch line. A path needs a goal, whether it is a sundial, fountain, bench or view. But there is no rule that says this goal must be blatantly apparent, the end result of a straight line. A glimpse of water through trees or shrubs is often a far more effective lure than the pond or stream in full view.

Partially hidden, an object or scene remains unknown and demands further exploration. A path that offers partial glimpses, then veers away, then entices once more, titillates one's sense of expectation. The easiest way to veil a path's goal is to introduce a curve. And while the object of this shift in direction may be to temporarily obscure a view, it is often appropriate to provide some reason. Placed as if there were no choice but to go around, the justification for a curve could be anything from a tree too beautiful to chop down or ignore, to a particularly fragrant mock orange or a clump of iris.

Paths can be as various as the landscape they traverse, as straightforward as the gridwork of brick and stone at Sissinghurst in Kent, England, or as lightly defined as the winsome brick serpentine through the daffodils at Dumbarton Oaks. In keeping with the simplicity of a country landscape, a path may be only a hint of a direction, a swath through tall meadow grass.

The selection of paving materials will depend, in part, on whether the intent is to harmonize or to contrast with the character of the garden. Various patterns of brick can be formal or informal. Likewise, mown grass can become formal when enclosed by box parterres, or easily flowing like the grass paths between herbaceous borders at Great Comp in Kent, England.

I know of one path in particular that quietly yet brilliantly illustrates the sensitive use of various surfaces. Meandering through a pine woods, this narrow path's "pavement" is pine bark laid lengthwise. Past wild wood asters and goldenrod in autumn, where the path edges close to a small stream, the surface ebbs into a paving of stream gravel worked well into trodden wild grasses.


Whenever this path's direction may be doubtful, good-sized flat stones from the stream are sunk into the gravel and continue a ways along the path to indicate direction. Adding an extra bit of visual weight, these stones also help establish a sense of priorities when other crossing paths converge.

-Margaret Hensel

Margaret Hensel, a landscape designer and garden writer, is a regular contributor to *American Horticulturist*.



Make Your Windows Work for You



ut your plants in Nutriponics[®] planters and your windows will work for you. You can grow African Violets, Geraniums, even Tomatoes or Lettuce and all kinds of plants in our planters.

The lower half of the Nutriponics[®] planter shown above is transparent so you can see the water level. The roots grow down into the liquid and pull up water and nutrients as needed. You need add water only every two to four weeks for slow-growing plants like African Violets.

Nutriponics[®] is a suitable hobby for both adults and children. All you need is a window, with or without sun. Nutriponic[®] kits make excellent Christmas gifts.

You will be thrilled at how easy it is to grow your favorite plants using this new technique. We do not grow plants for sale, but we have hundreds of different kinds of plants growing in our research laboratories. Write us for more information or use the coupon below.

WINDOWSILL GARDENS Dept AHA Grafton, NH 03240

- Send Information
- □ Send \$9.95 kit □ Send \$19.80 kit

Includes planter shown above.

Name		
Street		
City	State	Zip
Include \$2.00 for shipping		D 83