
June 1989

American orticulturist

Floral Designs with Panache The Very Personal Garden of Rosemary Verey Peonies + Lavenders + Roses



Philipsburg Manor, North Tarrytown, New York

A wonderful way to go!

Travel with others who share your interest in gardening. AHS trips take you to the world's great gardens—small and large, public and private—and offer experiences to expand your enjoyment of America's top leisure-time activity. Write or call for information today!

July 30-August 7, 1989 Gardens of the Canadian Rockies

Experience the natural wonders of the Canadian Rockies traveling through Calgary, Banff, Jasper, and Edmonton. Visit private homes and gardens; enjoy a varied itinerary that includes alpine picnics, river floats, lake excursions, evening cookouts, and private receptions.

Leonard Haertter Travel Company, 7922 Bonhomme Avenue, St. Louis, MO 63105 (800) 942-6666

August 1-21, 1989 USSR and the Caucasus

Highlights of this special tour to the Soviet Union will include the botanical gardens of Moscow, Kiev, and Leningrad, and alpine plants of the Teberda Nature Preserves on the northern slopes of the Caucasus. The tour will be led by Erastus Corning III, a specialist in travel to the USSR and accompanied by a botanical expert familiar with its flora.

Corning Tours, Box 431, Albany, NY 12201 (518) 463-2160

October 12-20, 1989 Hudson River Fall Foliage

View spectacular scenery from a privately chartered rail car traveling from New York City to Albany, where a special visit to the Governor's Mansion is scheduled. Other visits are to Hudson River mansions, nurseries, and public gardens, including the New York Botanical Gardens.

Bellinger Davis Company, Inc., 150 East 58th Street, New York, NY 10155 (212) 759-1590

American Horticulturist

Volume 68, Number 6	June 1989

ARTICLES

Rosemary Verey's Imaginary Kingdom	
by Rosemary Verey	16
Other gardens, other gardeners played a part in this noted author's visions.	
Thousands of Roses Dazzle the Eyes at	
Shreveport's American Rose Center Gardens	
by Rosalyne Dobbs	
Forty theme plantings, and the headquarters of the American Rose	
Society too!	
A Plantswoman's Oasis in Suburbia	
by Lauren Springer	
Roxie Gevjan's love of plants has transformed her one-acre yard into	
a gem of a garden.	
Classics with American Style	
by Lisa Ruffin	
Talented floral designer Leonard Tharp sees new inspiration in nature for	
his spontaneous arrangements.	

SHORT FEATURES

Seasonals/Put Lavenders in Your Garden Palette	7
Design/Achieving That Aura of Age	12
Garden Style /The Lighter Look in Peonies	36
Showcase /Plantings Enliven Minneapolis Parks	42

DEPARTMENTS

Commentary	4
With Appreciation	
Pronunciations	
Classifieds	
Sources	
Book Reviews	



JUNE'S COVER

Photographed by Narinder Sall

Traveling beyond the limits of traditional floral design, Leonard Tharp is creating arrangements in a new American style by using fruits, leaves, and vegetables as well as flowers. His combination of unrelated materials – peppers, daylilies, orchids, and tropical foliage – is a stunning composition in shades of yellow and green. For more on Leonard Tharp and his philosophy of design see page 32.

PUBLICATIONS DIRECTOR, EDITOR: Virginia W. Louisell. SENIOR ASSISTANT EDITOR: Kathleen Fisher. ASSISTANT EDITOR, HORTICULTURE: Peggy Lytton. ASSISTANT TO THE EDITOR: Martha Palermo. DESIGN DIRECTOR: Rebecca K. McClimans: MEMBERSHIP DIRECTOR: Sharon Barnes. ADVERTISING: American Horticultural Society Advertising Department, 80 South Early Street, Alexandria, VA 22304, telephone (703) 823-6966. COLOR SEPARATIONS: Chroma-Graphics, Inc. EDITORIAL ADVISORY BOARD: Dr. Gerald S. Barad, Hemington, NJ; Dr. Harrison Flint, West Lafayette, IN: Peter Loewer, Cochecton Center, NY; Dr. Elizabeth McClintock, San Francisco, CA; Frederick McGourty, Norfolk, CT, Janet M. Poor, Winnetka, IL, Maire Simington, Phoenix, AZ; Jane Steffy, Sykesville, MD; Dr James E. Swazey, Newark, DE; Philip E. Chandler; Sunt Monica, CA

Replacement issues of AMERICAN HORTICULTURIST are available at a cost of \$2.50 per copy. The opinions expressed in the articles that appear in AMERICAN HORTICULTURIST are those of the authors and are not necessarily those of the Society. Botanical nomenclature in AMERICAN HORTICULTURIST is based on HORTUS THIRD. Manuscripts, art work, and photographs sent for possible publication will be returned if they are accompanied by a self-addressed, stamped envelope. We cannot guarantee the safe return of unsolicited material

AMERICAN HORTICULTURIST, ISSN 0096-4417, is the official publication of the American Horticultural Society, 7931 East Boulevard Drive, Alexandria, Virginia 22308, (703) 768-5700, and is issued six times a year as a mess edition. The American Horticultural Society is a nonprofit organization dedicated to excellence in horticulture. Membership in the Society includes a subscription to AMERICAN HORTICULTURIST. National membership dues are \$30, two years are \$55. Foreign dues are \$40, \$12 of dues are designated for AMERICAN HORTICULTURIST, Copyright © 1989 by the American Horticultural Society. Second-class postage paid at Alexandria, Virginia, and at additional mailing offices.

Postmaster: Please send Form 3579 to AMERICAN HORTICULTURIST, 7931 East Boulevard Drive, Alexandria, VA 22308.

Commentary

My first months as your new Executive Director have been months of great joy and excitement in discovering the vast resources and strengths of this organization.

We have a tremendous membership avidly devoted to horticulture through a broad spectrum of interests and concerns. Your letters to us support this, and they encourage and challenge us to be ever alert and responsive to the quest for information, and to the many public issues in which horticulture is so deeply integrated.



We have a fine, dedicated staff who truly

work at making this a strong and thriving organization. I've found we have an incredible national headquarters at River Farm, an historical property that speaks to the soul, and whose potential is unparalleled as a horticultural showplace to benefit all Americans, as well as foreign visitors who are interested in horticulture.

Our library is a most unique collection of the latest and best books coming from the publishing houses, as well as exquisite volumes from the eighteenth and nineteenth centuries that include prints, woodblocks, and lithographs of outstanding quality and beauty. It is a place that will provide hours of pleasure as a resource for those who are looking for specialized information on the history of horticulture, cultural knowledge of plant groups, and horticultural procedures.

We are asked on a daily basis to be involved in some new activity by organizations and individuals of wide interests and disciplines from around the country. There is so much that we can do, and as with every nonprofit organization, we are limited only by our financial resources. I am convinced that our society can be as active and as strong as we make it, and the possibilities are as large as we choose to dream.

We will have a wonderful opportunity to get together in Minneapolis-St. Paul in July to share the many things that AHS has become over the years and to dream about what AHS may become in the near future. We ask for your creative insight into the directions that AHS should choose for its optimal development. Our annual meeting is a homecoming, a chance for family and friends—whose common bond is love of horticulture—to gather together to examine the roots of our bonds and to look at the progress of new generations. We hope you will join us at this annual meeting to share the richness of what you have created and to help in guiding that which is already underway.

It is a privilege to sit in this office and to serve you. I look forward to hearing from each and every one of you, and I look forward to meeting so many of you next month in Minneapolis-St. Paul.

Frank Robinson Executive Director

AMERICAN HORTICULTURAL SOCIETY

OFFICERS 1988-1989

Mrs. Carolyn Marsh Lindsay Rochester, New York President

Mrs. Harry J. Van de Kamp Paso Robles, California First Vice President

> Mrs. John M. Maury Washington, D.C. Second Vice President

Mr. Richard C. Angino Harrisburg, Pennsylvania Secretary

Mr. Richard J. Hutton West Grove, Pennsylvania Treasurer

Mr. Everitt L. Miller Kennett Square, Pennsylvania Immediate Past President

BOARD OF DIRECTORS

Mr. Richard C. Angino Harrisburg, Pennsylvania Gerald S. Barad, M.D. Flemington, New Jersey

Mrs. Benjamin P. Bole, Jr. Cleveland, Ohio

Mr. J. Judson Brooks Sewickley, Pennsylvania

Dr. Henry M. Cathey Washington, D.C.

Mr. Russell B. Clark Boston, Massachusetts

Mrs. Erastus Corning II Albany, New York

Mrs. Ann Lyon Crammond Atlanta, Georgia

> Mr. Edward N. Dane Boston, Massachusetts

Mrs. Beverley White Dunn Birmingham, Alabama

Mr. Richard J. Hutton West Grove, Pennsylvania

Mr. Stephen F. Keating Wayzata, Minnesota

Mrs. Carolyn Marsh Lindsay Rochester, New York

> Mrs. John M. Maury Washington, D.C.

Mr. Everitt L. Miller Kennett Square, Pennsylvania Dr. Julia W. Rappaport

Santa Ana, California Mr. Frank L. Robinson

Springfield, Virginia Mrs. Philip Temple

Little Compton, Rhode Island Mr. Roy G. Thomas

Woodstock, Vermont Mrs. Harry J. Van de Kamp Paso Robles, California

Mr. Andre Viette

Fishersville, Virginia Mr. John H. Whitworth, Jr. New York, New York

Mrs. Jean Verity Woodhull Dayton, Ohio

EXECUTIVE DIRECTOR Mr. Frank L. Robinson



Is Something Missing From Your Garden?

Is your garden missing jewel-like flowers floating on a shimmering water surface and the darting brilliance of goldfish? Are you missing the melodic sounds of water spilling from a fountain, vessel or waterfall?

What you need in your garden is a water lily pool. A water lily pool is a garden whose plants like damp to very wet feet. Fish and frogs like to live there and butterflies will like your garden better than ever. A water garden is simply one of the most satisfying forms of gardening. If you haven't one, you are missing a great deal of satisfaction from your garden.

Let Lilypons and TETRA POND help you to get started today by ordering one of our durable TETRA POND 32 mil, flexible 2 ply PVC pool liners. So easy to install and maintain you will ask yourself why you waited so long to begin this adventure.

Choose from the seven sizes listed (sizes are approximate, for depth $1\frac{1}{2}$ to 2' in your own design.):

Name	Address State	Zip	Phone ()	
Card Number:		Exp. Date	e <u>A AMMENTER AM</u>	Salah Spantariz
Use your personal check or circle credit card:	AE CB CH DC	MC VS.		
Lilypons water gardening catalogue subscrip $10' \times 16'$ liner makes $6' \times 12'$ pool $13' \times 20'$ liner makes $9' \times 16'$ pool $20' \times 26'$ liner makes $16' \times 22'$ pool	\$165 1 \$225 1	$13' \times 13'$ liner make 16' \times 23' liner make	$4' \times 8' \text{ pool } \dots \dots$ $4' \times 9' \text{ pool } \dots \dots$ $4' \times 19' \text{ pool } \dots \dots$	\$185 \$335
		STREET, S	Compared and an an an an and the second states of the second states and the second states and the second states	

Catalogue free with liner order. California (6%), Maryland (5%) and Texas (7%) residents please add sales tax.

Lilypons Water Gardens

1526 Amhort Road P.O. Box 10 Lilypons, Maryland 21717-0010 (301) 874-5133 Washington Local 428-0686 Suite 1526 P.O. Box 1130 Thermal, California 93274-1130 1526 Lilypons Road P.O. Box 188 Brookshire, Texas 77423-0188 (713) 934-8525 Houston Local 391-0076



SEASONALS / BY ELISABETH SHELDON

Put Lavenders in Your Garden Palette

The most widely-grown lavenders are small, one-to-three-foot June-flowering shrubs with narrow, grey-green leaves. All parts of the plants are aromatic, but the labiate blossoms contain the highest amount of oil and therefore contain the strongest scent. They are borne on numerous square-stemmed stalks that rise straight up from the leaves, the small flowers circling the spikes with six to ten blossoms around the spike, widely placed at the bottom but closely packed at the top.

Many attempts have been made to sort out the identities of all the lavenders in cultivation, but it remains in a sad state of confusion. Pity the poor horticulturist or amateur botanist who winds his way through Hortus Third and the countless works of herbal authorities. He will end up with his head spinning with information like the following: Lavandula spica is the same as L. angustifolia. Lavandula vera is L. angustifolia subsp. angustifolia and is also sometimes called L. officinalis. La $vandula \times intermedia$ (French lavender) is a cross between L. angustifolia and L. latifolia (spike lavender), but Hortus doesn't mention it at all. Some books call Lavandula stoechas "French lavender," but what is "Dutch lavender"?

In an attempt to clear up the question of what is English lavender, Henry Head of Norfolk Lavender Ltd., England, wrote as follows in the *Herbal Review* of 1982:

... L. angustifolia angustifolia has been described as L. officinalis, L. vera, L. spica (not to be confused with Spike lavender), French lavender, Dutch lavender, True lavender and English lavender. Similarly, L. latifolia has been described as Spike lavender, French lavender, English lavender, and I have heard Stoechas called French lavender and Dutch lavender.

It is my view therefore that English lavender can only be lavender that has been grown in England, French lavender in France, and so on.



LEFT: Lavandula stoechas displays purple leaflike bracts on top of densely-packed flower spikes. ABOVE: Lavender is an excellent landscape plant providing both vertical lines and a soft purple color.

Best leave it all to the professional botanists. Perhaps the rest of us need only know that of the twenty-eight species of lavender, most of them coming from the Mediterranean regions, only five or six species and their cultivars are used in our gardens, and of these only L. spica (also known as L. angustifolia) and L. vera (also known as L. angustifolia subsp. angustifolia) or their cultivars are hardy in the North. After that, the only confusion we face is the nomenclature of the cultivars. The authorities describe 'Munstead' and 'Twickel Purple' as having "dark aster violet" blossoms, but the plants that are being sold under those names by the nurseries I deal with have pale lavender blossoms. Only 'Hidcote' has dark spikes. Pink and whiteflowering cultivars are also in a state of indecision.

Apparently part of this situation is due

to cultivars having been developed at different nurseries, using the same plants for parents, so that the resulting offspring, although bearing different names, are almost identical. Also, some nurserymen have been offering plants grown from seed of cultivars, only a percentage of which can be expected to come true. Vegetative propagation is the sole way to be sure of getting a true child of a cultivar parent.

Be that as it may, lavender of *any* parentage is a pure delight for all of us who garden, who adore its grey foliage and its fresh fragrance, and who value it dried for perfuming our houses in winter.

People have loved lavender for a long time. It was cherished by the Egyptians, Phoenicians, Greeks, and Romans. The Romans began to use it as an economy measure, to replace the expensive nard they got from India to perfume their baths –



Bluebells are superb for naturalizing in the same manner as daffodils but prefer a more shady location and will bloom, even where they get no direct sun at all.

Endymion hispanicus the Spanish bluebell, offered here, has been a garden favorite since the 17th century. In England, it was grown in Elizabethan gardens, and in America it was grown in gardens of the early colonists. The flowers appear from April to June and are born in an upright scape 16" tall. In addition to the blue form, there are good pink and white varieties.

Their shade enduring quality, long blooming season and great substance of flower, makes them of unparalleled value for difficult areas, where many other bulbous plants do not do as well.

Available in 3 colors: blue, pink, white or in mixture (please specify).

50	Topsize	bulbs	Postpaid	\$17.00
	Topsize		Postpaid	

Fall delivery. Full planting instructions included. N.Y. residents please add sales tax. Kindly charge order to Visa, Master Card, Amex or enclose check/money order.

Our color illustrated catalog

'Beauty from Bulbs'

has been a classic in the world of flowering bulbs for over 75 years. In it we offer an unequalled list of daffodils, tulips and many other bulbs for spring and summer flowering. By sending us \$3.00 this catalog (52 pages) will be mailed to you along with copies of our Indoor and Spring editions mailed later in the year.

> John Scheepers, Inc. Flower Bulb Specialists Rd. 6A Phillipsburg Road Middletown, N.Y. 10940 (914) 342-3727

SEASONALS

we are fairly certain that their "false nard" was lavender. It is thought to have got its name from the Latin verb *lavo*, to wash.

In southern Europe, lavender was grown in monastery gardens during the twelfth century. In the thirteenth century a Welsh physician referred to it in a list of medicinal plants as a powdered drug imported from southern countries. We know that by the next century Emperor Charles VI of France was lolling about on satin cushions stuffed with lavender and that courtiers in England in Chaucer's time had access to it. Around the time of Queen Elizabeth, who liked lavender jelly with roast lamb, it finally became the property of common mortals, having been found to be hardy in northern Europe.

Lavender, besides gracing our gardens, has been put to countless practical uses, in medicine, as a perfume, in soaps and sachets, and even as a condiment. The volatile oil, found mostly in the plant's extremities—bracts, corollas, and calyces is combined with alcohol to make lavender water. The plant has long been grown around beehives, along with thyme, marjoram, and rosemary, as honey from all aromatic plants is greatly prized.

Old herbals recommend lavender for "light migrain" and "simmering of the braine." (Now we know where to lay our heads when the going gets rough.) In one document I found the following:

Lavender is in great demand, especially in the higher classes of society, for daily toilet applications . . . It is also an agreeable and available remedy for . . . headaches and other slight maladies to which persons of gentle breeding are subjected.

Those were the days when the upperclasses were considered to be of such superior stuff that even their illnesses were different from those of the lower orders.

The various species of lavender have slightly different odors. *L. stoechas* contains more camphor than other lavenders, so it is used in ointments, liniments, and moth repellents as well as in sachets and perfume. The oil from *L. spica* is used largely in soaps and perfumes, and the oil of *L. vera*, as well as being used for perfume, is put into soft drinks, ice cream, candy, and baked goods.


Both England and France specialize in the growing of lavender and in its products, which seems odd given their different climates. *Lavandula spica* will grow as far north as Sweden if it is properly situated and is given winter protection, but its fragrance will not equal that of the same plant grown in a hot, dry environment. In richer soil the plants grow bigger but have less fragrance since they don't produce as much volatile oil. On very damp soil the plants blacken and die.

One is told that lavender needs to be protected from the cold wind in winter. but I've found that not to be true. It seems to prefer a free circulation of air to being cuddled and cosseted. The secret to growing lavender successfully, I believe, is to give it gritty, limy soil with perfect drainage and all the sun your region has to offer. I have it growing in ordinary soil on level ground in the perennial border where it does fairly well, but where I occasionally lose a plant or branches of plants. However, up on a raised stone bed where it has next to no nourishment and where it is lashed fiercely by every wind that blows, no piece of it has ever died, and it is so happy that, due to its lavish self-seeding, it is threatening to take over the whole bed. This small raised bed is built around the stump of an old elm tree. New lavender plants are now growing between the layers of rock and even out of the old dry stump where no soil is visible at all. I lay pine boughs over them where I can, but the winter gales send them flying across the lawn so the plants are usually uncovered. It must be that lavender, being a resinous plant like the pine, can resist cold very well if it is not waterlogged. Apparently, rich soil and moisture not only keep the plant from producing its quota of volatile oil, they make it more vulnerable to winterkill.


One problem with lavender is its scruffy appearance in the spring, particularly true of those plants growing on level ground. One cuts off the scraggly branches and trims the others back to where new buds are emerging, but it still looks so disheveled one feels one must apologize for it to early garden vistors. (In benign climates, lavender is often used as hedge material for herb gardens but should not be considered for this assignment north of Zone 6, I should think, since a hedge should look neat at all times.)

My garden lavenders are mostly old bushes of *L. vera*, grown from seed years ago, and lavenders I have bought as 'Munstead', 'Twickel Purple', 'Hidcote', and their descendents. There is also a murky, whitish pink one that is called 'Jean Davis'. I don't recommend it. The 'Twickel Purple' and 'Munstead' both bear pale lavender

COME TO THE LAND OF 10,000 LAKES



AHS 44th Annual Meeting 🔶 July 26-29, 1989 🔶 Minneapolis-St. Paul



JOIN fellow gardeners in the Twin Cities

HONOR Liberty Hyde Bailey, the father of American horticulture

MARVEL at nature's bounty in a demanding climate

LEARN about plant hardiness from Midwest gardeners and nurserymen

SAVOR elegant lakeside living and many public gardens

ENJOY the Minneapolis Sculpture Garden and Cowles Conservatory, the Walker Art Gallery, and the Minneapolis Institute of Arts

MEET AHS Award Winners, past and present

Also offered is a one-day Design Symposium, "Stewardship of the Land; Design that Merits Attention," on Wednesday, July 26.

For further information, call 1-800-777-7931 or write American Horticultural Society 7931 East Boulevard Drive Alexandria, Virginia 22308.



Most container plant failure and death — comes from over-watering. The drowning roots can't absorb water or the nutrients they need. The plant suffocates.

But when you use Oxygen Plus, you deliver vital oxygen and essential nutrients right to the roots. No other plant food, no emulsion, no spike, no ordinary fertilizer can match the performance of Oxygen Plus.

Proven in university tests, and praised by professional horticulturists and happy gardeners all over the country, Oxygen Plus helps your plants look better, grow better and *thrive*.

Oxygen Plus. It's the breath of life for your plants.

Look for Oxygen Plus at your quality lawn and garden retailer, wherever garden products are sold—or send for your FREE brochure: The Truth About Plant Foods.

PLANT RESEARCH LABORATORIES P.O. Box 3976 Laguna Hills, CA 92654 1-800-221-2589 In California: (714) 721-0153

SEASONALS

flowers, the only difference between the plants being that the 'Munstead' is perhaps a bit more compact. 'Hidcote' is by far the best, having the greyest foliage and the deepest purple flowers.

The lavenders on my rock wall are growing with aubrietas, pasque flowers, creeping gypsophilas, and other rock garden plants. Other lavenders are found towards the front of the perennial border, amongst the helianthemums, santolinas, dianthus, armerias, nepetas, and thymes, all of which enjoy similar treatment-lime, spare soil, not very much water, and no fertilizer. They look very cheery and compatible, making mounds and tussocks like the plants on those tufa-rocky hills. But sometimes, especially during a long rainy season, I wish I could raise the whole flower border up two feet. Then the low plants in the front would be even happier. Ah, but what about the roses, the delphiniums, the phlox, the lythrum, the cimicifugas, and the thalictrums?

Propagating Lavender

If you have lavender but would like to have more without expense, consider taking cuttings. This can be done either in the spring or fall. Prepare a rooting bed, in the ground or in a large flat or a pot, by mixing a lot of sharp sand or fine grit with peat. Dampen it thoroughly and press it down. Then take three-to-six-inch shoots that have not flowered from a vigorous young plantpreferably a two-year-old one. Remove the lower leaves neatly with a sharp tool, dip the cuttings in water then in rooting compound, and press them firmly down into the holes you have already made with the blunt end of a pencil. The cuttings should touch the bottom of the hole.

Experts will tell you to envelop your pot or flat in a plastic bag, but whenever I've tried that my cuttings have mildewed, and grey plants are especially prone to mildew when their air supply is cut off. I root cuttings in a mixture of sand and peat under a wisteria bush where they get light but no sun and cover them with jars or cloches. When I'm dealing with lavender cuttings, I prop the cloches up a bit with a stick so that fresh air can still enter the chamber.

If you live in the North and take your cuttings in late spring, your plants should be of a size to pot up by late summer. It is wise to winter them over in a sunny window indoors and plant them out the following May. If you take them in August or September you can leave them in the ground with their covers firmly in place until May. If they are in a pot or flat, you can bring it inside and pot up the plants whenever they are ready. A cutting is usually ready to lift when it shows new growth at the top.

Another way of propagating lavender is by careful division in spring when the new leaf buds appear or directly after they have been shorn of their blossom stems in summer, says the garden encyclopedia. The word "careful" must have intimidated me, as I have never tried it. One is told to lift, pull apart, and replant the sections that have many small rootlets at the base of the stem. The tops should be trimmed back to balance the amount of root the section is carrying. Protecting the new divisions with baskets or pine boughs for several days would help to keep them from dehydrating until their roots resume operations.

You must have patience if you attempt to raise lavender plants from seed, usually waiting for a month or more before they make a move. Sometimes they don't move at all. At other times, dozens of little plants will pop up as if there were nothing to it. It is then that you must be careful not to water them too much or they will all fall flat on their faces from damping-off. If you have planted them in a spare, sandy, sterile mixture in a sterile flat or pot you will have taken the proper precautions. After that, water them only when you think they must be desperate for a drink.

That fine herbalist Gertrude Foster says that some of the best seedlings come from seed that has been allowed to ripen on the plants, then scattered whole (without being rubbed out of the seed heads) on a prepared seed bed, and left to winter out of doors. However, if one is planting into a flat either with one's own or purchased seed, she says the decorticated grains should be sown on a half-inch of fine sand that has been sifted over potting soil. Use no sphagnum moss nor vermiculite as both stay too wet for lavender.

If your new seed-grown plants are still only a few inches tall by fall they will need protection out of doors in the form of salt hay or pine boughs or perhaps even cloches. But if you prefer, they may spend their first winter indoors or in a cold frame.

Harvesting Plants

One of the reasons for growing lavender is to be able to harvest and dry it for winter fragrance in the house. It is wonderful for that purpose, retaining its scent for many months, even years. My problem is that I can rarely bring myself to cut it off just as it's coming into bloom, as directed. Its contribution to the general effect of the garden is so valuable that I don't cut it back until it's finished blooming and is about to set seeds. If I cut it I usually get a second flowering and am able to harvest seed for the following year from that late crop. But of course, I have no lavender-stuffed pillow on which to lay my "simmering braine."

If you are stronger-minded than I am and can bear to harvest your lavender, be sure you cut it at the proper time, when the flowers on the top of the stalk are open and the bottom ones are showing color. Either hang it in bunches upside down in a dark, airy place or, if you have trimmed off leaves with the stalks of blossoms, lay it all on a screen in the same dark place. When the stems are dry enough to snap in two easily, you can strip off the flowers to use in potpourri, saving the stems to put in containers or under the couch. You may, of course, want to use the flowers on their stems in dried bouquets or other winter arrangements.

Watch for Shab

Like Dr. Spock in his baby book, I have left discussing afflictions until the last. As I have said, I sometimes have lost a branch of lavender and occasionally an entire plant. but in the latter case it has always been a twisted old-timer who was ready to exit anyway. I now find that there is a lavender disease with the wonderful name of shab, Phoma lavandulae being its formal name. The symptoms are the withering and death of young shoots in May or June; later the disease extends downward to older parts of the plant. Look at the young withered shoots under a magnifying glass and if you see small black dots, they are the sporeproducing capsules of the fungus. Remove the affected part forthwith and burn it.

I'm pretty sure my plants have not had shab but have only suffered from too much moisture and rigorous winters in a clay soil. But now that I am forewarned, I'll keep watch.

If you are as fortunate as I have been, however, you will have very little trouble and many satisfactions in growing lavender.

Elisabeth Sheldon's book, A Proper Garden, will be published in September and will include this article along with others she has written for American Horticulturist.

1/3 OFF SALE Get more for your money by acting NOW ... Plus FREE "Big Name" Bonus Plant (on orders of only \$20.00 or more)

LILIES

Get dazzling color and enviable gorgeous blooms THIS SUMMER. or make your home floral arrangement excitingly beautiful with WILD's guaranteed top quality, magnificent Daylilies. A rare and limited oppor-tunity, so select your old favorites and choose from the glamorous new varieties, all at 1/3 off prices shown (min. order \$10), plus \$3.50 packing and handling charge. Order NOW!

Cat. F	rice
ADMIRAL EM Re OE	
Clear black red, green throat	2.00
ALICE IN WONDERLAND M	
Frilly, ruffled lemon yellow	3.00
ANNIE WELCH EM Re OE	
Blush pink, sunfast	.2.00
BANNING M Re OE	
Ruffled, deep buff melon self	
BELLS APPEALING Tet EM Re OE	
medium light yellow, green heart	6.00
BREAKAWAY Tet M	
Buffy copper-orange	.3.00
BREAKOUT EM-ML Re OE	
Ruffled, large velvety deep wine red	3.50
BRONZE WAYS EM OE	- 22
	.3.00
BUDDY BENZ M Re	
Cream overlaid orchid pink	2.50
BY MYSELF Tet M Re OE	+ 00
Vibrant light gold self	4.00
	4.00
CHARTREUSE MAGIC M OE	4.00
Lemon yellow	2.50
CHRISTMAS CAROL EM	2.00
Velvety red, green heart	2 50
COUNTRYSIDE M Re	2.00
Light to medium rose	2.50
CUP OF SUGAR ML	
5" cream or primrose	3.00
DRESDEN BEAUTY LM OE Re	
Blend of green, yellow, pink cream	3.00
ETERNAL LOVE M OE	
	3.00
FRANS HALS ML Bright bicolor	

of orange-yellow, reddish tan 2 00

EASY TO GROW **BEAUTIFUL TO SHOW KEY TO ABBREVIATIONS:**

E-Early; Ev-Evergreen; EM-Early Mid; M-Midseason; ML-Mid Late; L-Late; OE-Opens Evenings; Re-Reblooming; F-Fragrant; Tet-Tetraploid.

ANY \$15.00

D WORTH..... ONLY

Any \$22.50 worth, \$15; any \$30 worth, \$20, etc. Min. order \$15 worth for \$10. Add \$3.50 pkg. & hdlg.

BONUS PLANTS We will send these magnificent Daylilies FREE on net cash order totaling only \$20.00 Order, PILOT LIGHT \$30.00 Order, TIMELESS

\$40.00 Order, MY WAYS \$50.00 Order, LAMPLIGHTER

"WE WILL NEVER COMPROMISE QUALITY FOR PRICE"

Cat. Price	Cat. Price
GENTLE HUMOR LM OE Pale	PARADE GUEST M
orange yellow to light yellowish pink 3.00	7-8" long blooming rose pink
GEORGE CALEB BINGHAM	PILOT LIGHT EM-M Re OE
M Ev OE F 7-8" pink blend 2.50	Lavender pink, large lemon heart 2.50
GOLDEN CHANCE EM Re OE	PINK EMBERS EM Re OE
Big gold with deep red edges 3.00	Salmon pink; excellent rebloomer .3.00
JOLLY HEARTS Tet EM Re OE	PINK LIMEADE M Re OE
Velvety smooth glowing cherry red 4 00	Lovely pale pink
KNOCKOUT EM-L Re OE	PRECIOUS ONE EM
Pale peach pink, heavy rebloomer 3.50	Pale cream overlaid pale pink
LAMPLIGHTER M OE	PUFF M OE Ruffled
Excellent bright velvety red 5.00	orchid pink; chartreuse throat
LEMOINE BECHTOLD M OE	REBEL BOY EM Re OE Black,
6-8" dusty rose 3.00	wine red, tiny chartreuse heart4.00
LILTING LAUGHTER M Re OE Ruffled	RUFFLED VALENTINE M OE
light lemon yellow sulfused pink 3.00	Very velvety dark red
LITTLE MUCH EM 3-1/2" ruffled	STAKE RACE LM Re
medium yellow, red eye markings 2.50	Long blooming pale orange yellow 3.00
LOCAL TALENT LM	TIJUANA M Re OE
Muted lavender pink	Rose red with green-yellow heart 3.00
MAGIC AGE M Re	TIMELESS M Re OE
Heavily creped ruffled gold	8" muted ivory flesh peach
MATEUS EM Re OE	TREASURE SHORES Tet LM Re OE
Ruffled rose wine, gold heart	Large salmon pink
MAYBE SO EM Re OE Ruffled.	VALENTINE HEARTS EM-M OE
sparkling pale orange yellow 3.00	Velvety garnet red
MEADOW MORN M Re OE Apricot.	WALLY NANCE EM Re OE
pink, gold, cantaloupe blend 3.00	Velvety bright ruby red, green heart 5.00
MELON BALLS EM	U WESTERN COUNTRY M OE
Small blooms like melon balls 3.00	Smooth coral pink
MYSTERY VALLEY ML Re	WESTWARD VISION EM Re OE
Smooth coral pink 3.00	Very dark velvety wine red 3.00
MY WAYS EM Re OE	YOUNG COUNTESS M
Velvety ruffled bluish red 4.00	Pale orchid pink, green heart 2.00
OAKLEIGH EM Re OE	EACH PLANT LABELLED
Very large pale lavender pink 3.00	LAUTI LAUT LAULLEU

GUARANTEED SAFE DELIVERY

Wild's plants are true to name and guaranteed delivered safe. Wild's ships only large, sturdy, well-cared-for and healthy plants ready to take root and produce profuse blooms.

SEND NOW FOR OUR 92-PAGE COLOR CATALOG

Choose from more than 1300 varieties of Peonies and Daylilies. Catalog shows many in full color and gives timely planting tips and instructions. Sent FREE with minimum \$10 order...or send only \$2.00 for catalog (deductible on your first catalog order)



NO	C.	O.	D	.'S	PL	E	SE
202002	990000	10000	80.3		conner:		26

GILBERT H. WILD & SON, INC. AH-689 Joplin St., Sarcoxie, MO 64862-0338

\$	varieties checked. I e (1/3 off total orde 3.50 pkg. & hdlg, chi ny EARNED FREE F 5.85% sales tax to o 2 for 92-page Color (h first catalog order).	r at prepaid prices arge. Send FREE PLANT. Missouri order	
NAME			
ST./R.F.D.			
CITY	STATE	ZIP	

Achieving That Aura of Age

s all gardeners know (or should know), a garden is never perfect or never as perfect as it can be until it is mature, in fact, until it is, or at least looks old." I have a great deal of empathy with the idea expressed in this quote from Edward Hyams' *The English Garden*, and have been striving in my own garden toward this ideal.

Some people, though, may wonder what motives one has for making a garden look old. There is something in the American character that resists age. Many of us prefer the new, whether it be a new car, a new house, new clothes, or new furniture. Our country is new, and most people are relatively new arrivals. Does this partially explain it?

We Americans also tend to "like it neat." This I cannot account for so easily. But whatever underlies the cult of newness and neatness, one thing is certain: it goes against another prevalent American trend—the cult of the romantic. Romance is not neat or even especially clean; it is a little fuzzy and maybe a little dusty and a little ragged at the edges. Those of us who admire and revere age and want some of its special magic in our gardens must be romantics at heart. We want our gardens to be a refuge, and to evoke the ambiance of refuges in times past.


In making a garden look old, we must first assess it and consider how to play up those features already on site that give the feeling of age. When I arrived at my new (to me) house and garden three years ago, I found I already had three invaluable assets: a very old silver maple, some sections of old stone wall, and a large, mature holly tree. Some friends suggested cutting down the maple. "It's dying back at the top." "It might fall on the house." "Think of the leaves in your gutters." Do you recognize the need for perfection and practicality that are at odds with the romantic? I, instead, have made the old tree a major focus of the front garden. Its massive trunk and overhanging branches add my sought-



TOP: Years can be added to a new, bronze sundial by a mix of polish and acid. ABOVE: A ragged stone wall creates a feeling of time past. OPPOSITE: Spilling over its border, this colorful profusion of flowers seems to have outgrown its space.

for quality of age; no amount of money could have bought a substitute for it. The old stone wall was nearly as great

a piece of good fortune. I could not have afforded to build it and have had to be content with augmenting it with newly built



stucco walls. But I have played up the old stone with its patina of moss by not covering it with shrubs and climbers, and instead have left it relatively free of vegetation so that its surface can be seen and admired. I placed a bench beneath the wall to help draw the eye in that direction.

Garden owners can add to what fortune gives them through their selection of materials for steps, terraces, walkways, and walls. Concrete is out, for the most part; it is at odds with the look of times past. Materials of preference are stone and brick. Brick can be hard or soft; very smooth or wavy and pitted; red, yellow, terra cotta, brown, and all combinations of those tones. It is the hard, strong, and strident red of new industrial-style bricks that should be avoided. Try to find old brick with some pitting; its already mellow character and ability to encourage moss will add to the look of age.

The same applies to stone. When I selected my flagstones at the stoneyard, the man in charge was sure that I had a screw loose somewhere. I looked for pieces with rough, undulating surfaces, with layers that might suggest a crack, with corners rounded or even possibly chipped, for pieces stained with sediment or lichens. He told me that each day he spends hours with clients who insist on searching through the stacks of stone for perfectly matched colors and pieces that are completely flat and perfectly cut with no variations or natural markings. Such people would possibly have been much happier with a slab of concrete, or maybe macadam or Astroturf!

When laying flags or bricks, set them in a sand base with relatively wide joints to encourage moss. And don't be afraid of slight surface undulations in your paving job. Almost any terrace or walkway, no matter how carefully set, will develop a somewhat uneven character over time. Why wait?

With garden ornaments and accessories such as gates, seats, and planters, natural materials are best. I have selected teak for



SUNDIALS WEATHER VANES WEATHER INSTRUMENTS FREE CATALOG

Wind & Weather

PO Box 2320-AH Mendocino, CA 95460 (707) 937-0323



LANDSCAPE DESIGN PROGRAMS

Live, work, and study at the magnificent Chateau de La Napoule on the French Riviera. Comprehensive programs in Landscape design. (in English)

SPRING WORKSHOP May 4-14, 1989 An intensive 10-day program for beginners and those who wish to review fundamental design principles. Faculty led by JOHN BROOKES

SUMMER WORKSHOP August 5-26, 1989 The fourth annual 3-week program for landscape architects, designers, graduate & advanced undergraduate students. Faculty: JOHN BROOKES JAMES VAN SWEDEN and

GERALDINE WEINSTEIN LA NAPOULE ART FOUNDATION Suite 411A, 217 East 85th Street New York, New York 10028 (212) 628-2996



DESIGN

my benches and garden gate. Teak is initially very expensive, but it is one of the few things in life that gets both cheaper and more beautiful every year. It becomes cheaper because it requires no painting or other protection. It will not rot and will definitely outlast me. It becomes more beautiful by taking on a silver cast that is tinged with green in dark places, and it achieves a mellowness and patina unmatched by any other garden furniture material except, perhaps, stone.

Look critically at each feature and section of the garden: the look you want is of peaceful repose and inevitability...

For lamps and other lighting fixtures I have chosen copper or brass, and have devised a process to produce an instant green patina by painting the surface with a thin coating of liquid brass polish mixed with muriatic acid. This dries immediately on contact with the air, does not harm the metal, and is a very close approximation to the aged look produced by oxidation, which takes many years. The acid is extremely harmful on contact with the body, so it is a must to wear goggles and gloves and follow directions for proper ventilation.

Such "hard features" as benches, sundials, statues, and urns are elements of another age, and selecting the right style will provide a nostalgic feeling. I have even used old millstones, reminiscent of a Lutyens-Jekyll technique, sunk in paving or used as stepping stones. Even fragments of these items can prove useful. I have a millstone fragment leaning against a wall of the house, and have laid a wall of stones only two courses high to suggest an old foundation. As in all things, discretion and reserve are essential in the use of any of these elements. You want to avoid the look of a collection or a stonemason's yard. Look critically at each feature and section of the garden: the look you want is of peaceful repose and inevitability, not of busyness.

In planting a garden to achieve a mature look, a few large specimens are one of the greatest helps. I brought in a twelve-foot holly and a very large boxwood, both con-

sidered too big and hard to care for by people who offered them to me free. Be on the lookout for new construction areas where you may obtain permission to remove large plants that would otherwise be bulldozed. I have even splurged and spent a largish sum for one or two old rhododendrons that gave instant age to my lower garden.

Choice of plant type and style of planting is almost as important as plant size. Choose traditional plants such as box, holly, or yew; trees like beech, magnolia, and oak; and old-fashioned perennials and roses. Avoid modern cultivars with harsh colors and golden conifers with their distinctly modern look. Finally, plant in profusioncram them in! Then, let the plants interweave a little and spill over their boundaries to create a softer and more mellow look.

Throughout the ages, gardens have been enclosed. The oldest known gardens in western Europe developed within the walled enclosures of castles and monasteries. The early Renaissance gardens were enclosed by walls, hedges, and arbors. Jekyll and Lutyens heralded a return to this style, which has remained the style of choice in England. Its modern interpretation still relies on the enclosed garden room, and its popularity and almost universal acclaim stems, I think, from its providing the sense of refuge and privacy that most people seek from a garden.

In many old gardens here and in England, a backdrop is provided by a delicious piece of architecture-a manor house, castle, cottage, or garden folly. This is beyond the scope of almost all of us; we are fortunate if we possess an old house that exhibits charm and mellowness. If not, our only recourse is to try to add a sense of age and time through planting trees, climbers, and shrubs in a way that will help soften the harsh outlines of modern architecture. With some serendipity, you may be able to borrow features outside the boundaries of your garden. From my lower garden, I can just glimpse a church spire through the trees. I have clipped some trees to better bring it into focus, and have sited a bench facing the distant spire.

Sometimes, when the weather and mood are perfect and the church bells are ringing, I almost fancy myself in a garden made 400 years ago ... well, 300 anyhow!

Andrew M. Ducsik is a garden designer and free-lance writer.

ORCHIDS. The Ultimate in House Plants!

Clip & Mail

Grow and enjoy orchids, the most beautiful flowers in the world, in your own home. We'll show you how. Orchids can now be grown by anyone who is able to grow even the simplest of plants. Through our Plant-a-Month Club you will receive a different plant each month, with instructions for care. Buy one plant or many. No obligation.



For free brochure simply call TOLL FREE 1-800-621-5199 (In Illinois 1-800-972-5855) or mail this coupon.

Box 296, Dept. AH9, Goldens Bridge, N.Y. 10526

wholesale

P.O. BOX 1599 EASTON, MD. 21601

(301) 822-0242

U.S. Rt. 50 to Easton By-Pass (Rt. 322) to Oxford Rd. (Rt. 333). Turn right at the

Catalpa Point Sign (3 mi. from By-Pass)

Catalpa Point Oxford Road

Name_ (Please print) Address _ City ____ State ____

FROM 15"

TO OVER

7 FEET

IN JUST

2 YEARS



Gift Certificates Available Leyland Cypress Trees make thoughtful gifts for holidays, homes and other special events.

> OPEN 7 a.m. to 5 p.m. SUNDAYS By Appointment

OSEMARY VEREY'S IMAGINARY KINGDOM

"The desire to have beauty around me will keep my imagination stimulated, filling every part of the garden with vistas or plant pictures, ideas I have culled and distilled over the years from many gardens and gardeners."

"What is Paradise but a garden and nothing there but delight?" wrote William Lawson over three centuries ago. The realization of happiness we have from walking into a beautiful garden or seeing plants in perfect harmony is comparable to the pleasure we experience from standing in front of a picture by a favorite artist. My dream garden is composed of a collection of impressions, of moments of complete happiness, and of moments of enlightenment, when I have been walking and talking to a great artist or gardener and have been able to see plants and colors through their eyes. As it is a paradise, this garden, it can be not only a medley of all these moments, but also a medley of every season, a place where I can wander at will at all times of the year. James Pope-Hennessey wrote, "America is an atmosphere," and for me each part of my dream garden is its own atmosphere, satisfying every need for color, brightness or calm, peace or excitement, anticipation and achievement.

Perhaps I should begin, not with the gardeners, whose thoughts and shared advice will extend to every corner of the garden, but with the books they have written, for that is how I started my adult gardening. During the winter of 1946-47, when we had moved into the first house we owned, I decided to learn about vegetables (we had a growing family to feed). My reading stood me in good stead: it taught me the principles of growing annuals and biennials, and of sowing seed into trays or flats or directly into the soil. I learnt the all-important lesson that when annual weeds start to germinate outside, the soil has warmed up enough for seeds of hardy plants to be sown outside. The jobbing gardener I had then taught me how to divide my perennials and how to take cuttings of chrysanthemums. It was a whole new world—the world of propagation.

William Lawson, the seventeenth century clergyman, taught his parishioners all he had discovered about gardening and the pleasures its pursuit can provide. Most of his advice is as true today as it was when he wrote his two books 370 years agoone for the husband, telling him about the joys of an orchard, and one for the housewife, instructing her how to sow the seeds of herbs, vegetables, and flowers, when to collect these seeds, and when to harvest her crop. He was a true gardener, sharing all the secrets he had learned during fortyeight years of gardening; his advice positively spills over the pages with understanding and enthusiasm.

Rosemary Verey in her garden at Barnsley House where the glorious bloom of *Clematis* \times *jackmanii* frames the gateway.





he artist Bob Dash of Long Island has taught me much about disciplining the shape of shrubs. His own privet hedge . . . moves like a company of tall dancers in the wind."

At the same time other books came my way. Reynold Hole, Dean of Rochester in Kent around 1900, wrote about his deanery garden. It was he who unknowingly fired my enthusiasm for propagating in earnest. He wrote, so wisely, that if you want your garden to overflow with flowers you must keep on propagating. This advice I have taken to my heart, and my dream garden will have a small greenhouse furnished with a mist propagator, a few (not too many) frames, and a well-stocked potting shed hung with shining tools—and will be provided for good measure with a tidy-minded gardener.

A book by Russell Page, *The Education* of a Gardener, has had a lasting influence on me. Color must always suit the degree of light. Strong colors vibrate in bright sunshine where misty colors become absorbed, a non-event. The hot reds and oranges of zinnias, gaillardias, and rudbeckias can combine, with plenty of green foliage and some white or pale lemon to coordinate them. The subtle pinks, pale blues, and mauves should go together with grey and become the perfect combination for a June border. Russell Page's writing inspired me to observe shapes and to be aware of the outline of trees and shrubs, to appreciate open spaces, to learn not to clutter the ground with incident. Too much detail and diversity can become a distraction. When you start to analyze his ideas you realize that his is the direct approach of the artist brilliantly conceived, simple yet sophisticated, subtle yet clear-cut.

From reading Russell's writings, and also Lanning Roper's, and from talking to them both, I discovered the great importance of creating a firm design which can then be filled with one's own choice of plantscareless rapture and controlled abandon. So my reading went hand-in-hand with observing, and learning the names of plants. Vita Sackville-West wrote enticingly of blue shrubs for autumn-ceratostigma, caryopteris, and the grey-leaved Perovskia atriplicifolia, and they will play an important role in my dream garden, the perovskia lining steps leading into a cool area where a fountain will be playing; earlier in the year, June-flowering Louisiana irises will bloom beside primulas. I love to have water in my garden. A still pool conjures

tranquility and provides reflections, a flowing stream creates movement and fascination, and a fountain gives sound and ripples on the water.

On a mound overlooking the paradise garden my air-conditioned folly will be lined with books-all the old volumes will be there, and an increasing but selective number of recent writings too-Fred McGourty, Roy Strong, Penelope Hobhouse, Christopher Lloyd, Gertrude Jekyll, Elizabeth Lawrence, Vita Sackville-Westthose authors, in fact, who combine a love and knowledge of plants with evocative prose. In my solitude these books and my own diaries will tie me to the past. The desire to have beauty around me will keep my imagination stimulated, filling every part of the garden with vistas or plant pictures, ideas I have culled and distilled over the years from many gardens and gardeners.

We all know such gardeners-it is a joy to walk round a garden in their company, listening to their thoughts and receiving their jewels of knowledge. They are people who not only make you look at the garden but also bring it alive. It is so easy to pass your eyes over a group of flowers or a shrub in bloom and afterwards be unable to remember exactly the colors, the shapes, the overall mass, and the pattern of the leaves. The effect has been noted but not the detail-and often it is the detail, of positioning, association of colors, reflection of tones and individual markings, which is all-important. The artist Bob Dash of Long Island has taught me much about disciplining the shape of shrubs. His own privet hedge, with all its lower branches removed, moves like a company of tall dancers in the wind. These visual memories may imprint themselves on your mind and imagination as vignettes that you can recall, and even reproduce, at other times and in other gardens.

Winter vignettes are among the most vivid. I remember clearly a profusion of snowdrops pushing their way through fallen autumn leaves in the woodland garden at Winterthur, soon to be joined by the shiny, brilliant yellow cups of Adonis amurensis, whose flowers unfold wide as soon as the plants push through the ground in February and stay open for weeks, spanning the time until the carpet of Crocus tomasinianus takes over. The hellebores on nearby banks were coming into flower, their heads hanging in modesty. On bright days the sun would lighten their petals until they became rubies, or diamonds. I hope I will live long enough in my paradise garden for the hellebores to increase and make winter join hands with spring. I do not want named varieties, just a color range

"I like imaginative paths with a mixture of material creating patterns . . . as long as they complement the mood through which they lead you."

State March

My dream garden will undoubtedly have trellis archways and fences ______ to encourage vines to scramble, bringing their scent indoors in high summer.

OF ST.

を出した

"Carrots and lettuce, parsley and red cabbage grow together in contrast, while the squash are trained to climb an alley of hoops intermingled with sweet peas."



s you pass up the steps, your eye level coincides with the heads of tree ferns and old boxwood clipped in Japanese style.''

from one surprise to the next. It may be an archway cut into a yew hedge, a pergola smothered in climbers, a wrought-iron gate that acts like a lace veil, the half-hidden view beyond filling you with anticipation. I want a piece of Ryan Gainey's Atlanta garden in my own dream garden—the borders close to his house, where poppies dominate in May and June, weaving their way through low shrubs and herbaceous plants, and the pathway leading you into his patterned potager.

Always it is the path that you must follow. I like imaginative paths with a mixture of material creating patterns-bricks set as basketwork, perhaps in two colors, or local stone combined with gravel-as long as they complement the mood through which they lead you. Again there are moments I especially remember. Stepping through the moon gate (a perfect stone circle set into a brick wall) that leads from the outer garden to the inner sanctum in the Rockefeller garden, you enter a shady green scene with still water, cool and inviting you to pause. But, turning, your eyes are dazzled by the two long borders I have already described, one hot, one cool. Passing through this moon gate is a truly dramatic moment of transition-from shade into a shock of brilliant color.

Small town gardens can be entities in themselves. Emily Whaley's thirty-by-fiftyfoot garden in Charleston, South Carolina, was originally laid out by the great designer Loutrell Briggs, who had a perfect eye for scale and pattern. Emily, by her skill, has made this into a truly remarkable spot with seven distinct sections. In the shade at the far end, blue hydrangeas are interspersed with camellias, followed by pink and white azaleas, and white impatiens later. Nearer the house are parkinsonia plants, roses, and tulips, all in shades of pink, white, and mauve, with plenty of pots to supplement them and box balls to keep the design firmly anchored, helping to lead your eye and mind from one patterned area to the next. This garden with its thoughtful planting-a seat among the scented flowers-gives such a sense of continuity and peace that I would like to have it in a private corner of my dream garden as a place to be solitary.

Over the years my reading has included the inspiring book *Gardens are for People* by the late Thomas Church, and having seen as many of his gardens as possible on the West Coast, I was overjoyed to be invited to his own house by his widow. Both front and back gardens are tiny but perfect. I took away with me many impressions and ideas to try to emulate. Entering from the street, the land rises sharply and the path leads you up to balustraded, semicircular twin stairways meeting at the front door. I was reminded of elegant garden stairways in Italy, but all in miniature. As you pass up the steps, your eye level coincides with the heads of tree ferns and old boxwood clipped in Japanese style. All here is green. The back garden is formal, patterned with box and with the outer beds raised and edged with redwood "paneling" at the right height for sitting. This garden is so different in atmosphere from the Charleston garden, and I would love to have the entrance garden leading up to a gazebo in my paradise garden.

Pass through my gazebo's French windows to the other side and immediately below you will see a small knot garden. Looking down on this you will be able to appreciate the interlacing of the threads, the spaces infilled with colored "earths" in traditional sixteenth century English style. These colored earths are the five heraldic colors: rouge (Flanders tiles), noir (coal dust), argent (chalk), bleu (coal dust and chalk mixed), and jaune (sand). There will be no need for other colors, except for the greens of box and wall germander fashioning the interlacing threads.

Looking beyond the knot will be my vegetable garden, also in patterns, but this time made by interlacing paths, so that I can walk easily between the beds to weed and pick. This, with my herb garden, is the part of my present-day garden at Barnsley that I would want to have in my dream garden. I like an element of height, provided by trained apple and plum trees, standard gooseberries, and goblet-shaped apple trees. The idea for training the fruit trees came to me from reading the great folio book by La Quintinye, the muchloved caretaker of Louis XIV's potager at Versailles and the contemporary of Le Nôtre, custodian of Louis' pleasure garden. In addition to the fruit trees I love the differently shaped and colored leaves of the vegetables. Carrots and lettuce, parsley, and red cabbage grow together in contrast, while the squash are trained to climb an alley of hoops intermingled with sweet peas.

Color, scent, and form all combine as an atmosphere that is daily tangible in my dream garden. Do you dream in colors? In my imaginary kingdom, embracing so many thoughts, so many people, you surely will.

Rosemary Verey, Barnsley House, Gloucestershire, lectures widely in Britain, Australia, and America. Her latest book is The Flower Arranger's Garden.



hope I will live long enough in my paradise garden for the hellebores to increase and make winter join hands with spring."

from pure white through pale green to mulberry pink. They may well surround the scented *Osmanthus delavayi*, or mingle with the shining leaves of green ivy.

Winter is the season when beauty is in the eve of the beholder, when a moment's pause for observation is worth many moments of midsummer exuberance. I look up at the pattern of the bare tree branches, so beautiful at this time of year. Each trunk has its own kind of bark, unique in color, texture, and touch. I will have Acer griseum, Betula utilis var. jacquemontii, groups of different eucalyptus, and snake bark maples. I will not be able to resist stroking the shining mahogany trunk of Prunus serrula as I pass by. My most vivid memory of appreciating these qualities harks back to a Sunday morning with Bill Klein at the Morris Arboretum in Philadelphia, when the sun lit up each trunk under a brilliant blue winter sky.

When I have tired of looking up at the trees in my woodland garden, I will sit comfortably with my back against a smooth trunk and enjoy the ground cover spreading around me. A visit to the late Adele Lovett's garden in Locust Valley, Long Island, taught me the ultimate use of ground cover so that no bare earth or untidy brushwood could intrude. In her woodland garden, composed along a network of paths, she used *Pachysandra terminalis*, ivy in variety, *Tiarella cordifolia*, *Liriope muscari*, epimediums, lilies-of-the-valley, *Vinca major*, *Ajuga reptans*, strawberries, and sweet woodruff.

As I walk from shaded woodland towards my sunny borders, I will think again of Russell Page, who among his many gifts always used space to best advantage. He knew instinctively exactly where to place a large statue, a group of trees or a single specimen, and when a space should be left clear. Anyone who has walked through the PepsiCO grounds in Purchase, New York the commission he was working on until he died—will appreciate the sureness of his touch.

My dream garden will have very carefully planned color schemes to suit each time of day and every mood. I love white and green borders. As Sissinghurst is probably the first target for garden visitors to England, Vita Sackville-West's white garden (inspired by a snow storm) requires no reminder. One I think of often is the garden designed by Russell Page for M. Bemburg near Dieppe in northern France, looking resplendent in late summer with white dahlias, *Anemone japonica*, and grey ground cover and grasses.

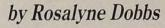
In complete contrast to this cool scheme, I will have no shame in copying the amazing border of hot, bright colors at Seal Harbor in Maine, originally planned by Beatrix Farrand and now skillfully planted by Peggy Rockefeller. Zinnias, red annual phlox, salvias, and antirrhinums mass in close association with yellows ranging from orange to gold, from rudbeckias and helianthemums to marigolds-all these hot colors punctuated by the blue to purple spikes of remarkably stately delphiniums. This border has a cool, unidentical twin facing it across an immaculate rectangular lawn, and here the spikes are white and purple, set among mounds of grey, lilac, pink, and palest yellow. The hot bed catches the brightest morning sun; the cool bed has evening light.


Should my paradise garden have beds confronting each other as Beatrix Farrand envisaged, or should I follow Gertrude Jekyll? Many years ago when gardening was quite new to me I visited Pyrford Court in Surrey, and took away with me a lasting memory of the beds she planted there in a progression of primary colors. First came yellow and green; turn a corner and there was a range of blues, separated by a dividing hedge from the reds in the next compartment. It was so long ago that it is now only a mirage in my mind—another way to mix my palette.

How will my borders be enclosed? I love the clean white picket fences, satisfyingly geometrical without a trace of pretension, which are such a feature of American gardens, both south and north. In Madison, Georgia, Jane Symme's white fence close by the house marks the first progression from formal to less restrained beds and then to woodland. A more elaborate white fence encloses Hannah Wister's kitchen garden in New Jersey, filled with flowers, fruits, and vegetables. These picket fences are like satisfying frames to changing, growing pictures. Trelliswork can act also as a wonderful enclosing screen, creating instant height. My dream garden will undoubtedly have trellis archways and fences, and supports against my house-if I am allowed a house-to encourage vines to scramble, bringing their scent indoors in high summer.

The articulation of a garden is all-important. I may have wide spaces where mown paths lead you on, but in my dream garden you will also walk from one selfcontained room to another. Some will be enclosed by my favorite picket fences, others by tall dark hedges or by hedges on stilts, yet others more informally by airy screens of tall plantings. You will always have an enticement to progress through the garden

Thousands of Roses Dazzle the Eyes at **American Rose Center Gardens**





Courtesy of the American Rose Society





he enticing fragrances of blossoms from 35,000 rose bushes greet visitors to the American Rose Center Gardens in Shreveport, Louisiana. It is the home of the American Rose Society

(ARS) and the home of the national flower of the United States. This dazzling collection showcases species roses that date back to the 1500s all the way to newly hybridized bushes not yet on the market. Some of them are not found in any other public garden.

In the woodsy setting of the gardens there are rustic bridges, a stream, winding pathways, colorful flags, cascading fountains and the spectacular roses — filling forty-two acres of gently rolling hills surrounded by a pine forest. Roses climb arbors, sprawl over fences, and rise to lofty elegance on tree standards in forty theme gardens. The grounds are also a bird sanctuary and many bluebirds add their bright hue to the kaleidoscope of colors. About 200,000 visitors walk the garden paths each year.

It was nearly a hundred years ago—on March 13, 1899—that a small group of commercial greenhouse rose growers met and founded the ARS, but within two decades the membership was dominated by amateur rose growers. By the early 1970s, the ARS was serving as the international authority for rose registration by appointment of the World Horticultural Congress and had grown into the largest plant society in the nation. The offices were then located in Columbus, Ohio.

"The society decided to move south and central," says Harold Goldstein, ARS executive director since 1972, who explains that the reason for the move was to find a place with a longer growing season. Relocation to Louisiana was made possible by the donation of 118 acres of land on Jefferson-Paige Road in Shreveport, in an area where the growing season extends from February to November. In addition, the city had a great many rose enthusiasts who had planted thousands of bushes to beautify the streets and parks over the previous three decades. It was an ideal home for the rose, and Shreveport eventually reaped its own recognition when in 1982 an All-

INSET: 'Shreveport', a lovely orange grandiflora, welcomes visitors to the home of the American Rose Society. ABOVE: The official display of AARS winners surrounds the Windsounds Carillon Tower. LEFT: In the Cascade Garden a splashing fountain provides visitors a cool retreat on hot summer days. America Rose Selections award winner was named for the city.

The dazzling display one sees today was the idea of Dr. Ray Allen of Mansfield, Ohio, and Dr. Eldon Lyle of Tyler, Texas, whose vision went beyond the headquarters to encompass a "rose center" with extensive gardens. Both Allen and Lyle are plant pathologists, each of whom served as society president during the critical period of planning and construction of this first garden owned by the society. Goldstein says the Ohio headquarters had gardens, which are still there, but they were owned by the city.

The task of augmenting their ideas fell to Goldstein and Howard Walters of Houston, Texas, a later society president. They worked with Houston landscape architects Bishop and Walker, who designed the original gardens.

Construction got underway in 1972; to date over a million dollars has been spent, all received through private donations without the use of state or federal money. Additions and refinements are continually made, and about 2,000 to 4,000 new roses are planted each year.

Today 'Shreveport' welcomes all who enter the garden gateway. This orange grandiflora is massed in beds lining each side of the road, and is joined by a patchwork of colors from a multitude of floribundas at the gate. Among them are 'Charisma', 'Apache Tears', 'Gingersnap', 'Iceberg', and 'Europeana'.

The road curving through the forest growth reveals masses of hybrid teas and floribundas in colorful islands along the way. Through a screen of trees on the right, visitors catch a glimpse of the garden alcoves, the log chapel, and the Windsounds Carillon Tower.

The hallmark of the gardens is the Windsounds Tower, with its three white, sculptured columns soaring to fifty feet. Located near the center of the theme gardens, the carillon plays a variety of musical selections including "The Wedding March" when couples pledge their vows at the gardens. Around its base is an official display of All-America Rose Selections winners in tiers of blended colors. There is a preview of next year's winners as well as those from the past, including the favorites 'Double Delight', 'Color Magic', and 'Sweet Surrender'.

The woods of loblolly pine (*Pinus taeda*) give the gardens a natural, rustic feeling, and the trees provide areas of dappled shade between the gardens. These shady places offer a pleasant contrast to the sunny garden areas with their radiant colors and provide an ideal spot for a garden bench.



How the American Rose Society Helps Rose Growers

ne of the most valuable services of the American Rose Society (ARS) is advice on rose culture by the consulting rosarians, says Dr. Charles Jeremias, the ARS president who grows 500 roses in Newberry, South Carolina. The consulting rosarians, dedicated to helping other rose growers, number more than 2,500 across the country. Jeremias has helped countless gardeners himself and served as consultant on a number of public gardens, including the Mount Vernon estate in Virginia.

Rose problems and diseases vary widely from the sub-zero cold of the far north to the extreme heat of the deep south. An experienced grower who has struggled with the problems of a particular area can offer many helpful suggestions. Persons seeking advice should ask their local rose society for names of consulting rosarians. If there is no local society, write the ARS and request a list of consulting rosarians in your area.

A bewildering variety of different roses are available to the gardener. Hybrid teas with their lush, large blossoms are the all-time favorites, but the versatile miniatures that fit into a pocket-sized garden are gaining ground. Jeremias, an expert on heritage roses with 200 in his own garden, says the old garden roses are also becoming more popular.

The consulting rosarians can help in choosing roses, but the ARS also offers a "Handbook for Selecting Roses," which gives the ratings of more than 1,000 in commercial production. ARS members in every part of the nation evaluate the roses on a scale of 1 to 10, with 10 for the perfect rose. The handbook, updated annually, also gives the color and classification.

High-rated roses in various classifications arranged by color are listed in the handbook. The highest rated rose is the miniature 'Starina' with 9.6. Top hybrid teas are 'First Prize' and 'Mister Lincoln' at 9.1. 'Double Delight', close behind, has 9.

To order the handbook, write the ARS, enclosing a \$1 check and a stamped, addressed return envelope.

The network of ARS services has increased dramatically through the years. While the organization continues to sponsor national shows and support local societies, new projects meet changing needs. A recent addition is products evaluation with committee members in different parts of the country testing new pesticides and other products, comparing them to older ones in wide use. Test results are published in the ARS monthly magazine.

The ARS has available for American Horticultural Society members an extensive list of U.S. public and private rose gardens that are open for tours, including many beautiful gardens of ARS members. Send a stamped, addressed return envelope when requesting the free list to the American Rose Society, Box 30,000, Shreveport, LA 71130. Membership information may be obtained by writing to the same address or calling (318) 938-5402.

LEFT: A longtime ARS and AHS member, rosarian Muriel Humenick, together with her husband Bill, created a rose garden that is open to the public in Diamond Springs, California. RIGHT: 'Mister Lincoln', a well-known 1965 AARS winner. The pines also contribute a welcome bonus of needles to mulch the rose beds. In addition to pines, there are live oaks, maples, cedars, sweet gums, flowering dogwoods, redbuds, and sassafras on the grounds.

A central paved pathway meanders through wide, sweeping lawns to connect the gardens. The theme gardens, donated by local rose societies and rosarians from all parts of the country, demonstrate dozens of attractive ways to use roses in the landscape.

The Atlanta garden, for instance, has white antebellum columns accented by the glowing red and white of 'Double Delight', along with the hybrid teas 'Cynthia', in red, and 'Lady X', in lavender. The floribunda 'Sunsprite' adds bright yellow tints.

The Illinois-Indiana garden features two beds shaped like an "I", with the flag of each state flying above. The bright red hybrid tea 'Mister Lincoln' complements the flags; adding highlights are the grandiflora 'Gold Medal' and orange floribunda 'Marina'.

Maple and dogwood trees, dwarf bamboo, *Camellia japonica*, azaleas, and liriope, with sparing use of the red-hued miniature 'Magic Carrousel', create the right setting in the Japanese Garden.

A gazebo is the focal point of the Gold Triangle Garden, planted with a splendid mass of the pink hybrid tea 'First Prize'. This large garden contains the red hybrid tea named after Dr. Eldon Lyle, plus a wide variety of other roses in mixed colors that have in their midst a circle planting of the yellow miniature 'Rise 'n' Shine'.

The Palmer Garden offers a profusion of color from the hybrid teas 'Double Delight', 'Olympiad', 'Color Magic', 'Antigua', and 'Sterling Silver', along with masses of floribundas. It is an extravagant display. During the first spring bloom, 'Antigua' and 'Olympiad' tower five and six feet tall, producing the huge blossoms that suit their large growth.

About 100 old garden roses, complemented by native Louisiana irises, grace the Hudson Heritage Garden, and there is a lovely arbor to carry out its theme of yesterday's gardens. Some of the most fragrant scents in the gardens come from these great sprawling bushes when they bloom in the springtime. The sweetbriar rose (Rosa eglanteria) has fragrance in both the pink blossoms and apple-scented leaves. It dates back to 1551. 'La France' is here; introduced in 1867, this rose is considered to be the first hybrid tea. The common moss rose (1696) and the tea rose 'Duchesse de Brabant' (1857) are also represented. And there are bushes that do not fall strictly in the category of old garden roses. One of



Fields of roses planted by color make a dazzling display against the backdrop of lush green lawn in the Palmer Garden.

these is 'Therese Bugnet', a pink hybrid rugosa from 1950. Each bush has a label giving not only the name but the year of its introduction.

South of the ARS headquarters building, the Cascade Garden presents an impressive display of 3,000 bushes and a hundred different cultivars, accented by cascading fountains. Adding to the sweep of color is the adjoining Memorial Garden. (A register in the administration building lists the persons honored.) Draping its terraced slope is 'Red Cascade', a miniature climber that doubles here as a ground cover. In the warm climate 'Red Cascade' grows vigorously to a large five-foot mound.

The nearby Flagpole Garden in red, white, and blue offers the floribundas 'Europeana' and 'Summer Snow' with seasonal plantings of ageratum and white dogwood in the spring. 'Interama', a dark red floribunda in a grouping of four tree standards, creates a dramatic accent.

Others are the Wishing Well Garden with a striking collection of red roses; the Gene Boerner Garden, featuring the Statue of Liberty; and the latest addition, the South Carolina Garden, constructed in 1988 with a fountain as the focal point.

The trial grounds, on the north side of the administration building, have newly hybridized roses in a display unique to the center. Actually, the trial grounds are a kind of "Olympics" for roses that has been sponsored by the rose center since 1977, giving winners Gold, Silver and Bronze Certificates. Though anyone can compete, most entries come from amateur hybridizers.

Test plants, identified by number, are planted early in the spring and rated several times a year for two years, using the All-America Rose Selections scoring sheet that rates qualities such as novelty, flower form, and disease resistance. All the past winners are planted in a special section of the garden.

Miniatures have their own test garden. A tour of this area reveals the wide variation in size of today's miniatures—very tiny ones to the maxi-minis or patio roses. Miniature ratings are similar to those in the trial grounds, but miniatures are tested in four other gardens across the country in addition to this one, and professional hybridizers often enter the miniature competition. Winners receive the ARS Award of Excellence.

The massive task of caring for the gardens falls to grounds supervisor Dale Lauter and his staff of eight, but they get a helping hand from ARS members at pruning time in February; some members even travel across the country for the annual

Why Not Plan a Visit?


The American Rose Center Gardens are located on Jefferson-Paige Road about twelve miles west of Shreveport, a short drive from Interstate Highway 20. A garden tour takes about half a day. The gardens are open every day from 9 a.m. to 6 p.m., from the middle of April through the end of October. Admission is \$2.50 per person. ARS members who show their membership card and children under twelve are admitted free. For information, contact the American Rose Society, P.O. Box 30,000, Shreveport, LA 71130, (318) 938-5402.

pruning party. Roses are fertilized by hand, each bush receiving a half cup four times a year. The formula used at the rose center is 8-24-14, containing nitrogen, phosphorus, potassium, magnesium, sulfur, iron, zinc, and copper. The soil mixture for planting contains plenty of organic matter with horse manure supplied by a local racetrack making up a third of the mixture, along with about one-sixth peat moss, composted bark or wood chips, one-sixth sand, and one-third existing soil. Water is supplied by an underground drip irrigation system, supplemented by overhead sprinklers in some areas.

Each week during the growing season the bushes are sprayed with fungicide. Insecticide and miticide are used as needed. Lauter experiments with different chemicals and spray mixtures. During the 1988 growing season, he added a soluble plant food containing micronutrients to the fungicide spray and felt this gave good results.

Plans for the future include adding more azaleas to extend the season of bloom and adding different kinds of plants. "We will be using some early spring flowering bulbs, lilies, and other companion plants to complement the roses," says Goldstein. Other projects farther down the road include planting a fragrance garden for the blind and adding a lake. But that is tomorrow. Today at the American Rose Center Gardens the vision of former society presidents Allan and Lyle is a reality. All who love roses (isn't that everyone?) can experience there the beauty and variety of this most beloved of flowers.

Rosalyne Dobbs, Baton Rouge, Louisiana, is a consulting rosarian appointed by the American Rose Society. Her articles have been published in a number of gardening magazines.



A Plantswoman's OASIS IN SUBURBIA

by Lauren Springer



ABOVE: Fascinating plant textures and a subtle variety of greens create a most unusual suburban front yard. RIGHT: Delicate petals are charming against the broad grapelike leaves of *Glaucidium palmatum*.



pring is turning into summer in Newton Square, Pennsylvania, a small western suburb of Philadelphia nestled in the gentle hills of some of the most fertile land in North America. Along the residential streets, ranch-style and split-level houses perch on fluorescent green lawns. The rich soil feeds hulking Norway maples, while tatty-looking Colorado spruces languish in the humid air. Skirting the houses are knobby, harshlypruned rhododendrons; their psychedeliccolored cousins, the Kurume azaleas, glower from the recesses of the backvards. Round and square yews announce countless driveway entrances.

Around a corner, into a cul-de-sac ... what is this? No lawn? Instead, a lacy aqua Alaska cedar (Chamaecyparis nootkatensis 'Pendula') watches serenely over a host of picturesque trees. A prostrate Japanese red pine (Pinus densiflora 'Pendula') wraps itself around the feet of an asymmetrical partner, a Japanese white pine (Pinus parviflora). The red filigree mound of a dwarf Japanese maple (Acer palmatum 'Oridano') snuggles up to the green mound of a Sargent's weeping hemlock (Tsuga canadensis 'Pendula') and the blue of a compact Colorado spruce (Picea pungens 'Glauca Pendula'). A visitor passes a turquoise China fir (Cunninghamia lanceolata 'Glauca') and a graceful blue spruce (Picea pungens 'Thomsen'), which makes a sparkling mockery of its drab plebeian cousins down the street, before reaching the front door of a small sage-green and white home behind a huge Hinoki cypress (Chamaecyparis obtusa).

This is the home and magical garden of Roxie Gevjan and her husband Armen. But you won't find Roxie, the vibrant and opinionated gardener who created this fairyland, by going to the front door. Turn right, down a narrow path of slate and mats of sweet-smelling thyme, brushing the heads of coralbells, columbines, and penstemons along the way. Tufa clumps and trough gardens full of tiny sculpted alpine plants are scattered on the brick walkway. On the right is an alpine house in which two of Rosie's prize winners-the rose and white Primula allionii from the Maritime Alps and delicate North American apricot, shell pink, and white lewisias (Lewisia spp.)-have already peaked, along with most of the other alpines both inside and out in the scree and rock gardens around the back. Now is the time for Roxie's halfacre woodland garden and there you will find her.

A tiny woman in her seventies, with a sharp, well-cut face, Roxie has the intensity and energy of a pack of fireworks. In her blue coveralls, she marches about her beloved domain, digging, mulching, weeding, and otherwise defying nature's and several physicians' orders that she slow down. "I would curl up and die without my garden. This is what makes me strong and happy, keeps me going," she says defiantly. Her husband Armen, a retired physician, nods in agreement. He knows medicine, but he also knows his wife. Supportive of Roxie's obsession and quite smitten by plants himself, Armen helps Roxie mulch and rake, tends to a small, immaculate raised-bed vegetable garden, and chronicles the twenty-six years of growth and change in the Gevjan garden, in wonderfully sensitive photographs. He is the one to run outside after a snowfall in January to capture the drooping, white-clad conifers. After an April rain, he dashes out to catch the water droplets suspended in the hairs of the pasque flowers before they evaporate. On a late October afternoon, he records the red and yellow woodland trees against the soft blues and greens of the conifers.

This gem of a garden was carved from one acre of poison ivy, tulip poplars, and muddy subsoil.



ogether, Roxie and Armen carved this gem of a garden from one acre of poison ivy, tulip poplars, and muddy subsoil remaining from the building of the house in 1961. Roxie

was a late bloomer. Born and raised in inner-city Philadelphia in a large Armenian immigrant family, she hated bugs and worms and had no "green" in her childhood. But after she and Armen moved out of the city to raise a family, she bought some skimmia and sweet box at a local garden center and some conifer cuttings that struck her fancy. (How many gardeners can say they bought such subtle plants first? Most start with marigolds, geraniums, and impatiens.) Now lecturer, writer, expert propagator, and above all, a true plantswoman, Roxie delights in sharing her garden and plants with others who appreciate her seemingly innate understanding of subtle beauty in plant form, texture, and color.

At first, however, there was the battle with the soil. Mixed with subsoil and nutrient-poor from the root feeding of a mature stand of red and white oak, tulip poplar, and American beech, it needed organic matter desperately. Roxie and Armen chipped and mulched their leaf litter and composted garden refuse from the start. Unwanted trees and brush were cleared gradually. Motivated by the breathtaking spring show of several dogwoods in the understory, Roxie added shrubs to create a backbone for the woodland herbaceous plants she was growing to love.





ABOVE: **Roxie Gevian** in her garden. **RIGHT: Blossoms of** Enkianthus campanulatus move like little bells in a gentle breeze. LEFT: Warm autumn colors of a Japanese maple signify a change of season.



Several of those native shrubs are now giants: sweet pepperbush (Clethra alnifolia), a deciduous shrub with fragrant white bottlebrush-like flowers in late summer; oakleaf hydrangea (Hydrangea quercifolia), another summer bloomer with bold, elegant leaves and blossoms and exfoliating bark; the delicate pale rose Rhododendron carolinianum; and spicebush (Lindera benzoin), with its subtle yellow, early spring flowers and fragrant leaves that turn clear yellow above red berries in the fall. Other shrubs, such as the redveined Enkianthus campanulatus and its rare, more finely textured, white-flowered cousin, Enkianthus perulatus, bloom in spring just before the dogwoods. Joining

them is the opalescent pink royal azalea (*Rhododendron schlippenbachii*), and many other azaleas, including Kurumes of more subtle hues than usually found in their tribe. *Mahonia bealei* holds spiny umbrellas of leaves over its bare stems, its fragrant yellow flowers of early spring now giving way to blue waxy berries.

The native upright-flowering *Pieris floribunda* and *Pieris japonica*, the more common import with pendulous flowers, both thrive, escaping the lacebug problems found so often in the area. Similarly, while leafspot fungus disfigures leucothoe and mountain laurel all over the Philadelphia area, Roxie's remain miraculously unscathed. Not inclined to spraying, she has no explanation for this except "dumb luck." However, while few insects or diseases disturb this garden, mammals—including squirrels, groundhogs, and especially rabbits and deer—have learned to relish the Gevjan smorgasbord of choice plants. Roxie fights an endless battle using chicken wire cages that she loathes; plants not encased in this ugly armor may greet her as leafless stubs. This year she may try hanging Lifebuoy soap among the animals' favored plants; some success has been reported with this method and she is thrilled with any new hope.

In early spring, Roxie and Armen removed whatever leaf litter escaped their meticulous fall clean-up, chipped the leaves, and then mulched the entire woodland area, tucking a handful of finely ground leaves under the chin of each plant. The small, simple, lavender hepatica blossom, nestled in its leathery three-lobed leaves, shyly appeared. Golden Adonis amurensis, with its lush ferny foliage, was another brave pioneer. Soon the garden was full of little bulbs: the yellow drops of sunlight that are winter aconites (Eranthis hyemalis), the blue stars of glory-of-the-snow (Chionodoxa luciliae and the smaller C. sardensis), squill (Scilla siberica), white snowdrops (Galanthus nivalis and the larger G. elwesii), and snowflakes (Leucojum vernum), reminiscent of the melting snow in their color and shape. The crescendo built as the white Dutchman's breeches (Dicentra cucullaria), bloodroot (Sanguinaria canadensis), and twinleaf (Jeffersonia diphylla) bloomed, each as ephemeral and beautiful as the next. The true blues of Virginia bluebells (Mertensia virginica) and of three species of lungworts (Pulmonaria spp.) contrasted with the cream, white, and soft yellow of the sweeps of daffodils.

April climaxed as Roxie's rare seedgrown prize, Glaucidium palmatum, covered itself with the palest lavender fourpetaled flowers, its large, light-green palmate leaves unfurling below. With May's arrival, the long-blooming Lenten rose (Helleborus orientalis) finally faded, the cream and purple blossoms turning to chartreuse sepals and seed pods, and by now, every corner of the Gevjan woodland beckons. Along any of several paths, named after gardeners and plantsmen who have inspired Roxie, there is a breathtaking scene. On Grieshaber Strasse-after the rock gardener Karl Grieshaber of Longwood Gardens and the New York Botanical Garden-the blue and white forms of dwarf crested iris (Iris cristata) bloom in great mats beneath delicate red-spurred columbines (Aquilegia canadensis). Creamy Continued on page 44



CLASSICS with American Style

by Lisa Ruffin

ABOVE: An eclectic combination of pitcher plants, mushrooms, asparagus spears, grasses, ferns, and mosses brings new meaning to floral design. RIGHT: Even the concept of a container is challenged as Tharp creates "vases" of grasses and leaves.



hen floral designer Leonard Tharp lectures, he spends a good bit of time talking about the garden of his heart.

Once, baffled, I asked him what exactly he meant when he referred to that ephemeral garden. "In arranging flowers," he replied, "just as in any of the other lively arts, there's a vast amount of practical information you can absorb. But you don't become a true master without first having a muse, a heartfelt, bone-deep inspiration. That's the real key to turning cerebral information into a thing of highest beauty. I have a muse," he said thoughtfully. "That's the garden of my heart."

Last year, after thirty-two years as a retail florist, Tharp looked into the garden of his heart and saw that it was time to change paths. The retail flower business was stumbling into a new phase, and the international world of floral design had its eye trained on America for a definition of her burgeoning style. After some serious soul searching, Tharp decided he could reach more people as a teacher than as a merchant. So last year, without looking back, he closed his floral boutique, Leonard Tharp, Inc., a critical and commercial success in Houston, Texas, for sixteen years, and relocated with partner Thomas Stovall to Washington, D.C., to open an international school of floral design, The Leonard Tharp Conservatory of Floral Art.

The fact that Tharp can not only 'do' but also 'teach' is a rare pleasure indeed for the flower-loving public; for even though his designs have enlivened some of the country's most prestigious addresses — The White House among them — it is here, in the classroom, that Tharp is most inspiring. His classes offer the serious flower arranger a full menu of practical information and application, and students are hard pressed not to leave as appreciably superior designers.

But it is in matters of the spirit that Tharp really makes his mark. His goal is not so much to teach his students mirror tricks as to get them to look for their own muses; he may well show them how to wire and waterpick roses to last, but the real lesson is in rediscovering the rose itself.

Tharp's classes are a kind of reconditioning, both for the commercial florist who needs new inspiration and for the home-garden arranger looking for ideas. In much the same way as he might process tight Asiatic lilies to open up for an abundant English arrangement, Tharp essen-



CLASSICS WITH AMERICAN STYLE

tially processes his students, encouraging them to shake off the shackles and restrictions and to rethink nature. And finally, when they're receptive to experiencing the natural world from a more visceral point of view, to rethink themselves—as floral artists.

Tharp feels that retail florists often become too dependent on the wholesale flower market, forgetting what the plant world is really all about. Tharp himself has been inextricably tangled up with his natural surroundings since he was a child, when he was content to while away the hours amidst gaudy zinnias and brilliant bachelor buttons in his grandmother's garden. It was in that childhood garden that he learned to appreciate the seasons, the cyclical ballet of seed pod to spring growth to full bloom to fruit and finally to brittle death. The rhythm of a flower's short life, the touching beauty of all its parts are second nature to Tharp; fleshy roots, waxy foliage, and thorny stems are as telling for him as the full bloom itself. It's perhaps his sheer comfort with the garden that makes his designs seem so effortless, so horticulturally right, so uncontrived.

That kind of kinship doesn't come from making weekly telephone orders to the wholesale market; it doesn't come from limiting your materials to baker's fern, gypsophila, and Dutch flowers. "Where flower arranging comes from," he says, "is from the garden. That's where the flowers are growing, and just about everything you create in a container you'll have seen in the garden first, whether you remember it or not-whether it's a Roman garland or a single blossom in a Botticelli bottle or a Flemish profusion of full-blown blooms. The astuteness of the floral designer is a direct offshoot of his understanding of the garden, of the way flowers actually grow.

"That sort of natural, comfortable relationship with the horticultural world makes a good designer instinctively know that he doesn't put iris foliage with tulips, for example; their natural foliage can't be improved upon. You wouldn't put snowdrops way down in an arrangement," he continues. "You put them on top, just the way you see them in nature. And you don't put Dutch iris—which lasts exactly twentyfive minutes cut—with open roses; they just don't work together."

Beyond the landscape itself, the classics are Tharp's inspiration; the trendy and trite, he feels, should be avoided at all costs. "The things that last are classic designs. Anything else just falls away in an endless tide of mini skirts and hoola hoops.

"Most of the bad design in this world comes from our inevitable tendency to try too hard. Whatever happened to the single-flower boutonniere? It's simple and classic and lovely, but somewhere along the line, some florist thought bigger must be better, and the next thing you know every shop in the country is turning out boutonnieres the size of cutting beds."

The trick, according to Tharp, is to drink in and understand the classics — spare ikebana, Dutch and Flemish explosions of mass and color, single stems niched in the wall of an Egyptian tomb. Once mastered, a seasoned designer then looks inside himself to reinterpret the music of the classics; he neither copies nor tries to one-up nature, but instead absorbs the lesson and, using it as a point of departure, creates a new work that's infused with his own personality or his client's . . . or even that of the room he's decorating.

"Why try to improve on the classics?" Tharp always says. "Remember the things that are time-tested and take inspiration from them. Don't copy," he cautions. "It's just like fine arts . . . you might study Monet forever, but you don't just regurgitate "Water Lilies." You consider what the water

Leonard Tharp Symposia Scheduled at River Farm

A special series of symposia by Leonard Tharp is being sponsored by the American Horticultural Society at their River Farm headquarters through August 24.

A dynamic speaker in horticultural circles, Tharp has been especially active on the lecture circuit during the past two years, keynoting such prestigious meetings as the American Institute of Floral Designers' national convention and the International Design Symposium.

The symposia at River Farm will include a morning lecture, lunch, and an afternoon workshop. Each session is limited to 20 participants. Contact the American Horticultural Society, 7931 East Boulevard, Alexandria, VA 22308, or telephone 1-800-777-7931 for the complete schedule of lectures and a registration form. lilies evoke in you and create your own design. The last thing I want," he continues, "is for people to come to the conservatory to learn how to do Leonard Tharp arrangements. You wouldn't want to arrange flowers the way I do anymore than you'd want to dress like me. The point is to bring yourself out."

Tharp believes in communicating American style in his designs-not European or Oriental or "high tech" or any of the other catchall phrases bandied about today. "American style is as eclectic as American people," he explains. "Palatial drawing rooms with epergnes spewing larkspur are no more-or less-American than sunflowers on a Southern front porch or coral vine in an alleyway. There's beauty in all of it; when classic style is translated into indigenous language, the result is as American as you can get," he continues. "That's what the global flower world is waiting to hear from this side of the Atlantic, and it's what American florists must learn to articulate if their designs are to be timeless and unique."

Indigenous materials are a kind of floral soapbox for Tharp. He realized some years ago, with the new availablity of Dutch flowers, that the exotics had become ordinary all of a sudden; any grocery store had buckets of them. But not everybody could see the poetry of a sheaf of local summer grasses. Or a cornucopia of fullblown peonies and shrimp plant. Or a containerless arrangement of wild asparagus and Iceland poppies. "When I took to the ditch for inspiration," says Tharp, "it completely changed my life. Weeds and indigenous materials are beautiful in themselves and perfectly natural enhancements to fancy hybrids."

In fact, no natural elements are beneath Tharp's consideration in an arrangement, even—and especially—non-floral materials. The plant is observed in all its constituent parts and used in every phase of its life to celebrate a space, a mood, an emotion.

It is the richness of Tharp's philosophy that seeps into his students' consciousness, lasting far longer than whatever tricks of the trade he might teach them in the process. A new perspective on nature itself, a second look at the soul—this is the essence of Leonard Tharp.

Lisa Ruffin, former senior editor of Texas Homes magazine, wrote the text for the book Leonard Tharp: An American Style of Flower Arrangement.

With Appreciation

Heman P. Adams Dorothy J. M. Allen Edward Ancewicz Edith Ruth Anderson John H. Angell J. Lee Armstrong Sally Averkamp Mary Ellen Avery John Bailey Norman T. Baker Sharon L. Barak Tal Barnidge Estelle Barnes Joyce Barnes Nancy Bartholomew James A. Bayard, Jr. Cathy Beard Veronica W. Behnert Eva Bronson Helen F. Brown Janet Brown Thomas E. Brown Iris J. Brustad Mrs. Ora M. Campbell May M. Carrell C. W. Carter Mrs. W. M. Causey, Sr. Sherry S. Chaillou Richard C. Cochran Olivette H. Connor Karen G. Cooper Muriel Cottingham Nellie Cowan G. H. Creglow Merle F. Cressland, M.D. Mrs. William H. Crouse Judith Daniel Ian Delmastro Mrs. Michael A. Domaszewicz Mrs. L. L. Doyle Kathryn O. Dunn Ronnie K. Eaton Margaret Ellis Mrs. Dixon Falk Mrs. A. F. Fick Mrs. Stanley Frolio Karen Fry Melinda W. Gallagher Kamla Gauri Iody Gebhardt Jo Ann Gillespie Marlea A. Graham Paula Gregorson Henry E. Griffith Liga Gutmanis Chervl A. Harmon Barbara Heffernan R. F. Hemphill, Jr. Maryen Herrett Margaret B. Hicklin

1988 Seed Donors



Many members contributed generously to the 1988 American Horticultural Society Seed Program, and the Society gratefully acknowledges their participation in this successful annual project.

Charles H. Hill Karen Holmgren Ms. Lynell G. Hood J. Aubrey Houghton Dennis C. Jans Alice M. Jones Neil Jordan Maurice Kahn Robert T. Kemp M. A. Klein Miss Charlotte Klenz Peter J. J. Kosiba Martha Kreswetter Lesia Laskus Clare B. Le Brun Gail Leddy Bridget Lewin Mrs. Dorothea Lindsey Mrs. Willard Lipps Theta Lourbacos Sandra Lydy Daniel J. Lynch Eileen D. Lynch Robert Macy Paul C. Mango Henry Marc Mr. Norman E. Martin William H. Mathers Elsie Matson Anna P. Matthews John R. Mavor Shirley McConahay E. L. McKinley Ms. B. L. McMartin I. C. Mikkelsen Iennifer Miller Sue A. Mittermaier Mr. and Mrs. Jesse Moore Charles A. Nemecek Mrs. John M. O'Connor Kathleen O'Connor Mrs. John S. Olson D. M. Overton Harold J. Packard David C. Passafiume Barbara A. Pastuszak Kenneth A. Peart, M.D. Ioe Webb Peoples Vincent I. Perricelli Gregory Piotrowski Miss P. M. Porter Robert A. Pulford Noel David Pullam William A. Raab Sol Rabkin Charles Reaux Susan M. Reed Ann M. Reeves Nancy W. Rennie Mrs. A. W. Rice D. H. Robertson George Robson Nancy Seaberg Mary P. Sellars W. Scott Shrewsbury Dr. A. J. Shulman Barbara K. Smith Janet M. Strauss Mrs. William Suhr Gail Therrien Richard W. Thorne Mrs. James D. Vance C. Elizabeth Van Dyke Vieno Vehko Edward Vitins Betty J. Warner Betsy Washington Mrs. L. B. Watson Albert A. Wellings Barbara D. Wetzel Bruce Whelihan Ellie Smyer White Mrs. Alfred H. Williams Ruth T. Williams Mr. and Mrs. Jeff Wilson John N. Wilson Mrs. Lawrence Wong

The Lighter Look in Peonies

rends today are for the lighter touch in garden plants as well as food and clothing, and the single peony fits in perfectly. With flowers carried on strong, slender stems, most have the ability to resist wind and rain without toppling, saving the need for staking. Yet all the while they keep the best attributes of the older peonies-vigor, longevity, and garden-value foliage.

Up until the 1930s there were cultivars of only two peony species on the American market. One, *Paeonia officinalis*, the Memorial Day peony, was beloved by pioneer women as they journeyed west. This species is native to Europe and can have either single or double blooms and white or red flowers. It has been used in household gardens as a sturdy and reliable ornamental for centuries. The other, the later-blooming but more common Paeonia lactiflora, was usually in the form of doubles-beautiful to look at but requiring staking to hold up its large, heavy blooms. The Paeonia lactiflora is native from Tibet to China and Siberia and is found in a range of reds, whites, and pinks. Over the years, many different forms and colors of these species appeared, but since the pollen-bearing single form is the best seed producer, a number of variations of this form were created, primarily in a wonderful array of reds. Some of these, such as 'Flame' and 'Scarlet O'Hara' are still prominent today.

Working independently, three peony en-



Excellent for outdoor gardens and indoor bouquets, 'Sea Shell' (above) and 'Flame' (opposite).

Every 'Single' One's a Beauty!

Early Reds (all hybrids)

- 'Dad' (Glasscock-Krekler): very large cherry red
- 'Flame' (Glasscock): hot pink tints, excellent for cutting
- 'Golden Glow' (Glasscock): glowing coral red, sturdy stems
- 'Scarlet O'Hara' (Glasscock-Falk): very tall and vigorous

Early Whites and Creams (all hybrids)

- 'Archangel' (Saunders): large, kidglove texture
- 'Garden Peace' (Saunders): tall, has lateral flower buds
- 'Requiem' (Saunders): blooms one week later than 'Garden Peace'
- 'Sanctus' (Saunders): dwarf that has large leaves and a round bush form
- 'White Innocence' (Saunders): tall, anemonelike flowers with pink and green centers

Early Pinks (all hybrids)

- 'Horizon' (Saunders): pale fleshtone, large yellow center
- 'Roselette' (Saunders): very vigorous rose-pink
- 'Athena' (Saunders): pink streaks on ivory petals

Midseason to Late-Flowering

- (all are cultivars of the species *P. lactiflora*)
- 'Krinkled White' (Brand): textured white
- 'Le Jour' (Shaylor): white, old but still popular
- 'President Lincoln' (Brand): large, red
- 'Seashell' (Sass): clear pink, good cut flower
- 'Stardust' (Glasscock-Falk): white cupped petals



thusiasts, Edward Auten Jr., Lyman Glasscock, and Dr. A.P. Saunders, started crossing these two species around the time of World War II. Dr. Saunders expanded his efforts to make every possible cross between the nearly thirty species from Europe and Asia. He ended up with cultivars that extended the season of bloom by three weeks and with a myriad of colors never before seen in peonies. Single cultivars are now available in reds, pinks, salmons, corals, yellows, whites, and creams.

It takes years to bring a new cultivar to commercial availability; from seed harvest to typical bloom may take eight years. Propagation is done almost entirely by root division. Many of the hybrids such as 'Flame' have contorted root systems that are hard to divide and that yield few divisions. This is because the eyes are clustered on top of a narrow neck rather than being distributed around a larger crown. Such a slow increase in single peony plant propagation has made these "new" cultivars scarce, and in many cases available only through growers who specialize in peonies. Tissue culture has not yet been perfected in the industry.

Single peonies are not only beautiful, but adaptable in the landscape. In the garden, try a single cultivar as a focus or specimen. Use only one, such as the regal pink 'Roselette', or if space is available plant three of them together.

A hedge of peonies along a picket fence is highly effective. For an informal effect, use several different cultivars that can extend the blooming period for up to eight weeks. Or consider a border on each side of a path. The low, early white 'Sanctus' makes a spectacular sight, and the tropicallooking foliage remains crisp until late fall. Single peonies may be used freely in your perennial borders—just remember that peonies are difficult to transplant because they take quite a while to recover.

Singles are great for cutting and bringing indoors for bouquets or more sophisticated arrangements. If you wish to cut a lot of blossoms, plant peonies in your cutting bed. Remember to wait a couple of years before cutting, and always leave two bottom leaves on each stem for next year's growth. They may also be cut in bud (when the first petal just starts to unfurl). Strip off the foliage, wrap in paper, and store dry in the refrigerator. This will prolong their availability for up to six weeks.

The care of peonies is relatively simple. They prefer well-drained soil, full sun, and plenty of air circulation. They require cold dormancy to set flower buds; however, Southern gardeners can plant the early hybrids (rather than the later lactifloras) to avoid this.

Peonies should be planted in the fall, spaced three to four feet apart. Plant with the roots down and the eyes up, the top eye no more than two inches below ground level. This is crucial, as peonies will often fail to bloom if planted too deep. Keep the plants weed-free by shallow cultivation, and mulch after the first hard freeze. Peonies can withstand dry weather fairly well, but be sure that they receive sufficient water during active spring growth and in the late summer when the next year's buds are developing.

Allan L. Rogers is the owner of Caprice Farm Nursery in Sherwood, Oregon.

Dutch Bulbs Direct From Importer...

Buy where the professionals buy!

This year, use the Van Engelen Wholesale Catalog of Bulbs to add the highest quality of flowers to next spring's garden.

Now you, too, can buy where professional gardeners shop. Send for our free catalog featuring Tulips, Daffodils, Narcissi, Crocus, Hyacinths, Iris, Muscari and many other bulbs, You'll also find Indoor Paperwhites and Amaryllis. SPECIAL OFFER: Mammoth Darwin Hybrid Tulips—as large as 6" across! Top size, multicolored and 100% guaranteed to flower. 100 Bulbs delivered anywhere in the continental U.S.

.... Only \$19.95

 Please send me Mam win Hybrids/100. 	
Payment enclosed	1\$
□ Charge to:	
Master Card	🗆 Visa
Exp. Date	
Act. No.	
Name	
Address	
City	
State	Zip

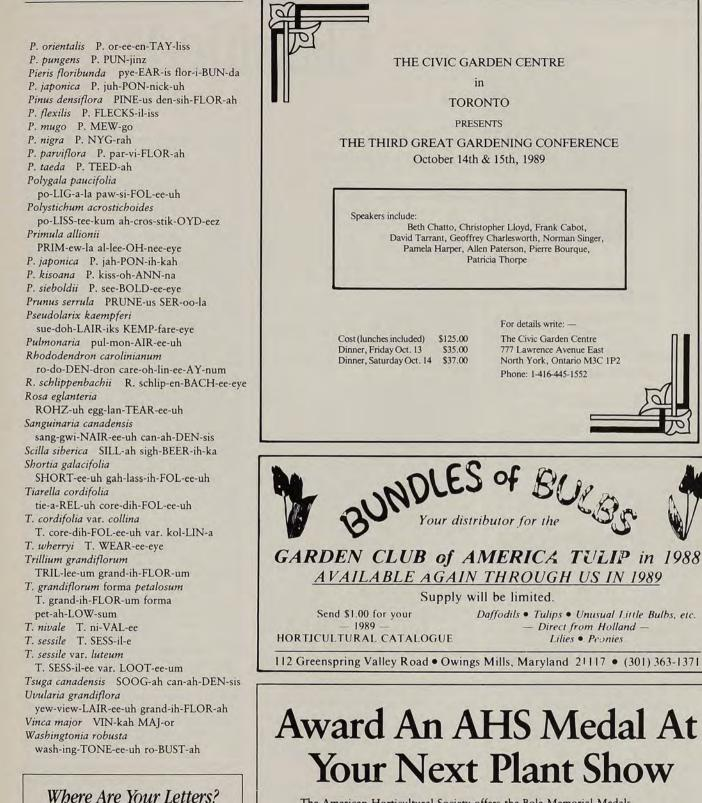
Van Engelen Inc.

Stillbrook Farm Maple Street, 307-X, Litchfield, CT 06759

Pronunciations

Acer griseum AY-ser GRIS-ee-um A. palmatum A. pal-MATE-um Adiantum pedatum ah-dee-ANT-um pe-DATE-um A. pedatum var. aleuticum A. pe-DATE-um var. al-ee-YEW-ti-kum Adonis amurensis ah-DON-iss am-ur-EN-see Ajuga reptans ah-JEW-gah REP-tans Anemone japonica a-NEEM-o-nee jah-PON-ih-kah Anemonella thalictroides a-NEEM-o-nell-a thah-lict-OYD-eez Aquilegia canadensis ak-kwi-LEEI-ee-uh can-ah-DEN-sis Arisaema dracontium air-iss-SEEM-ah drah-KONT-ee-um A. sikokianum A. sih-koe-key-AY-num A. triphyllum A. try-FILL-um Asarum europaeum ass-AIR-um your-ROP-ee-um A. shuttleworthii A. shut-el-WORTH-ee-eve Athyrium goeringianum a-THIRE-ee-um ger-rin-jee-AN-um Begonia grandis bi-GON-ee-uh GRAN-diss Betula nigra BET-yew-la NYG-rah B. utilis var. jacquemontii B. EW-ti-lis var. zhahk-a-MONT-ee-eye Camellia japonica kah-MEAL-ee-uh jah-PON-ih-kah Chamaecyparis nootkatensis kam-ee-SIP-er-us noo-kah-TEN-sis C. obtusa C. ob-TOOS-ah C. pisifera C. pih-SIFF-er-ah Chionodoxa luciliae ky-on-oh-DOCK-sah loo-SIL-eye-ee C. sardensis C. sar-DEN-sis Chrysogonum virginianum var. australe chris-OG-oh-num vir-GIN-ee-a-num var. aw-STRAL Clethra alnifolia KLETH-rah awl-ni-FOL-ee-uh Cornus canadensis KOR-nus can-ah-DEN-sis Corvdalis cashmeriana ko-RID-a-lis cash-me-ree-AH-na Crocus tomasinianus CROW-cuss tom-a-see-nee-AH-nus Cunninghamia lanceolata cun-ning-HAM-ee-uh lance-ee-o-LAY-ta Dicentra cucullaria die-SEN-trah koo-kul-LAIR-ee-uh D. eximia D. ex-IM-ee-uh Dodecatheon meadia doe-dee-KATH-ee-on MEAD-ee-uh D. pulchellum D. pull-KELL-um Enkianthus campanulatus enk-ih-AN-thuss cam-pan-you-LAY-tuss E. perulatus E. pair-you-LAY-tuss Epigaea repens ep-ih-JEEH-ah REP-enz

Eranthis hyemalis air-AN-this hy-eh-MAY-liss Ficus pumila FIKE-us PEW-mil-ah Galanthus elwesii gah-LAN-thuss el-WEZ-ee-eve G. nivalis G. nih-VAL-iss Galax urceolata GAY-lax your-see-oh-LAY-ta Gaultheria procumbens gaul-THEER-ee-uh pro-COME-benz Glaucidium palmatum glaw-SID-ee-um pal-MATE-um Hakonechloa macra hah-koh-nee-KLOH-ah MACK-rah Helleborus orientalis hell-eh-BORE-us or-ee-en-TAY-liss Hydrangea quercifolia high-DRAN-gee-ah quer-sih-FOL-ee-uh Hypoxis hirsuta hi-POKS-is hir-SOOT-ah Ipomoea quamoclit eye-POME-ee-ah QUAM-oh-klit Iris cristata EYE-ris kris-TAY-tah Jasminum polyanthum jazz-MINE-um po-lee-ANTH-um Ieffersonia diphylla jef-er-SON-ee-uh die-FILL-ah Kirengeshoma palmata kir-eng-ah-SHOW-ma pal-MATE-a Lathyrus odoratus lah-THIGH-rus oh-dor-ATE-us Lavandula angustifolia lah-VAN-doo-lah an-gus-tih-FOL-ee-uh L. × intermedia L. × in-ter-MEAD-ee-uh L. latifolia L. lat-ih-FOL-ee-uh L. officinalis L. oh-fiss-ih-NAL-is L. spica L. SPIKE-kah L. stoechas L. STOY-kas L. vera L. VER-ah Leucojum vernum lew-KOJ-um VER-num Lewisia LOU-iss-ee-uh Lindera benzoin LIN-der-ah BEN-zo-in Liriope muscari li-RYE-o-pe mus-KAH-ree Magnolia acuminata mag-NOL-ee-uh ah-kew-min-ATE-ah Mahonia bealei mah-HONE-ee-uh BEEL-ee-eye Mertensia virginica mehr-TENZ-ee-uh ver-JIN-i-ka Mitchella repens mitch-EL-ah REP-enz Osmanthus delavayi oz-MAN-thuss de-LAV-ay-eye Paeonia lactiflora pee-OWN-ee-uh lack-ti-FLOR-ah P. officinalis P. oh-fiss-ih-NAL-us Pachysandra terminalis pak-ih-SAN-drah ter-min-AY-liss Perovskia atriplicifolia pe-ROFSK-ee-uh ah-tri-pli-ki-FOL-ee-uh Phlox divaricata flox die-vah-rih-KAY-ta P. stolonifera P. stow-low-NIH-fer-ah Picea abies PICE-ee-ah AY-beez



After publishing letters in the past

two issues of the magazine, sud-

denly our mailbox was empty.

Please let us hear from you, par-

ticularly about this issue which in-

troduces some new design ele-

ments into its pages. Let us know

what you think-pro or con!

The American Horticultural Society offers the Bole Memorial Medals, designed by Victor Schreckengost, a nationally known sculptor and industrial designer. These medals are awarded to individuals for horticultural excellence at regional shows put on by plant societies who are members of AHS. The gold medal requires 15 species or cultivars of blue ribbon quality; the silver medal 8 species or cultivars. These need not be all of the same species. The medal measures one and a half inches across with a ring attached so it can be worn on a chain or ribbon. The date and the recipient's name can be engraved on the back.

Requests for applications, which must be made three months in advance of the event, can be obtained from Mrs. Benjamin P. Bole, Jr., Chairman, 1 Bratenahl Place, Cleveland, OH 44108.



The American Horticultural Society offers the opportunity to schedule a significant exhibition of landscape design

"The Gardens of Fletcher Steele"

ould your local art museum, garden club, or area university department of landscape design like to host this dramatic and informative exhibit? The traveling unit consists of 33 framed black and white photographs representing 13 gardens, supplemented by 8 didactic panels, each presenting a specific design problem and solution through plans, drawings, and photographs of the progression. Panel text is included. Five 4' x 6' color panels show the best of Steele's surviving work. Contract dates for the exhibition are available beginning in September 1989.

For bookings and further inquiries, call the American Horticultural Society 1-800-777-7931

Classifieds

Classified Ad Rates:

\$1 per word; minimum \$20 per insertion. 10% discount for three consecutive ads using same copy, provided each insertion meets the \$20 minimum after taking discount. Copy must be received on the first day of the month two months prior to publication date. Send orders to: American Horticultural Society Advertising Department, 80 South Early Street, Alexandria, Virginia 22304. Or call (703) 823-6966.

AFRICAN VIOLETS

America's Finest – 177 best violets and gesneriads. Color Catalog and Growing "Tips" \$.50. FISCHER GREENHOUSES, Box H, Linwood, NJ 08221.

THE AVANT GARDENER

DIFFERENT, EXCITING, GREAT FUN TO READ—for the gardener who wants to get more out of gardening! Subscribe to THE AVANT GARDENER, the most useful, most quoted of all gardening publications. Every month this unique news service brings you the newest and most practical on-going information—new plants, products, techniques, with sources, plus feature articles, special issues. 20th year. Awarded Garden Club of America and Massachusetts Horticultural Society Medals for outstanding contributions to horticulture. Curious? Sample copy \$1. Serious? \$10 full year (reg. \$15). THE AVANT GARDENER, Box 489M, New York, NY 10028.

BIRD DETERRENT

SCARE BIRDS FAST! From Fruit Orchards, Gardens, Residential, and any problem area. Environmentally Safe! For a free color brochure contact: HARTMANN'S PLANTATION INC., P.O. BOX E, 310 60TH STREET, DEPT. AHS, GRAND JUNCTION, MI 49056, PHONE: (616) 253-4281.

BONSAI

BONSAI TREES, pottery, books, tools, trays, supplies, and soils. Catalog \$2.50. BONSAI CREATIONS, P.O. Box 7511AH, Ft. Lauderdale, FL 33338.

BONSAI PLANTS, INDOOR AND OUT-DOOR, IMPORTED POTS AND TOOLS, BOOKS, SUPPLIES. CATALOG \$1. BONSAI FARM, BOX 130W, LAVERNIA, TX 78121.

BONSAI, dwarfed conifers, pines, maples, tropicals, stock, and cuttings. Catalog \$1.25. MATSU-MOMIJI NURSERIES, P.O. Box 11414, Philadelphia, PA 19111. (215) 722-6286.

BOOKS

THE EXOTIC PLUMERIA (Frangipani), Revised and Expanded by Elizabeth and Sharon Thornton. Answers to your questions on cul-

tivation, propagation, fertilization, and storage with over 75 different cultivars identified in color. Send \$13 PLUMERIA SPECIALTIES, 8431 Winningham, Houston, TX 77055.

Out of print, scarce, and antiquarian gardening and botanical books. Catalogs issued regularly. Write to WHEELBARROW BOOKS, 22, Brangwyn Avenue, Brighton, Sussex, BN1 8XG, England.

CAROL DIDRICK'S LITTLE RED BOOK ON OLD GARDEN ROSES. Where to get them and where to plant them. An introduction to OLD GARDEN ROSES. Each book signed and numbered. Send \$14.95 post paid. CAROL DIDRICK, 1535 Willard Drive, Orrville, OH 44667. *Please add \$2 out of country mailing.

BULBS

Bulbous Plant Journal, HERBERTIA and Quarterly Newsletter. Color-filled articles on bulbs, corms and tubers of Amaryllidaceae and related families. \$20/yr. APLS-AH, P.O. Box 985, National City, CA 92050-0241.

CARNIVOROUS PLANTS

SPECTACULAR CULTIVATED CARNI-VORES! Rare and Bizarre Varieties. Attractive, Educational, and Practical. Informative Illustrated Catalog \$1. WORLD INSECTIVO-ROUS PLANTS, Box 70513-C, Marietta, GA 30007.

Carnivorous and woodland terrarium plants and supplies. Catalog FREE. PETER PAULS NUR-SERIES, Canandaigua, NY 14424.

GARDENING ACCESSORIES

GOATSKIN GLOVES. Tough, lightweight, napa goatskin stretches and becomes form-fitting, giving wearer ultimate in fit, grip, dexterity. Natural lanolin in leather keeps hands soft. Sizes 7-10 or send outline of hand. \$9.50 postpaid. PUTNAM'S, Box 295-AH, Wilton, NH 03086.

GREENHOUSE ACCESSORIES

COMPLETE MIST PROPAGATION SYS-TEMS. Get phenomenal propagation results, indoors-outdoors. Environment sensitive controlled. FREE BROCHURES. AQUAMONI-TOR, Dept. 4, Box 327, Huntington, NY 11743. Tel: (516) 427-5664.

HERBS

HERBS – Annual/perennial; extensive collection. Perennials – Large selection for sun/shade. Sedum – Tall, medium, carpeting; many varieties. Visit Living Room Gift Shop for herbal treats. Display gardens. Retail catalog \$1.50; Wholesale list (Business SASE). WRENWOOD, RT. 4, BOX 361, Berkeley Springs, WV 25411.

HOSTAS

Also JAPANESE AND SIBERIAN IRISES, DAYLILIES, AND PEONIES. Current catalog \$1 (refundable). CAPRICE FARM NURS-ERY-AH, 15425 SW Pleasant Hill, Sherwood, OR 97140. (503) 625-7241.

HOUSE PLANTS

EXOTIC – Delivered to your doorstep. Rare Jasmines, Begonias, Herbs, Orchids and more are listed in our 125-page, color illustrated mailorder catalog. \$3 refundable with your order. LOGEE'S GREENHOUSES, Dept. AH, North St., Danielson, CT 06239.

ORCHIDS, GESNERIADS, BEGONIAS, CACTI & SUCCULENTS. Visitors welcome. 1988-89 catalog \$2. LAURAY OF SALISBURY, Rt. 41 (Undermountain Rd.), Salisbury, CT 06068. (203) 435-2263.

IRISES

Bearded Irises – 7 mixed names \$10. Postpaid color catalog \$2. Many iris types. COMAN-CHE ACRES IRIS, Dept. AH, Gower, MO 64454.

NURSERY STOCK

Ornamental, hardy trees, shrubs, perennials. Catalog, \$2. OWEN FARMS, Route 3, Box 158-A-AH, Ripley, TN 38063.

ORCHIDS

ORCHIDS! ORCHIDS! STAGHORN FERNS! BROMELIADS, BOOKS, GROWING SUP-PLIES. FREE CATALOG. FOX ORCHIDS, 6615 WEST MARKHAM, LITTLE ROCK, AR 72205. (501) 663-4246.

PLANTS (UNUSUAL)

Distinctive plants for your garden and landscape. Scarce, unusual and many old favorites. Well established in 4" pots, ready for you to grow on. FREE catalog. APPALACHIAN GAR-DENS, Box 82-A, Waynesboro, PA 17268. (717) 762-4312.

RARE COLLECTORS ITEMS – Guaranteed-Adeniums, Aroids, Cycads, Palms, Platyceriums, etc. List-stamp. JERRY HORNE, 10195 SW 70th Street, Miami, FL 33173.

RARE SUCCULENTS, CAUDICIFORMS, EU-PHORBIAS, SANSEVIERIAS, LOW LIGHT PLANTS, OTHER EXOTICS. Catalog, \$1.50, deductible from first order. SINGERS', 17806 Plummer St., Dept. A, Northridge, CA 91325. UNUSUAL PLANTS for landscaping and collectors – 140 Bamboo, 200 Palms, 100 Cycads, 1,000 Books. Three dangerously crammed catalogs \$5. ENDANGERED SPECIES, Box 1830-A, Tustin, CA 92680.

POSITION AVAILABLE

WANTED: Full-time Gardener (flowers, trees, vegetables) on 13-acre estate on Cape Cod, MA. Housing furnished on premises. Please write F. CRAWFORD, Box 24932, Cleveland, OH 44124, giving details on background, experience, and references.

POSITION WANTED

EXPERT PROPERTY CARE. Land, Flora, Structures, Administration, all capably handled. Permanent position sought with responsibilities. Will live on site. L.S., P.O. Box 761, Ojai, CA 93023.

PUBLICATIONS

THE BUSINESS OF HERBS. A Bimonthly Journal. Comprehensive reporting, trade news, marketing hints, personality profiles, grower resources, and more. Sample \$3. Subscription \$20/yr (USA). Brochure/SASE. NORTHWIND FARM, Route 2, Box 246A, Shevlin, MN 56676.

RHODODENDRONS

RHODODENDRONS for Eastern Gardens. FREE descriptive listing. CARDINAL NURS-ERY, Rt. 1, Box 316M, State Road, NC 28676. (919) 874-2027.

RHODODENDRONS AND AZALEAS-Select from 1,000 varieties with many new, exciting introductions. Also Laurel, Andromeda, Holly, Conifers, Rare Plants and Trees. Mailorder catalog \$2. ROSLYN NURSERY, Dept. AH, Box 69, Roslyn, NY 11576. (516) 643-9347.

ROCK GARDEN PLANTS

Rare Alpines, Wildflowers, Dwarf Conifers, Ground Covers, colorful Rock Plants, hardy Rhododendrons, Bonsai Books. Catalog \$2. RICE CREEK GARDENS, 1315 66th Ave. NE, Minneapolis, MN 55432. (612) 574-1197.

ROSES

HORTICO ROSES: Hard-to-find varieties, new Austin hybrids (new English garden roses), hardy Canadian Explorer roses, and many others. Catalog listing over 350 varieties available on request at \$2. HORTICO INC., 723 Robson Rd., Waterdown, ON LOR 2H0 Canada. Phone (416) 689-6984.

SEEDS

Seeds, free sample and price list of evergreen seeds, WAUKESHA SEED COMPANY, P.O. Box 1820, Waukesha, WI 53187.

THE WORLD'S LARGEST and most famous seed catalog. Over 225 pages, 4,000 varieties, 1,000 color pictures. A major book of reference. The Encyclopedia of how and what to grow from seed. Vegetables, potted plants, exotics, perennials, alpine, rockery, latest and best annuals, trees, shrubs, bulbs from seed; includes rare items unobtainable elsewhere. Write for free copy, allowing three weeks, or enclose \$2 for first class mail: THOMPSON & MOR-GAN, INC. Dept. AHC, P.O. Box 1308, Jackson, NJ 08527.

WORLD-FAMOUS SELECTION OF RARE SEEDS, specializing in hard-to-find species from every continent, from tropical rain forest to alpine snowline. Thousands of exquisite perennials, flowers, trees, grasses, cacti. Fragrance plants, unusual ornamentals for drying, wildflowers, dye plants. Fine culinary herbs, distinctive heirloom and imported vegetables, plus our unique collection from the Zapotec Indians of Mexico's high Sierra Madre. Detailed catalog \$1. J.L. HUDSON, SEEDMAN, P.O. Box 1058-AT, Redwood City, California 94064.

TETRAPLOID DAYLILIES

Over 700 hybrids, exotic new Tetraploid Introductions. Catalog \$1, deductible with order of plants. SEAWRIGHT GARDENS, 134 Indian Hill, Carlisle, MA 01741. (617) 369-2172.

WILDFLOWERS

UNCONVENTIONAL, RARE AND FAMIL-IAR NATIVE WILDFLOWERS AND CUL-TIVATED PERENNIALS for formal or naturalist areas. Top quality nursery-propagated plants. Descriptive Catalog \$3. NICHE GAR-DENS, RTE. 1, Box 290, Dept. A, Chapel Hill, NC 27516.

BROOKSIDE WILDFLOWERS. Nursery propagated native plants. Send \$.25 stamp for our plant list. Rt. 3, Box 740-AH, Boone, NC 28607.



But when you do have a problem or a question, give us a call at 1-800-777-7931 or write to the: **Membership Department**, American Horticultural Society, 7931 East Boulevard Drive, Alexandria, Virginia 22308.

SHOWCASE / BY MARY MAGUIRE LERMAN

Plantings Enliven Minneapolis Parks

he opportunity to visit Minneapolis' parks-nearly 5,000 acres of land, more than 1,400 acres of water, 38 miles of walking paths, 38 miles of bike paths, and 55 miles of parkways that meander through both formal and natural settings-will be one of the highlights of the American Horticultural Society's Annual Meeting this year.

Just as the state of Minnesota is the Land of 10,000 Lakes, the city was built around a natural water feature. In 1680, Father Louis Hennepin, a Franciscan missionary for whom the county is named, discovered a magnificent waterfall on the Mississippi and named it St. Anthony Falls after his patron saint, Anthony of Padua. This water source brought pioneers and allowed the establishment of flour and saw mills; until recently, Minneapolis was known as the "Mill City." The falls, which have receded and collapsed over the years, can be viewed best from nearby Nicollet Island Park or the famous Stone Arch Bridge built by railroad magnate James J. Hill. (Hill also left a legacy to gardeners when he imported highly invasive quackgrass to prevent erosion along his tracks.)

The first tract of parkland was donated to the city in 1857—only a year after Minneapolis was chartered—by early pioneer Edward Murphy. Other tracts were donated but little action was taken until 1882, when the city's board of trade launched a parks campaign. An affirmative citywide vote early the next year led to the establishment of the Board of Park Commissioners and the transfer of the lands to its jurisdiction.

H.W.S. Cleveland, a noted landscape architect, developed a plan that included, among other features, a series of parkways around the city's many lakes that would evolve into a "Grand Rounds" parkway encircling the city. Such an ambitious plan took many years of acquisition. Finally, in 1906, development began under Super-



ABOVE: Tucked among the grey boulders, Verbena canadensis and purple asters decorate the rock garden in the fall. RIGHT: Visitors enjoy a stroll through the rose garden in Lyndale Park, the second oldest public rose garden in the nation.

intendent Theodore Wirth, a horticulturist and park designer trained in Switzerland, France, and England, whose dream was to have a park within five city blocks of every child. He also promoted recreational activities, at a time when "Keep Off the Grass" signs were more typical of most park systems.

One of the first proposals of Wirth's administration was a public rose garden. He had built the first public rose garden in the nation while in his previous position in Hartford, Connecticut. The Minneapolis rose garden, the second oldest in the nation, is in Lyndale Park on the northeast shore of Lake Harriet. Before the garden was established eighty years ago, few attempted roses outdoors in this area, assuming them too difficult for a northern climate. But Wirth wrote of the garden: "Even in the first year, it produced a highly satisfactory display of blooms, and has continued to do so ever since."

The sixty-two center beds feature hybrid tea, floribunda, grandiflora, and miniature roses. Many hardy shrub roses can be seen outside the garden fence; an All-America Rose Selections test garden runs along the inside of the fence.

In the upper garden is a nineteenth cen-

tury bronze and marble fountain from the Villa Montalto near Fiesole, Italy, decorated with puttis and satyrs and donated in 1920 by Frank Heffelfinger, a member of one of the city's milling families. East of the fountain is the annual-perennial display garden added in 1963. Formal canna beds and quilt pattern beds line the central garden area with perennial borders on either side. At the east end of the garden is another fountain, carved by local sculptor Charles S. Wells and first installed downtown in 1915. Hennepin and other early settlers are memorialized in its marble base; eight bronze turtles in the basin area draw children to the fountain the minute they enter the garden. To the east and south of the fountain is the arboretum area established by Wirth in 1910-12, and containing such choice woody plants as the cucumber magnolia (Magnolia acuminata), golden larch (Pseudolarix kaempferi), and twenty-foot Japanese upright yews with striking mahogany bark. Also in the arboretum are several Heritage Trees-the largest specimens found in the city-including river birch (Betula nigra), Swiss mountain pine (Pinus mugo), Austrian pine (Pinus nigra), and Norway spruce (Picea abies). In recent years many new trees have been added, planted in groves by genus, to replace sections destroyed by a 1981 tornado.

That same tornado is partly responsible for the restoration of the rock garden across a road from the rose garden. The garden was first built in 1929-30 when rockeries were the rage, using more than 350 tons of Oneota dolomite rock hauled by train and horse cart to the site from nearby Diamond Bluff, Wisconsin. Formed in a prehistoric ocean 500 million years ago, many of the rocks have pores or vugs lined with quartz crystals that sparkle under the sun.

However, the garden's original design is best described as what Reginald Farrer called the "Devil's Lapful" in his book, *My Rock Garden*—a lot of square boulders scattered around randomly with plants stuck between them. Adding insult to injury, it was laid out under a young oak forest and soon proved a maintenance nightmare. By 1946 it was abandoned, and thirty years later only one or two rocks could be seen under the mature oaks.

The oaks were leveled by the tornado in June 1981, and two years later high school youths cleared seventeen flatbed trucks of debris from the site. Still, eighty percent of the rocks' height remained buried in nearly forty years of forest debris. Betty Ann Mech, local rock garden nurserywoman and designer, then began what could only be described as an archeological dig.

To rid the area of a creeping Charlie ground cover, crews skimmed off the top six to twelve inches of soil with a frontend loader and buried it in a five-foot pit. Then the backhoe began excavating the rocks and sorting them under Mech's guidance. The soil was too rich and humusy for rock garden plants, so coarse sand was hauled in to mix with it. In a month, the outline for a large cliff was graded and a few rocks installed. But by now, the budget excess that had funded the initial effort was gone. In order to continue the project, the park department would have to interest local garden groups and individuals in aiding the project.

The magic began with a gift from a local guardian angel, which funded the completion of the cliff the following spring. Once a small area was built, others could



AHS Members to Tour Park Attractions

On the afternoon of Saturday, July 29, participants in the American Horticultural Society's Annual Meeting will tour the rose and rock gardens on Lake Harriet, where local rose enthusiasts and rock garden experts will be on hand to answer questions, and the Minneapolis Sculpture Garden and Cowles Conservatory. They will end the tour with refreshments at the Walker Art Center.

Visitors to Minneapolis can get information on special parks and recreation activities scheduled each week by calling (612) 348-PARK. imagine its expansion and donations began to arrive. Local nurseries provided plants, and the Dayton-Bachman Flower Show sponsored a benefit for the rock garden in 1985.

In the past five years, one acre of the old rock garden has been rebuilt into outcroppings and rockeries with a low-maintenance design. Volunteer gardeners have planted and weeded the display, which features dwarf conifers, hardy alpines, and perennials. Some woody plants are given protection against animals and sunscald; the herbaceous plants need no protection other than snow. The small ornamental trees include many crabapple varieties, star magnolia, amelanchier, Japanese tree lilac, and chionanthus. Among the herbaceous successes are pasque flowers, aubrieta, creeping phlox, arctic phlox, achillea, veronica, aquilegia, linums, sedums, minor bulbs, cacti, and species tulips.

Just as old as the Lyndale Park rose garden is the Eloise Butler Wildflower Garden and Bird Sanctuary. It was established in 1907 by a group of botany teachers; one of them, Eloise Butler, served as curator of what was first called the Natural Botanical Garden from the time of her retirement in 1911 until her death in 1933. A trail two-thirds of a mile long winds through four habitats: woodland, swampbog, upland, and prairie.

The newest addition to the park system is the Sculpture Garden, which opened last fall. A cooperative effort with the Walker Art Center, it features plantings in two areas. "Glen," by New York artist Meg Webster, is an earthwork formed by concentric rings that rise at one-foot intervals, increasing in diameter from seven feet at the bottom to twenty-five feet at the top. Covered with prairie grasses on the outside, the inside funnel is planted with perennials arranged to produce waves of color and combine interesting foliage textures.

The Sage and John Cowles Conservatory includes a pool of water lilies encircled by Washington fan palms (*Washingtonia robusta*); eight-foot steel and wire scrims covered with climbing vines such as jasmine (*Jasminum polyanthum*), sweet peas (*Lathyrus odoratus*), and cypress vine (*Ipomoea quamoclit*); and fourteen-foot hydroponic arches carpeted with creeping fig (*Ficus pumila*) and planted with seasonal displays.

Mary Maguire Lerman is coordinator of horticulture programs for the Minneapolis Park and Recreation Board.

A PLANTSWOMAN'S OASIS IN SUBURBIA

Continued from page 31

white foamflower (*Tiarella cordifolia*) flows around an arching patch of yellow merrybells (*Uvularia grandiflora*). Foamflower's more conservative cousin, *Tiarella* cordifolia var. collina (or *Tiarella wher*ryi), stays in neat clumps of more deeply incised leaves. The white, pink, and rose snowflakelike flowers of *Primula siebol*dii, and its smaller, more rotund relative *P. kisoana*, bloom by the path.

Fussy native and exotic plants thrive alongside their more common cohorts: the native green and maroon striped Jack-inthe-pulpit (Arisaema triphyllum) has popped up next to the elegant purple and white Japanese A. sikokianum, and beyond, the long-pointed spadix of A. dracontium arches over its solitary leaf. A series of trilliums has bloomed, starting with the earliest, the tiny white charmer Trillium nivale, then the mottled-leaf maroon and yellow toadshades (T. sessile and T. s. var. luteum). Now the genus culminates in the bloom of thick patches of the beautiful white wake-robin (Trillium grandiflorum) and its intriguing, if somewhat affected, double flower form, T. grandiflorum forma petalosum.

Bunchberry (Cornus canadensis), the enchanting dwarf dogwood so common in New England, sulks in most southeastern Pennsylvania gardens, preferring the cooler mountains and northern states, but Roxie has managed to cultivate a nice little colony. Later, in the fall, red clusters of fruit will perch atop its whorls of leaves. Also common elsewhere but much coveted in her area are the lovely magenta, fringed polygala, Polygala paucifolia; her evergreen white Oconee-bells (Shortia galacifolia); and her white trailing arbutus (Epigaea repens). Both the eastern and western shooting-stars (Dodecatheon meadia and D. pulchellum) make little rose, pink, and white galaxies of their own.

Less demanding natives mingle throughout: blue and white wild sweet William (*Phlox divaricata*) and creeping phlox (*P. stolonifera*), the cheerful long-blooming little golden stars of green-and-gold (*Chry-sogonum virginianum* var. *australe*) and the tiny *Hypoxis hirsuta*, which both twinkle on into the summer and fall. Pink and white bleeding-hearts (*Dicentra eximia*) dangle over their profuse grey-green foliage, also blooming on later into the season. Promiscuous pastel columbines of unknown parentage have seeded themselves, along with the white and rarer pink and



Chrysogonum virginianum var. australe is a lowgrowing American native with cheery yellow flowers.

double forms of the rue anemone (Anemonella thalictroides), which make a dainty haze on the woodland floor beneath the emerging bold foliage of three late-bloomers: hostas, pink-flowered hardy begonia (Begonia grandis), and Kirengeshoma palmata, the latter a somber beauty with creamy drooping flowers like big drops of wax.

To Roxie, both the common and uncommon have a place. While she can coax rare narcissi from far mountain ranges into bloom, the common ruffled 'Ice Follies' daffodil enjoys a prominent place at the edge of the wood, and that soft yellow, double primrose growing there has no lofty pedigree: Roxie bought it at the supermarket and, with tongue in cheek, named it after the store—*Primula* 'Acme Flore Pleno'.

As the blossoms fade, the subtle textures, shapes, and colors of the leaves will create a cool tranquility in this shaded garden, just as the hot and humid Philadelphia summer begins. Soon the golden grass *Hakonechloa macra* 'Aureola' will glow amid the greens. A deep purple form of the Japanese painted fern (*Athyrium goeringianum* 'Pictum') has begun to emerge by a picturesque tree stump. In a month there will be great swaths of the lacy blackpetioled maidenhair fern (*Adiantum pedatum* and its petite variety *A. p.* var. *aleuticum*).

Some plants, including the 200 or more conifers, will remain attractive into the fall

and winter. In autumn, when the tulip poplars, dogwoods, Japanese maples, and deciduous azaleas turn gold, amber, and red, huge patches of the shiny, round evergreen leaves of wandflower (*Galax urceolata*) turn coppery in the cold, as does the wintergreen (*Gaultheria procumbens*). Continuously green and glossy are the Christmas fern (*Polystichum acrostichoides*), European ginger (*Asarum europaeum*), and its silver-marked relative *Asarum shuttleworthii* 'Callaway'. Tiny round-leaved partridgeberry (*Mitchella repens*) will bear red berries, white in its rarer form.

Then, as the weeping Japanese red pine's (*Pinus densiflora* 'Pendula') fifteen-foot train is dusted with snow and the limber pine (*Pinus flexilis* 'Glauca') wears its first white cloak of the season, there is still plenty of beauty in the Gevjan garden. Armen is still photographing, and Roxie is germinating seeds and keeping precise records of all her treasures in and not yet in the garden, like the most doting of mothers with her baby books.

Perhaps next year we will come earlier and catch the electric blue *Corydalis cashmeriana* and the alpines in bloom. In the meantime, we will be less afraid to create a garden from the barest beginnings—just a few plants, a little bit of knowledge, and a lot of enthusiasm—as Roxie did.

Lauren Springer, horticulturist, writer, and lecturer, lives in Windsor, Colorado.

Sources

A Plantswoman's Oasis in Suburbia

- Avid Gardener, P.O. Box 200-AH, Hamburg, IL 62045, catalog \$2.
- Musser Forests, P.O. Box 340, Indiana, PA 15701, catalog free.
- The Primrose Path, R.D. 2, Box 110, Scottdale, PA 15683, catalog \$1.50.
- John Scheepers, Philipsburg Rd., R.D. 6, Middletown, NY 10940, catalog \$3.
- Siskiyou Rare Plant Nursery, 2825 Cummings Rd., Medford, OR 97501, catalog \$2.

Put Lavenders in Your Garden Palette

- Companion Plants, 7247 N. Coolville Ridge Rd., Athens, OH 45701, catalog free.
- J.L. Hudson, Seedsman, P.O. Box 1058, Redwood City, CA 94064, catalog \$1.
- The Sandy Mush Herb Nursery, Rt. 2, Surrett Cove Rd., Leicester, NC 28748, catalog \$3.95.

Rosemary Verey's Imaginary Kingdom

- Carroll Gardens, 444 East Main St., Westminster, MD 21157, catalog \$2.
- Greer Gardens, 1280 Goodpasture Island Rd., Eugene, OR 97401, catalog \$2.
- McClure & Zimmerman, P.O. Box 368, Friesland, WI 53935, catalog free.
- Thompson & Morgan, P.O. Box 1308, Jackson, NJ 08527, catalog free.

Shreveport's American **Rose Center Gardens**

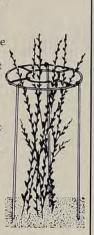
- Antique Rose Emporium, Rt. 5, Box 143, Brenham, TX 77833, catalog \$3.
- Heritage Rose Gardens, 16831 Mitchell Creek Dr., Ft. Bragg, CA 95437, catalog \$1.
- Historical Roses, 1657 West Jackson St., Painesville, OH 44077, send SASE for brochure.
- Jackson & Perkins Co., P.O. Box 1028, Medford, OR 97501, catalog free.
- Nor' East Miniature Roses, 58 Hammond St., Rowley, MA 01969, catalog free.

The Lighter Look in Peonies

- Andre Viette Farm & Nursery, Rt. 1, Box 16, Fishersville, VA 22939, catalog \$2.
- Busse Gardens, Rt. 2, Box 238, Cokato, MN 55321, catalog \$2.
- Caprice Farm Nursery, 15425 S.W. Pleasant Hill Rd., Sherwood, OR 97140, catalog \$1.
- Klehm Nursery, Rt. 5, Box 197, South Barrington, IL 60010, catalog \$2.
- The New Peony Farm, P.O. Box 6105, St. Paul, MN 55118, catalog free.

SUPPORT FROM SCOTLAND

For over 50 years, the Scottish War Blinded have made a galvanized wire, garden plant support that is used in home and public gardens all over Britain - even sold at the famous Wisley Garden Centre. Place this support over your plants early-on to allow them to grow up thru the five separated sections of the ring. The ring is supported by a set of 3 legs. Order the rings (4 sizes) and the leg sets (3 sizes) separately.



RINGS: SET OF 3 LEGS: 12" Ring \$2.40 18" High \$2.20 24" High \$2.85 15" Ring \$2.85 18" Ring.....\$3.30 36" High \$4.50 22" Ring \$3.85 Shipping \$3 per order.

Walt Nicke Co.

Dept A, Box 433, Topsfield MA 01983 Phone Orders: (508)887-3388 MC/VISA (9am to 4pm Eastern Time)

FREE **GARDEN TALK** FREE A CATALOG OF FINE PRODUCTS FOR INDOOR AND OUTDOOR GARDENERS Famous English Garden Tools, Cape Cod Weeders, Swiss Pruners, Maine's Magic Weeders, Snail/Slug Traps, Danish Tools, English Thatched Bird houses, and much much more



More value for less mone

INSULATED

SUN-PORCH

VEGETABLE FACTORY. INC. SUNBEAM STRUCTURES P.O. Box 2235, Dept. New York, NY 10163 P.O. Box 2235, Dept. AHO


GRAND ENGLISH STYLE PLANTER

Hand-crafted in wrought iron for your terrace, garden room, deck or as a graceful room divider. Designed for displaying azaleas, ivy, ferns or your flowering favorites.

Send \$1 for a color brochure of garden planters, tile tables and other wrought iron accessories.

23h x 48w x 11d

The Packet Boat Ltd. 250 North Goodman, Studio 11A Rochester, NY 14607 (716) 442-6020





AMERICAN HORTICULTURIST 45

Book Reviews

Wildflowers of Indiana


Original paintings by Maryrose Wampler; text by Fred Wampler. Indiana University Press, Bloomington and Indianapolis, 1988. 177 pages, illustrated. Publisber's price, bardcover, \$45. AHS member price, \$36.

One's initial reaction, upon leafing through this delightful treasure, is to express a fleeting regret that the pages are bound. Here are eighty full-page watercolors so exquisitely lovely that each is worthy of framing—a whole art gallery of wildflowers.

Brilliant talent is displayed herein, with fine craftsmanship that undergirds inspired creative achievement. Foundational in this is an interesting and unusual painting method, as explained by Fred Wampler, the writer in this husband-wife team: "Over the years Maryrose has developed her own watercolor technique specifically for the painting of plants and flowers. Realism is achieved by an excruciatingly slow process of applying several successive layers of transparent watercolor." The effect is enormously powerful.

This book is quite obviously a labor of love and self-expression. It is not a plant identification guide, nor was that the authors' intent. "We hope to share an increased awareness and appreciation for the peace and beauty of nature that we have experienced during the course of our work," Fred Wampler wrote, referring to the numerous field trips this undertaking required. The text is brief; one wishes for more of his easy-flowing style.

The plates provide a seasonal progression of bloom, beginning with the undaunted skunk cabbage and continuing through to the asters, goldenrod, and bittersweet. While much effort has been expended to insure technical accuracy in the scientific nomenclature of the more than 300 species shown, the book eschews the encyclopedic format of conventional wildflower books, and hobbyists will find it unhandy, even annoying, to use as a field guide. A plate may offer as many as four to eight flowers, along with natural elements characteristic of the locale in which they were found: logs, mushrooms, butterflies, leaf litter. A pictorial aid to identifying each flower, and perhaps including basal parts and other features not in the



paintings, would have increased the book's versatility.

Plainly the book has a regional flair, and it is bound to arouse the pride and admiration of residents throughout that area. Nearly all the more than 300 flower species were painted where they grew in the extensive Indiana park system. But the beauty of this book transcends regional lines: it has the power to awaken strong emotional responses from persons far removed from the Hoosier State, and feelings of pleasure not evoked by other state-titled wildflower books.

No attempt has been made by the authors to present a complete or exhaustive accounting of all native Indiana wildflowers. Rather, the paintings offer the flowers "anyone touring Indiana would see. This approach has worked surprisingly well for us."

The approach works equally well for the reader: compelling, incredibly appealing water colors.

- Frank Good

Shrubs

Roger Phillips and Martyn Rix. Random House, New York, 1989. 288 pages. Illustrated. Publisher's price, softcover, \$19.95. AHS member price, \$17.45.

A wonderful new addition to the Roger Phillips-Martyn Rix series, Shrubs is an exhaustive and expansive reference on this subgroup of garden and greenhouse ornamentals.

Beyond the fine photography and informational text, referencing hardiness, culture, and native climate, *Shrubs* takes the reader on an around-the-world botanical adventure—through the seasons of the year—of the best species and cultivars available for garden culture. It can only increase one's awe of and curiosity about shrubs and rekindle one's interest in these important plants that have been out of fashion in recent years.

The index guides the reader to both American and foreign sources. For those who use it to obtain some of these shrubs, the frustration will be waiting for their selections to reach specimen size. An additional strength of the book is its list of major gardens around the globe where collections of these choice plants can be seen and studied. Should you choose not to carry it abroad as a reference guide, it can still help you to plan your itinerary, and to research garden performance and varietal comparison information.

Shrubs will inspire the novice, challenge the expert, and reaffirm the reader's respect for the fascinating variety and complexity of the plant world.

- Frank Robinson

The Perennial Gardener

Frederick McGourty. Houghton-Mifflin Company, Boston, Massachusetts, 1989. 250 pages. Publisher's price, hardcover: \$24.95. AHS member price: \$19.95.

"Borders are all the more successful in our minds if there is something personal about them," says Frederick McGourty, and in authoring *The Perennial Gardener*, he has given us insight into the personal reasons that make his own perennial gardens so successful and enjoyable. His humor, knowledge, honesty, and sharing of experiences in the garden make this book a delightful voyage through the world of perennial gardening.

The book is divided into three major sections. The first eight chapters deal with perennial gardens at large; specifically, borders for all seasons, shapes, and sites. McGourty's approach is that there are perennial gardens appropriate to all locations and of all sizes imaginable, and he proves his point well. This idea is illustrated in seven easy-to-implement landscape plans found throughout the book. These include specific varieties with plant height, color of blossom, and months of bloom. His discussion of plant placement, garden dimensions, and balance and color will provide novices with good reasons to begin perennial gardens and experienced gardeners with reasons to redefine them.

The following eleven chapters are entirely devoted to the plants themselves. From long-flowering perennials to unusual varieties to the common staples of the perennial garden, McGourty's knowledge is

E

both specific and widespread. One chapter tells us there is a hosta for every location in the garden and many different uses for them. Other chapters give the ornamental grasses and alliums the praise and respect they deserve. McGourty's recollections are not selective: he includes his failures as well as his successes and the reasons for them. His favorite perennial combinations open our eyes to plant groupings not commonly used and why they work so well in the garden.

The final chapters cover the gardens and gardeners at large. How, when, and when not to move perennials; how to deal with plant snobs; and how to treat garden undesirables (including deer) round out this delightful book. It is always a pleasure to read a good, honest book on gardening. In The Perennial Gardener McGourty has gone beyond "good." These chapters, many of which have been printed earlier in American Horticulturist and other magazines, present humorous, easy-to-read hows and whys of perennial gardening that will inspire all of us to get outside into our own gardens; they list hundreds of plants and ideas to keep us there for a long time. -Miriam Levv

Frank Good has been writing a weekly garden column for the Wichita Eagle-Beacon for forty-three years. Chief among his garden interests are wildflowers and herbs. Frank Robinson is executive director of the American Horticultural Society. Miriam Levy is horticulture coordinator with AmeriFlora '92, the international floral and garden exhibition to be held in Columbus, Ohio, in 1992.

Book Order Form


Please send me the following books at the special AHS member prices.

Wildflowers of Indiana	□ VISA □ MasterCard Exp. Date
Maryrose Wampler\$36.00 INUNI 06350	
] Shrubs	Acct. #
Roger Phillips and Martyn Rix\$17.45 RANDO 06360	Signature
] The Perennial Gardener	
Frederick McGourty\$19.95 HOUGH 06380	Ship to:
	Street:
would like to order books.	
lease add \$2.50 <i>per book</i> for postage and andling. Virginia residents, also add 4½%	City:
ales tax. Please allow six weeks for delivery.	State: Zip:
Enclosed is my check for \$	MAIL TO: Robin Williams, AHS, 7931 East Boulevard Drive, Alexandria, VA 22308.



FROM START

From time-lapse photography based on experiments conducted by a major university.





1989 AARS WINNING MINIATURE ROSE



Debut[™] Miniature Rose

is an AARS award winning miniature rose of vibrant color, abundant bloom, lush foliage with both vigor & hardiness.

• A true winner! Showy as a container plant for patio, balcony or window planters. Ideal as a bedding plant & in border plantings.

• Another winner from Selection Meilland & Star®Roses. Available from nurseries, plant stores & garden shops.

